ADOPTED FY 2020-2021 OPERATING AND CAPITAL BUDGET


4 CORPUS CA

85

ADOPTED BY CITY COUNCIL ORDINANCE NO. 032203 ON SEPTEMBER 15, 2020

CITY OF CORPUS CHRISTI CITY MANAGER PETER ZANONI

Volume II



City of Corpus Christi, Texas

TABLE OF CONTENTS

Obligation to the Future




Table of Contents

Capital Improvement Program (CIP)

CIP Overview	361
CIP Planning Guide	367
Capital Budget Calendar	368
Annual Capital Budget Summary	369

Airport - CIP

Short-Range CIP	382
Project Pages	383
Long-Rage CIP	401

Parks & Recreation - CIP

Short-Range CIP	408
Project Pages	409
Long-Rage CIP	428

Public Facilities - CIP

Short-Range CIP	436
Project Pages	437
Long-Rage CIP	459

Public Health & Safety - CIP

Short-Range CIP	466
Project Pages	468
Long-Rage CIP	511

Streets - CIP

Short-Range CIP	518
Project Pages	520
Long-Rage CIP	577

Table of Contents


Short-Range CIP584Project Pages585Long-Rage CIP592Gas - CIPShort-Range CIPShort-Range CIP598Project Pages599Long-Rage CIP604Storm Water - CIPShort-Range CIPYuter - CIPShort-Range CIPShort-Range CIP610Project Pages611Long-Rage CIP620Water - CIPShort-Range CIPShort-Range CIP626Project Pages628Long-Rage CIP665Wastewater - CIPShort-Range CIPShort-Range CIP672Project Pages628Long-Rage CIP672Project Pages673Long-Rage CIP672Short-Range CIP695Additional InformationGlossaryGlossary699Capital Funding Sources704Acronyms706	Marina - CIP		
Gas - CIP Gas - CIP Short-Range CIP Short-Range CIP Storm Water - CIP Storm Water - CIP Short-Range CIP Sh		Short-Range CIP	584
Gas - CIP Gas - CIP Short-Range CIP Short-Range CIP Short-Range CIP Short-Range CIP Short-Range CIP Project Pages CIP Short-Range CIP		Project Pages	585
Short-Range CIP598Project Pages599Long-Rage CIP604Storm Water - CIPShort-Range CIPShort-Range CIP610Project Pages611Long-Rage CIP620Water - CIPShort-Range CIPShort-Range CIP626Project Pages628Long-Rage CIP665Wastewater - CIP665Mastewater - CIP672Short-Range CIP673Long-Rage CIP673Glossary699Capital Funding Sources704		Long-Rage CIP	592
Project Pages599Long-Rage CIP604Storm Water - CIP5hort-Range CIPShort-Range CIP610Project Pages611Long-Rage CIP620Water - CIP5hort-Range CIPShort-Range CIP626Project Pages628Long-Rage CIP665Wastewater - CIP665Mastewater - CIP672Project Pages673Long-Rage CIP695Additional InformationGlossaryGlossary699Capital Funding Sources704	Gas - CIP		
Long-Rage CIP604Storm Water - CIPShort-Range CIP610Project Pages611620Water - CIPShort-Range CIP626Project Pages628628Long-Rage CIP665Wastewater - CIP665Wastewater - CIP672Project Pages673Long-Rage CIP695Additional InformationGlossary699Capital Funding Sources704		Short-Range CIP	598
Storm Water - CIPShort-Range CIP610Project Pages611Long-Rage CIP620Water - CIPShort-Range CIP626Project Pages628Long-Rage CIP665Wastewater - CIP655Wastewater - CIPShort-Range CIP672Project Pages673673Long-Rage CIP695695Additional InformationGlossary699Capital Funding Sources704		Project Pages	599
Short-Range CIP610Project Pages611Long-Rage CIP620Water - CIPShort-Range CIPShort-Range CIP626Project Pages628Long-Rage CIP665Wastewater - CIPShort-Range CIPShort-Range CIP672Project Pages673Long-Rage CIP695Additional InformationGlossaryGlossary699Capital Funding Sources704		Long-Rage CIP	604
Project Pages611Long-Rage CIP620Water - CIP5hort-Range CIPShort-Range CIP626Project Pages628Long-Rage CIP665Wastewater - CIP672Project Pages673Long-Rage CIP695Additional Information699Glossary699Capital Funding Sources704	Storm Water - CIP		
Long-Rage CIP620Water - CIPShort-Range CIP626Project Pages628Long-Rage CIP665Wastewater - CIPShort-Range CIP672Project Pages673673Long-Rage CIP695Additional InformationGlossary699Glossary699704		Short-Range CIP	610
Water - CIPShort-Range CIP626Project Pages628Long-Rage CIP665Wastewater - CIPShort-Range CIP672Short-Range CIP672Project Pages673Long-Rage CIP695Additional InformationGlossary699Glossary699Capital Funding Sources704		Project Pages	611
Short-Range CIP626Project Pages628Long-Rage CIP665Wastewater - CIP5Short-Range CIP672Project Pages673Long-Rage CIP695Additional Information699Glossary699Capital Funding Sources704		Long-Rage CIP	620
Project Pages628Long-Rage CIP665Wastewater - CIP5hort-Range CIPShort-Range CIP672Project Pages673Long-Rage CIP695Additional Information699Glossary699Capital Funding Sources704	Water - CIP		
Long-Rage CIP665Wastewater - CIPShort-Range CIP672Short-Range CIP673Long-Rage CIP695Additional InformationGlossary699Capital Funding Sources704		Short-Range CIP	626
Wastewater - CIPShort-Range CIP672Short-Range CIP673Project Pages673Long-Rage CIP695Additional Information695Glossary699Capital Funding Sources704		Project Pages	628
Short-Range CIP672Project Pages673Long-Rage CIP695Additional Information695Glossary699Capital Funding Sources704		Long-Rage CIP	665
Additional InformationGlossary699Capital Funding Sources704	Wastewater - CIP		
Additional InformationEng-Rage CIP695GlossaryG99Capital Funding Sources704		Short-Range CIP	672
Additional Information Glossary 699 Capital Funding Sources 704		Project Pages	673
Glossary699Capital Funding Sources704		Long-Rage CIP	695
Glossary699Capital Funding Sources704	Additional Information		
		Glossary	699
Acronyms 706		Capital Funding Sources	704
		Acronyms	706


City of Corpus Christi, Texas

CAPITAL IMPROVEMENT PROGRAM



Obligation to the Future






Established by ordinance in 1937, the Planning Commission reviews and makes recommendations to the City Council on the City's annual capital budget and any capital improvement bond program. The Planning Commission consists of nine registered voters of the city. The members are appointed by the City Council for staggered terms of three years. The commission elects a chairperson from its membership each year at the first meeting in August and shall not meet less than once a month for each month. Any vacancy in an unexpired term shall be filled by the City Council for the remainder of the term. Current members include (with term expiration date):

Jeremy Baugh (exp. 7.31.22) Chair

- Brian S. Mandel (exp. 7.31.23)
- Cynthia S. Garza (exp. 7.31.23)
- Sheldon Schroeder (exp. 7.31.21)
- Michael M. Miller (exp. 7.31.21)

- Daniel M. Dibble (exp. 7.31.22) Vice-Chair
- Michael C. York (exp. 7.31.22)
- Javier O. Gonzalez (exp. 7.31.23)
- Kamran Zarghouni (exp. 7.31.21)

2020 Corpus Christi Planning Commission





City of Corpus Christi, Texas

Office of Management & Budget

CAPITAL IMPROVEMENT PROGRAM

The Capital Improvement Program (CIP) is a statement of the City's policy regarding short and long-range physical development. In the City of Corpus Christi, this program covers a tenyear period and sets the policy framework within which capital improvements will be taken. The Capital Improvement Program is one of the processes utilized in achieving desired urban growth and development. By providing a planned schedule of public improvements, such a program outlines present and future public needs and intentions, and thus has a positive influence on private investment decisions. In this manner, the coordination of orderly and efficient programs of private and public investment can be developed for the maximum overall public benefit. The Capital Improvement Program and Capital Budget provide the principal tools for coordinating the physical and financial planning required to successfully implement the comprehensive planning process. The Capital Improvement Program should not be considered solely as a final and fixed plan. In addition to provisions for amending the Capital Budget during the fiscal year, the Capital Improvement Program is reviewed and revised each year. The first-year projects are evaluated to reflect changes in priority, current project work progress, and updated cost estimates. During the City's annual budget process, City departments involved in the Capital Program provide the Office of Management and Budget (OMB) with new project requests, updated project schedules, and cost information for ongoing and planned projects. OMB, in coordination with the City's Executive Leadership Team, Finance Department and Engineering Services, reviews the project proposals and the City's Debt Management Plan to ensure that recommended projects meet long-term infrastructure needs, service delivery plans, funding availability, and debt capacities. This operation is repeated every year.

FISCAL CONSIDERATIONS

With each capital project, there are likely to be some operating cost implications. Operating costimplications will be cross-walked annually to the operating budget, as required. Only after considering both the one-time capital costs as well as the recurring operating costs will a project be considered within the CIP.

The revenues necessary to fund debt service requirements and current financing should also be considered in relation to the physical needs of the City of Corpus Christi. It is necessary to be mindful of the benefits, which the City's favorable tax rate affords in promoting our economic growth and maintaining a sound business environment.

Sound financial planning and management will be required to accomplish our fiscal objectives while maintaining a viable capital program. To maximize the use of local dollars and expand

the capital program, consideration of all existing non-local sources of funding is encouraged so full utilization is made of intergovernmental revenues. Use of intergovernmental revenues in the areas of environmental control, recreation, public safety, and human resources programs should continue to be maximized. This encouragement should not be construed as granting blanket approval for grant-supported capital programs outside or in advance of our comprehensive budget reviews. Rather, it should be considered for planning purposes only. In the final analysis, each department's request is reviewed in the context of established priorities set by the City Council, the Executive Leadership Team, the City's fiscal capacity, other departments' requests, and community needs.

FY 2020-2021 PROPOSED CAPITAL BUDGET OVERVIEW

The City of Corpus Christi FY 2020–2021 Proposed Capital Budget totaling \$259.9 million includes new streets and sidewalks, street improvements, drainage enhancement projects, water and wastewater treatment projects, park and library facility rehabilitation projects, seawater desalination, park development, public health and safety enhancements, airport system improvements, flood control projects, and municipal facility construction and refurbishment projects.

The CIP document includes:

- A fully-funded Capital Budget work plan for Year One, based on available financial capacity and greatest prioritized needs;
- A short-range forecast to facilitate needs-based planning for Years Two and Three, and
- A long-range forecast containg items considered important, but not yet funded, for sustainability of existing infrastructure, accommodation of growth, and enhanced community enrichments for the next four to ten years.

Listed below are highlights from each area:

Airport Program

The Proposed FY 2020-2021 Airport Capital Budget reflects a continued focus on the ongoing phasing of the East General Aviation Apron Rehabilitation and Air Carrier Ramp Reconstruction Projects. These two projects continue the directed commitment in the last five years to airside pavement improvements including extensive work on both runways and associated taxiways. Year 1 of the Capital Program also reflects the initial phase of work on airport terminal building rehabilitation program based on recommendations from the Terminal Building Assessment report.

Parks and Recreation Program

The Parks and Recreation Program is committed to providing social, recreational and cultural events in accessible and safe environments for the community as well as visitors to Corpus Christi. A Master Plan, developed in 2012 with input from Corpus Christi residents, guides the development of current and future park and recreation capital improvements.

Packery Channel has multiple projects over the next three years. Hurricane Harvey tidal influences resulted in significant damage to Packery Channel and undermining of structures along the channel. Another project will provide for dredging of the channel and beach renourishment.

Public Facilities Program

The focus of the Public Facilities Program is highlighted by various improvements to the City's American Bank Center. Through Bond 2018's funding, we have begun work on both the libraries and museums in our city. These restorations and renovations will highlight our museums for visitors and citizens. While the crucial repairs to our libraries will repair and enhance many of our community libraries. We have budgeted funds to begin some of the crucial repairs to other City's facilities. We will be reviewing and identifing repairs and renovations required and prioritizing these projects accordingly.

Public Health & Safety Program

The Public Health & Safety program has many projects this year. The Fire Department will see many of the stations reciving an overhaul. Repairs and enhancements will include roofs, upgrades to electrical and mechanical items, and new emergency generators. The Police Headquarters will be updated with a new elevator and required roof repairs.

The Public Health & Safety program also includes several projects to support landfill expansion and projects designed to prevent dangerous conditions and permit violations. Projects to protect the integrity of the downtown flood protection system have also been included in both the short and long-range program.

Streets Program

Street quality has an impact on every resident, business and visitor to our City. It affects property values, accessibility to businesses, schools, and residential areas and impacts the quality of life of our citizens. The FY 2020–2021 Street Capital Budget contains projects that maintain or improve roadway infrastructure, ensure adequate street lighting, comply with the Americans with Disability Act (ADA) requirements, and promotes safe and efficient traffic flow. The Street Improvement Plan (SIP) is a strategy addressing maintenance and repair of the City's entire street system. Residential Street improvements are the final element of the SIP for program development, funding, and execution.

Gas Program

This year's Gas Department Capital Budget represents a commitment to the City's natural gas system to address increased growth in the area, expand market development and infrastructure needs. Previous pipeline expansion projects and pipeline acquisitions have come together to improve service, reliability, cut costs and allow for adequate planning for the future of our distribution system. FY 2020-2021 planned improvements include various pipeline expansion and replacement projects as well as funding to support Bond 2018 and Prior General Obligation Bonds street projects.

Storm Water Program

This year's Storm Water Capital Budget represents a significant investment in the City's storm water system to address increased development and critical storm water infrastructure throughout the City. Over the next several years, the integrity of the City's Storm Water facilities will be improved through projects planned to provide additional capacity and infrastructure lifecycle management. In a proactive, rather than reactive approach, an evaluation will be performed on all major and minor systems, outfall structures, and bridges, which will result in a replacement schedule and in the long run reduce overall maintenance challenges, reduce flooding, and improve public safety. Additionally, FY 2020-2021 Storm Water Capital Budget includes projects to address drainage within the La Volla Creek and Oso Creek areas and support of Bond 2018 and Prior General Obligation Bonds street projects.

Water Program

The City's FY 2020–2021 Water Capital Budget represents a significant investment of resources to enable delivery of a reliable source of potable water to customers, while balancing long-term needs of the City and regional area. This year's program addresses essential improvements to the water treatment plant's chemical feed processes, infrastructure, storage, high service buildings, and treatment and distribution systems. The City's goal of exceeding Texas Commission on Environmental Quality (TCEQ) requirements is a priority for the Water CIP program and will be achieved through both short and long-range projects. Additionally, FY 2020-2021 Water Capital Budget includes support for Bond 2018 and Prior General Obligation Bonds street projects.

Water Supply Program

Water Supply projects are designed to maintain the City's existing water supply facilities and to provide additional delivery facilities and supply sources. The Mary Rhodes Pipeline system improvement projects are included and are expected to conclude in this fiscal year. The recent drought-of-record conditions experienced in Texas prompted a collaborative effort in Corpus Christi to evaluate the feasibility of developing a non-curtailable seawater desalination supply. The current Capital Improvement Program budget includes continued development on the Seawater Desalination project.

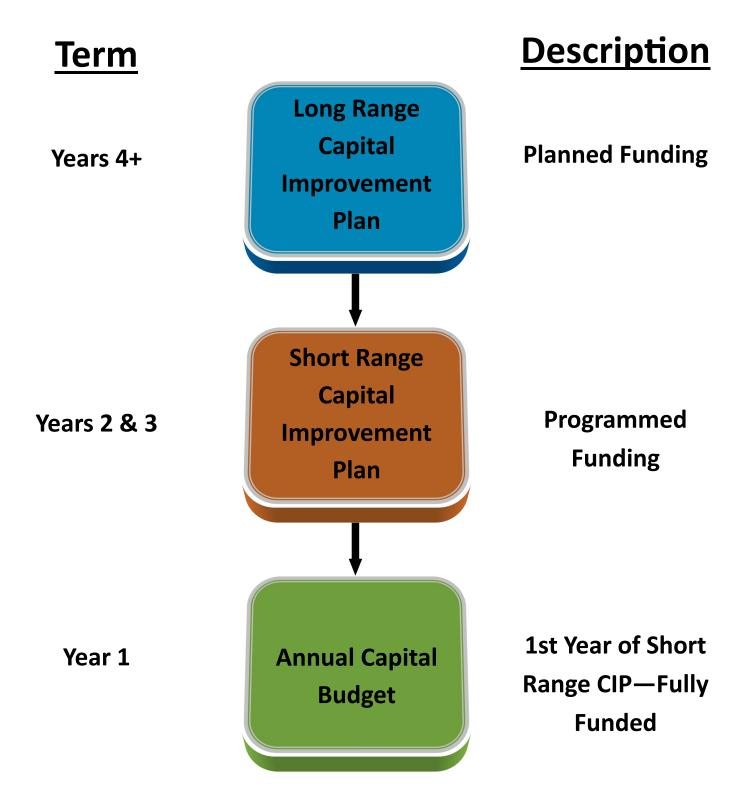
Wastewater Program

This year's Wastewater Capital Budget represents a significant investment in the City's aging wastewater system. Over the next several years, the integrity of the City's Wastewater facilities will be secured through projects planned to provide additional capacity, emergency power, regulatory compliance and replacement of aging infrastructure. In a proactive approach, an evaluation of the wastewater lines in the existing collection systems has resulted in a replacement schedule of lines in the poorest condition and those creating the most severe maintenance issues. This program will replace lines on a yearly basis to the extent that funding allows increasing the effectiveness and efficiency of the wastewater collection system. Additionally, FY 2020-2021 Wastewater Capital Budget includes support for Bond 2018 and Prior General Obligation Bonds street projects.


In conclusion, this document recognizes that maintenance and provision of public facilities and infrastructure is critical to enhancing our citizen's quality of life and encouraging economic growth. This document reflects a concerted effort to achieve a balance between available resources and necessary improvements. This was achived through a collaborative effort of all the city departments, this is a positive statement of team work in our organization.



CIP Planning Guide Major Sections



	FY 2021 Capital Budget Calendar
DATE	BUDGET MILESTONE
October Tuesday, October 22, 2019	Call for Capital Budget Projects
February Friday, February 21, 2020	CIP projects submitted to the CIP Office
March Friday, March 06, 2020 Friday, March 20, 2020	Ranking Committee Meetings
April Monday, April 13, 2020	Work begins on compiling project pages for CIP Book Sections
July Wednesday, July 01, 2020	Draft CIP Proposed Budget book delivered to Planning Commission
Wednesday, July 08, 2020	Detail presentation of CIP Budget to Planning Commission
Wednesday, July 22, 2020	Planning Commission Proposed CIP Budget Public Hearing and Recommendation to City Council
August	
Thursday, August 06, 2020	City Council Workshop begin
Monday, August 10, 2020	Community Input Sessions begin
Thursday, August 27, 2020	Community Input Sessions and City Council Workshops -Completed
September Tuesday, September 08, 2020	1st Reading of Proposed Operating and Capital Budget
Tuesday, September 15, 2020	2nd Reading and Adoption of Proposed Operating and Capital Budget

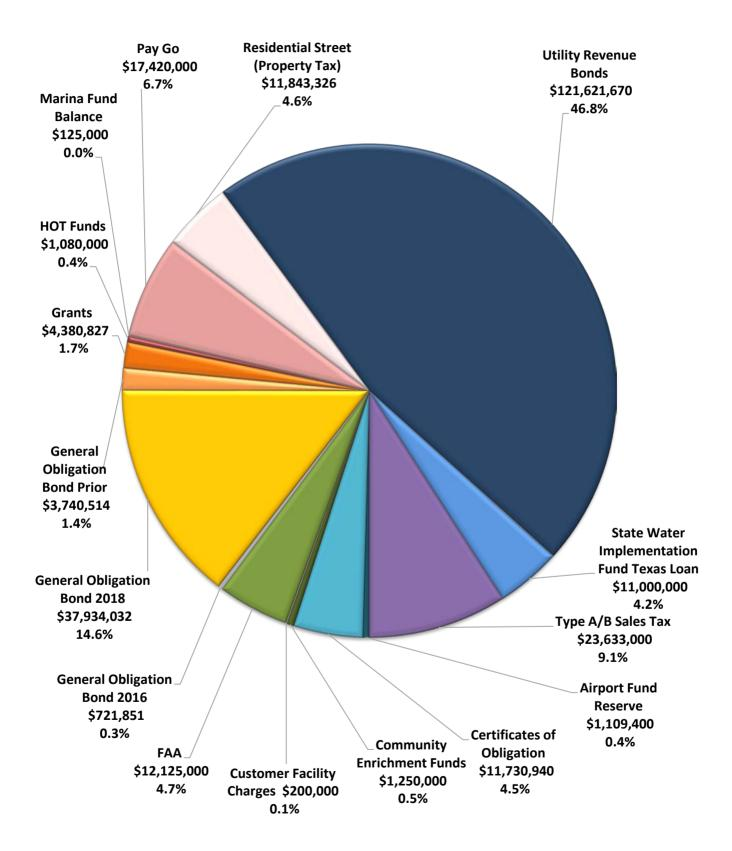


CITY OF CORPUS CHRISTI ANNUAL CAPITAL BUDGET

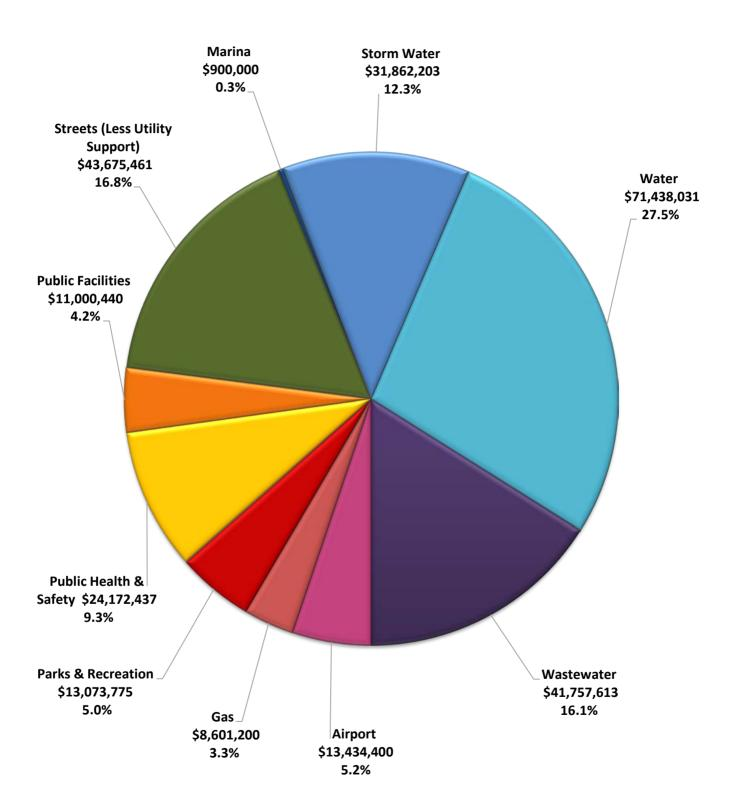
The Capital Budget is adopted annually as part of a multi-year capital improvement program that serves as a financial and planning tool, matching needs with available resources. The annual Capital Budget is an integral part of developing the capital improvement program, it offers the opportunity to reevaluate priorities and restructure the program as conditions change. The first year of the Capital Improvement Program is adopted as the annual Capital Budget. The Capital Budget must be reviewed and recommended to City Council by the Planning Commission and then approved and adopted by City Council. The Capital Budget may be amended by the City Council to address critical needs which may emerge during the year.

The following section contains the FY2020-2021 Proposed Capital Budget revenue summary broken down by major funding sources and the expenditure summary divided by department and subdivided by project type.

FY2021 Funding Sources by Type: \$259,915,560



FY 2021 CAPITAL BUDGET SUMMARY					
Funding Sources by Type		Amount	% of Total		
Airport Fund Reserve	\$	1,109,400	0.4%		
Certificates of Obligation	\$	11,730,940	4.5%		
Community Enrichment Funds	\$	1,250,000	0.5%		
Customer Facility Charges	\$	200,000	0.1%		
FAA	\$	12,125,000	4.7%		
General Obligation Bond 2016	\$	721,851	0.3%		
General Obligation Bond 2018	\$	37,934,032	14.6%		
General Obligation Bond Prior	\$	3,740,514	1.4%		
Grants	\$	4,380,827	1.7%		
HOT Funds	\$	1,080,000	0.4%		
Marina Fund Balance	\$	125,000	0.0%		
Pay Go	\$	17,420,000	6.7%		
Residential Street (Property Tax)	\$	11,843,326	4.6%		
Utility Revenue Bonds	\$	121,621,670	46.8%		
State Water Implementation Fund Texas Loan	\$	11,000,000	4.2%		
Type A/B Sales Tax	\$	23,633,000	9.1%		
Total FY 2021 Capital Sources	\$	259,915,560	100.0%		



FY 2021 CAPITAL BUD	GET	SUMMARY	
Funding Uses by Program		Amount	% of Total
Airport	\$	13,434,400	5.2%
Parks & Recreation	\$	13,073,775	5.0%
Public Facilities	\$	11,000,440	4.2%
Public Health & Safety	\$	24,172,437	9.3%
Streets (Less Utility Support)	\$	43,675,461	16.8%
Marina	\$	900,000	0.3%
Gas	\$	8,601,200	3.3%
Storm Water	\$	31,862,203	12.3%
Water	\$	71,438,031	27.5%
Wastewater	\$	41,757,613	16.1%
Total FY 2021 Capital Uses	\$	259,915,560	100%

FY 2021 CAPITAL BUDGET

PROJECT TYPE		FUNDING SOURCES			
Airport					
Car Rental/Transportation Improvements Building Improvements Apron Improvements	\$ 200,000 5,940,000 7,294,400	Airport Fund Reserve FAA Customer Facility Charges		\$	1,109,400 12,125,000 200,000
	\$ 13,434,400		Total Funding:	\$	13,434,400
Parks & Recreation					
New Harbor Bridge Support Parks, Pools, Tennis and Sport Centers Piers Park Facilities Recreation Centers	\$ 3,240,514 1,066,950 8,096,616 211,700 457,995	Prior Bond G.O. Bond 2018 Type A/B Sales Tax Grant Community Enrichment Funds		\$	3,740,514 2,739,811 5,200,000 143,450 1,250,000
	\$ 13,073,775		Total Funding:	\$	13,073,775
Public Facilities					
Libraries Museums American Bank Center Health Building Facilities Improvements	\$ 568,000 2,162,440 5,030,000 500,000 2,740,000	G.O. Bond 2018 HOT Funds Type A/B Sales Tax Certificates of Obligation		\$	1,888,000 1,080,000 3,950,000 4,082,440
	\$ 11,000,440		Total Funding:	\$	11,000,440
Public Health & Safety					
Solid Waste Seawall Police Fire	\$ 6,448,500 13,708,000 1,200,000 2,815,937	Certificates of Obligation Type A/B Sales Tax G.O. Bond 2018		\$	7,648,500 13,708,000 2,815,937
	\$ 24,172,437		Total Funding:	\$	24,172,437
Streets (Less Utility Support)					
Arterials & Collector Streets Residential Streets ADA & Mobility Improvements Downtown Improvements Traffic Signal & Street Lighting TxDOT Participation Projects	\$ 26,268,069 13,102,897 2,126,644 750,000 706,000 721,851	Grants G.O. Bond 2016 G.O. Bond 2018 Residential Street (Property Tax)		\$	620,000 721,851 30,490,284 11,843,326
	\$ 43,675,461		Total Funding:	\$	43,675,461
Marina					
Marina Facilities Improvements	\$ 900,000	Marina Fund Balance Type A/B Sales Tax		\$	125,000 775,000
	\$ 900,000		Total Funding:	\$	900,000

FY 2021 CAPITAL BUDGET


PROJECT TYPE		FUNDING SOURCES		
Gas				
Gas Lines & Mains Cathodic Protection Gas Building Upgrades Gas Utility Support - Street projects	\$ 7,305,000 200,000 582,300 513,900	Utility Revenue Bonds	\$	8,601,200
	\$ 8,601,200	Total Funding:	\$	8,601,200
Storm Water				
Infrastructure, Pipes & Outfall Creek & Bay Water Bridges, Ditches, Curb & Gutters Storm Water Utility Support - Street projects	\$ 7,800,000 7,617,377 1,800,000 14,644,826	Utility Revenue Bonds Grant	\$	28,244,826 3,617,377
	\$ 31,862,203	Total Funding:	\$	31,862,203
Water				
Water Sources Water Supply Lines Water Treatment Water Distribution Lines Water Facilities and Other Water Utility Support - Streets projects	\$ 14,350,000 3,050,000 17,490,000 28,590,000 2,450,000 5,508,031	Pay as you Go State Water Implementation Fund Texas Loan Utility Revenue Bond	\$	5,420,000 11,000,000 55,018,031
	\$ 71,438,031	Total Funding:	\$	71,438,031
Wastewater				
Wastewater Treatment Plants Wastewater Lift Stations Wastewater System Maintenance & Other Wastewater Utility Support - Streets projects	\$ 20,950,000 5,000,000 11,000,000 4,807,613	Pay as you Go Utility Revenue Bonds	\$	12,000,000 29,757,613
	\$ 41,757,613	Total Funding:	\$	41,757,613
TOTAL PROJECT COST:	\$ 259,915,560	TOTAL FUNDING:	\$	259,915,560




City of Corpus Christi, Texas

AIRPORT CIP

Obligation to the Future





CITY OF CORPUS CHRISTI AIRPORT PROGRAM

Capital improvements for Corpus Christi International Airport (CCIA) are primarily developed in accordance with the Airport Master Plan and the Federal Aviation Administration (FAA) grant funding process. The Master Plan establishes a program for improvement of existing facilities and the development of additional facilities over a twenty (20) year period.

The Proposed FY 2020-2021 Airport Capital Improvement Program reflects a continued focus on the on-going phasing of the East General Aviation Apron Rehabilitation and Air Carrier Ramp Reconstruction Projects. These two projects continue the directed commitment to airside-safety pavement improvements and rehabilitation of select terminal areas. Year 1 of the Capital Program also reflects the initial phase of work on airport terminal building rehabilitation program based on recommendations from the Terminal Building Assessment report. Other planned projects will focus on the parking areas for Transportation Network Company (TNC) staging and the Quick Turn Around (QTA) Facility which consolidates all on-airport rental car maintenance and servicing. The QTA has been in operations since 2011 and the improvements will rehabilitate the car wash and associated equipment.

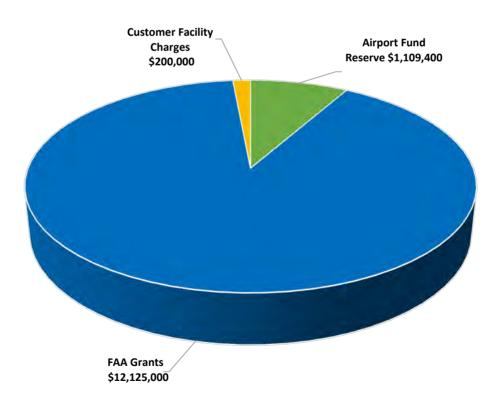
Years 2 and 3 of the Airport Short-Range Capital Improvement Plan includes projects that continue improvements to the airport pavement infrastructure. The East General Aviation Apron rehabilitation will continue as well as the reconstruction of the current air carrier ramp. Also included are plans for parking lot improvements, and replacement of an additional Aircraft Rescue Fire Fighting (ARFF) vehicle. Airport staff continues negotiations for several business development options including the construction and operation of general aviation facilities and other revenue generating ventures such as a convenience store and hotel development. Those potential projects will be reflected in future Capital Budgets as agreements are executed.

Long-range improvements reflect infrastructure maintenance and rehabilitation as required by existing conditions. Several revenue-generating projects are planned to make the airport a superior facility for traveler convenience and comfort. Timelines for many of these capital improvement projects are subject to Federal Aviation Administration entitlement grant levels and discretionary funding.

AIRPORT

	YEAR OF	NE	YEAR TWO	YEAR THREE
	Y 2020 -2	021	FY 2021 -2022	FY 2022- 2023
TOTAL PROGRAMMED EXPENDITURES	13,434,	400	5 14,244,400	\$ 13,463,150
FUNDING				
Certificates of Obligation		e T	\$ 1,200,000	
Airport Fund Reserve	1,109,	400	5 1,946,900	\$ 2,419,400
FAA Grant	12,125,	000	\$ 10,572,500	\$ 10,543,750
Customer Facility Charges	200,	000	525,000	\$ 500,000
TOTAL PROGRAMMED FUNDS:	13,434,	400	5 14,244,400	\$ 13,463,150

Airport FY 2021 CIP: \$13,434,400

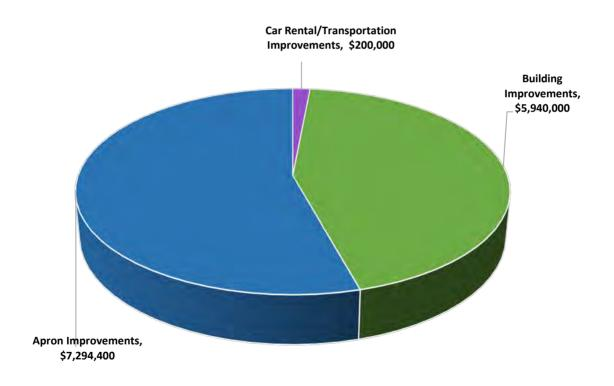


AIRPORT

FY 2021 CIP EXPENDITURES BY PROJECT TYPE

Car Rental/Transportation Improvements	\$ 200,000
Building Improvements	\$ 5,940,000
Apron Improvements	\$ 7,294,400
TOTAL PROGRAMMED FUNDS:	\$ 13,434,400

Airport FY 2021 CIP: \$13,434,400



AIRPORT FISCAL YEAR 2021 CIP PROGRAM SHORT-RANGE

	AIRPORT SHORT-RANGE CIP	As of April 2020	Funding Programed for FY 20-21	Funding Programed for FY 21-22	Funding Programed for FY 22-23	Short-Range FY21-23
Project #	Project Name	Encumbrances & Remaining Budget	Year 1	Year 2	Year 3	TOTALS
22008	Acquire 1500 Gallon (HRET) ARFF Vehicle			1,100,000		1,100,000
21011	Aircraft Rescue Fire Fighting Station Apron Improvements		250,000	2,250,000		2,500,000
22004	Airfield Pavement Assessment			200,000		200,000
21006	Airport Gateway Assessment		100,000			100,000
22007	Airport Land Acquisition			500,000		500,000
22005	Airport Layout Plan			400,000		400,000
22006	Airport Master Plan			625,000		625,000
22003	Car Rental Ready Return Parking Lot			75,000	500,000	575,000
21008	Hangar Assessment and Rehab		50,000			50,000
22002	Parking Lot Improvements			400,000	1,775,000	2,175,000
22001	Public Cell Phone Lot			850,000		850,000
21004	Quick Turn Around Improvements		200,000	450,000		650,000
E15223	Reconstruction Air Carrier Ramp (Terminal Apron)	4,444,400	4,444,400	4,444,400	4,444,400	13,333,200
E12156	Rehabilitate East General Aviation (GA) Apron	2,600,000	2,600,000	2,600,000	2,600,000	7,800,000
21005	Rehabilitate Passenger Boarding Bridges	350,000	5,000,000			5,000,000
F1302	Terminal Building Assessment/Rehabilitation	220,000	725,000		4,143,750	4,868,750
18056A	Terminal Service Animal Relief Area (SARA)	35,000	65,000			65,000
21010	Transportation Network Center Staging Area			350,000		350,000
	AIRPORT SHORT-RANGE CIP TOTAL:	7,649,400	13,434,400	14,244,400	13,463,150	41,141,950

AIRPORT AVAILABLE FUNDING	As of April 2020	Funding Programed for FY 20-21	Funding Programed for FY 21-22	Funding Programed for FY 22-23	Short-Range FY21-23
Revenue Source	Encumbrances & Remaining Budget	Year 1	Year 2	Year 3	TOTALS
Airport Fund Reserves	899,400	1,109,400	1,946,900	2,419,400	5,475,700
Certificates of Obligation			1,200,000		1,200,000
Customer Facility Charge		200,000	525,000	500,000	1,225,000
Grants FAA	6,750,000	12,125,000	10,572,500	10,543,750	33,241,250
AIRPORT FUNDING TOTAL:	7,649,400	13,434,400	14,244,400	13,463,150	41,141,950

City of Corpus Christi, Texas

Project # 22008

Project Name 1500 Gallon HRET ARFF Vehicle

TypeEquipmentUseful Life25 yearsCategoryCapital Equipment/System

Department Airport Contact Director of Aviation Priority 1 Critical-Health & Safety

Status Active



Description

A new Aircraft Rescue Firefighting (ARFF) Vehicle will replace the current ARFF Model T1500 Vehicle purchased in 1989 that is over 28 years old. The water tank capacity in the new ARFF Vehicle is 1,585 gallons, foam tank capacity is 205 gallons and dry chemical system is 700 lbs. Currently, the Aviation Department has the vehicle offline due to the vehicle being mechanically unsound. It is our objective to acquire 1500-gallon ARFF vehicle with a high reach extendable turret. This vehicle will provide Aircraft Rescue and Firefighting at Corpus Christi International Airport (CCIA) the capability of meeting the required Federal Aviation Regulation (FAR) Part 139.319 operational requirements that include the establishment of rescue paths for escaping passengers and crew, and increasing the survivability of interior conditions utilizing the High Reach Extendable Turret (HRET). The replacement of this vehicle is essential in order for CCIA to maintain its current index for Aircraft Rescue and Firefighting Response capability.

Justification

CCIA will advertise and acquire a 1500 gallon Aircraft Rescue and Firefighting Vehicle with High Reach Extendable Turret (HRET) utilizing the FAA Advisory Circular 150/5220-10E Specification. This replacement vehicle is necessary for Corpus Christi International Airport (CCIA) to maintain its current Index for Aircraft Rescue and Firefighting response capability. With completion of our Runway projects in May of 2016, CCIA will resume full operation and ready to handle 100,000 aircraft takeoffs and landings as before. In addition, CCIA is the diversion airport for our major airlines, United Airlines, Southwest Airlines and American Airlines. These diversions typically include wide-body aircraft.

Expenditures		2019	2020	2021	2022	2023	Total
Capital Equipment					1,100,000		1,100,000
	Total				1,100,000		1,100,000
Funding Sources		2019	2020	2021	2022	2023	Total
Airport Fund Reserves					100,000		100,000
Grants- FAA					1,000,000		1,000,000
	Total				1,100,000		1,100,000

Budget Impact/Other

There is no projected operational impact.

City of Corpus Christi, Texas

Project # 21011

Type Reconditioning-Ass eful Life 10 years	et Longevity	-	tment Airport ontact Director	of Aviation	-	conter"	
Category Site Improvements		P	riority 1 Critica	l-Health & Safety			
			Status Pending			0-0	(athor
otion							
cation				4:	nds are availab		
ject will be concurent with t	the last phase	of the Eas	t General Avia	uton project it tu	nus are availab	IC.	
ject will be concurent with t Expenditures	-	of the Eas 019	2020	2021	2022	2023	Total
Expenditures Construction/Rehab	-				2022 2,200,000		2,200,000
Expenditures Construction/Rehab Inspection	-			2021	2022		2,200,000 24,250
Expenditures Construction/Rehab Inspection Design	-				2022 2,200,000 24,250		2,200,000 24,250 250,000
Expenditures Construction/Rehab Inspection Design Contingency	-			2021	2022 2,200,000 24,250 20,000		2,200,000 24,250 250,000 20,000
Expenditures Construction/Rehab Inspection Design Contingency Engineering Svc	-			2021	2022 2,200,000 24,250		2,200,000 24,250 250,000
Expenditures Construction/Rehab Inspection Design Contingency	-			2021	2022 2,200,000 24,250 20,000 4,500		2,200,000 24,250 250,000 20,000 4,500
Expenditures Construction/Rehab Inspection Design Contingency Engineering Svc Admin Reimbursement	2 Total	019	2020	2021 250,000 250,000	2022 2,200,000 24,250 20,000 4,500 1,250 2,250,000	2023	2,200,000 24,250 250,000 20,000 4,500 1,250 2,500,000
Expenditures Construction/Rehab Inspection Design Contingency Engineering Svc Admin Reimbursement Funding Sources	2 Total			2021 250,000 250,000 2021	2022 2,200,000 24,250 20,000 4,500 1,250		2,200,000 24,250 250,000 20,000 4,500 1,250 2,500,000
Expenditures Construction/Rehab Inspection Design Contingency Engineering Svc Admin Reimbursement Funding Sources Airport Fund Reserves	2 Total	019	2020	2021 250,000 250,000	2022 2,200,000 24,250 20,000 4,500 1,250 2,250,000 2022	2023	2,200,000 24,250 250,000 20,000 4,500 1,250 2,500,000 Total 250,000
Expenditures Construction/Rehab Inspection Design Contingency Engineering Svc Admin Reimbursement Funding Sources	2 Total	019	2020	2021 250,000 250,000 2021	2022 2,200,000 24,250 20,000 4,500 1,250 2,250,000	2023	2,200,000 24,250 250,000 20,000 4,500 1,250 2,500,000

Budget Impact/Other

There is no projected operational impact with this project due to existing area improvements only. The space footprint is not increasing in size.

Г

City of Corpus Christi, Texas

	_			4	X#/	a (🖞
Type Improvement/Addit		rtment Airport	.	De	-	
Useful Life 25 years Category Site Improvements		Contact Director			1 12	
Caregory Site improvements	_	Priority 2 Critica Status Active	- Asset Conditio			
Description						
avements for development of Paver avement maintenance plan. Part B						
naintenance and updating PAVER l			ing munuun r u	It B will include	starr training c	in performing rou
naintenance and updating PAVER I Justification	Database.					
naintenance and updating PAVER I Justification	Database.	2020	2021	2022	2023	Total
naintenance and updating PAVER I Justification Consistent with 2007 Airport Maste	Database.					
naintenance and updating PAVER I Justification Consistent with 2007 Airport Master Expenditures	Database.			2022		Total
naintenance and updating PAVER I Justification Consistent with 2007 Airport Master Expenditures	Database. r Plan 2019			2022 200,000		Total 200,000
Expenditures Inspection	Database. r Plan 2019 Total	2020	2021	2022 200,000 200,000	2023	Total 200,000 200,000
Expenditures Inspection	Database. r Plan 2019 Total	2020	2021	2022 200,000 200,000 2022	2023	Total 200,000 200,000 Total
Expenditures Inspection	Database. r Plan 2019 Total 2019	2020	2021	2022 200,000 200,000 2022 200,000	2023	Total 200,000 200,000 Total 200,000

City of Corpus Christi, Texas

Airport Fund Reserves

Budget Impact/Other

going or maintenance costs.

Total

	1006 .irport Gateway A	Assessment					6	1.0
Туре	Improvement/Additions	s Depa	rtment Airport				Ø	
Useful Life	25 years	(Contact Director	of Aviation				
Category	Site Improvements	I		tant- Community	Invest	CORPUS CHRISTIAN MERINANA ARRORT		
			Status Activ	/e	8	and the second second	4	
Description								
Justification Project will be in	compliance with Airp	port Master Plan 200)7 and the Tern	ninal Assessmen	t 2020.			
Exp	enditures	2019	2020	2021	2022	2023	Total	
Plan	ning			100,000			100,000	
	Т	'otal		100,000			100,000	
Fui	nding Sources	2019	2020	2021	2022	2023	Total	

There is no projected operational impact with this project at this time. A reassessment will be done upon completion of project to determine on-

100,000

100,000

100,000

100,000

City of Corpus Christi, Texas

Project Name Airport Land Acquisition Type Improvement/Additions Department Airport Useful Life 40 years Contact Director of Aviation Category Site Improvements Priority 7Future Consideration Status Active Status Active Description Improvements Status Active Land Acquisition for Parallel Runway 13-31 - Acquisition of approximately 1,632.15 acres of land west and south of Corpus Christi I Airport is planned for future expansion and to protect the airfield from encroachment. The land will be assessed for all necessary critic needs, and outstanding issues or challenges; including but not limited to soil composition, compatibility for use, and any legal or perm The land is planned for future expansion and to protect the airfield infrastructure, air cargo, corporate and gener intermodal, airline support and support facilities. Justification Consistent with 2007 Airport Master Plan Consistent with 2007 Airport Master Plan 500,000 500,000 Total 500,000 500,000 Funding Sources 2019 2020 2021 2022 2023 Total Airport Fund Reserves 2019 2020 2021 2022 2023 Total	ect # 2	22007						HIT TO THE		
Useful Life 40 years Contact Director of Aviation Category Site Improvements Priority 7Future Consideration Status Active Description Land Acquisition for Parallel Runway 13-31 - Acquisition of approximately 1,632.15 acres of land west and south of Corpus Christi I Airport is planned for future expansion and to protect the airfield from encroachment. The land will be assessed for all necessary crite needs, and outstanding issues or challenges; including but not limited to soil composition, compatibility for use, and any legal or perm The land is planned for the construction of a new parallel runway and associated airfield infrastructure, air cargo, corporate and generatintermodal, airline support and support facilities. Justification Consistent with 2007 Airport Master Plan Expenditures 2019 2020 2021 2022 2023 Total	ect Name	Airport Land Ac	cquisitio	n				7 K		
Category Site Improvements Priority 7Future Consideration Status Active Description Land Acquisition for Parallel Runway 13-31 - Acquisition of approximately 1,632.15 acres of land west and south of Corpus Christi I Airport is planned for future expansion and to protect the airfield from encroachment. The land will be assessed for all necessary crite needs, and outstanding issues or challenges; including but not limited to soil composition, compatibility for use, and any legal or perm The land is planned for the construction of a new parallel runway and associated airfield infrastructure, air cargo, corporate and generintermodal, airline support and support facilities. Justification Consistent with 2007 Airport Master Plan Expenditures 2019 2020 2021 2022 2023 Total Food sponeway Ind Acquisition 500,000 500,000	Туре	pe Improvement/Additio	ons	Depa	artment Airport				1ª. () (0
Status Active Description Land Acquisition for Parallel Runway 13-31 - Acquisition of approximately 1,632.15 acres of land west and south of Corpus Christi I Airport is planned for future expansion and to protect the airfield from encroachment. The land will be assessed for all necessary crite needs, and outstanding issues or challenges; including but not limited to soil composition, compatibility for use, and any legal or perm The land is planned for the construction of a new parallel runway and associated airfield infrastructure, air cargo, corporate and gener intermodal, airline support and support facilities. Justification Consistent with 2007 Airport Master Plan Expenditures 2019 2020 2021 2023 Total Land Acquisition 500,000 500,000 500,000 Total 500,000 500,000 500,000 Funding Sources 2019 2020 2021 2022 2023 Total	Useful Life	fe 40 years		•	Contact Director	of Aviation			All a	-F
Description Land Acquisition for Parallel Runway 13-31 - Acquisition of approximately 1,632.15 acres of land west and south of Corpus Christi I Airport is planned for future expansion and to protect the airfield from encroachment. The land will be assessed for all necessary crite needs, and outstanding issues or challenges; including but not limited to soil composition, compatibility for use, and any legal or perm The land is planned for the construction of a new parallel runway and associated airfield infrastructure, air cargo, corporate and gener intermodal, airline support and support facilities. Justification Consistent with 2007 Airport Master Plan Expenditures 2019 2020 2021 2022 2023 Total Image: Total 500,000 500,000 500,000 500,000 Funding Sources 2019 2020 2021 2022 2023 Total	Category	ry Site Improvements		1	Priority 7Futur	e Consideration		1 -		
Land Acquisition for Parallel Runway 13-31 - Acquisition of approximately 1,632.15 acres of land west and south of Corpus Christi I Airport is planned for future expansion and to protect the airfield from encroachment. The land will be assessed for all necessary crite needs, and outstanding issues or challenges; including but not limited to soil composition, compatibility for use, and any legal or perm The land is planned for the construction of a new parallel runway and associated airfield infrastructure, air cargo, corporate and gener intermodal, airline support and support facilities. Justification					Status Active					/
Airport is planned for future expansion and to protect the airfield from encroachment. The land will be assessed for all necessary crite needs, and outstanding issues or challenges; including but not limited to soil composition, compatibility for use, and any legal or perm The land is planned for the construction of a new parallel runway and associated airfield infrastructure, air cargo, corporate and gener intermodal, airline support and support facilities. Justification Consistent with 2007 Airport Master Plan Expenditures 2019 2020 2021 2022 2023 Total Land Acquisition 500,000 <th>cription</th> <th></th> <th>7</th> <th></th> <th></th> <th></th> <th></th> <th></th> <th></th> <th></th>	cription		7							
Land Acquisition 500,000 500,000 Total 500,000 500,000 Funding Sources 2019 2020 2021 2022 2023 Total	modal, airlir tification	line support and suppo	ort facilitie					,	Şenota	
Total 500,000 500,000 Funding Sources 2019 2020 2021 2022 2023 Total	Exp	xpenditures		2019	2020	2021	2022	2023	Total	
Funding Sources 2019 2020 2021 2022 2023 Total	Lan	and Acquisition					500,000		500,000	
8			Total				500,000		500,000	
5	Fu	unding Sources		2019	2020	2021	2022	2023	Total	
							500.000)	F00 000	
Total 500,000 500,000	Air	irport Fund Reserves					000,000	,	500,000	
	Airı	irport Fund Reserves	Total				,		500,000 500,000	
Budget Impact/Other	Airı	irport Fund Reserves	Total				,			

City of Corpus Christi, Texas



Expenditures	2019	2020	2021	2022	2023	Total
Planning				400,000		400,000
Тс	otal			400,000		400,000
Funding Sources	2019	2020	2021	2022	2023	Total
Airport Fund Reserves				40,000		40,000
Grants- FAA				360,000		360,000
Т	otal			400,000		400,000

Budget Impact/Other		
There is no projected operational imp	act with this project due to existing area improvements only.	The space footprint is not increasing in size.

City of Corpus Christi, Texas

roject #	22006					1. 1.0	
roject Name	Airport Master Pl	an				X	
Тур	e Improvement/Addition	s Depa	rtment Airport			0 0	
Useful Lif	fe 4 years	(Contact Director	of Aviation	<	× · · ·	
Categor	ry Site Improvements	P	riority 4 Import	ant- Community	Invest	B Bi	
			Status Active			80	B3
Description							
faster Plans ap 50 Noise Com	uture aviation demand. pproximately every 5 ye npatibility Study.						
1aster Plans ap 50 Noise Com Justification	pproximately every 5 ye npatibility Study.	ars to reflect changin	was last update				
Master Plans ap 50 Noise Com Justification Consistent with	pproximately every 5 ye npatibility Study.	ars to reflect changin	was last update				
Master Plans ap 50 Noise Com Justification Consistent with	pproximately every 5 ye npatibility Study. h 2007 Airport Master P	ars to reflect changin	was last update	Master Plan wil	l include Airpor	t Layout Plan (ALP) Update and
Master Plans ap 50 Noise Com Justification Consistent with	pproximately every 5 ye npatibility Study. h 2007 Airport Master P xpenditures esign	ars to reflect changin	was last update	Master Plan wil	l include Airpor	t Layout Plan (ALP) Update and
Master Plans ap 50 Noise Com Justification Consistent with Ex De	pproximately every 5 ye npatibility Study. h 2007 Airport Master P xpenditures esign	ars to reflect changin lan 2019	was last update ng conditions. 1 2020	Master Plan wil	l include Airpor 2022 625,000 625,000	t Layout Plan (2023	ALP) Update and Total 625,000 625,000
Aaster Plans ap 50 Noise Com Justification Consistent with Ex De	pproximately every 5 ye npatibility Study. h 2007 Airport Master P xpenditures esign	ars to reflect changin	was last update	Master Plan wil	l include Airpor 2022 625,000	t Layout Plan (ALP) Update and Total 625,000
Aaster Plans ap 50 Noise Com Justification Consistent with 	pproximately every 5 ye npatibility Study. h 2007 Airport Master P xpenditures esign	ars to reflect changin lan 2019	was last update ng conditions. 1 2020	Master Plan wil	l include Airpor 2022 625,000 625,000 2022	t Layout Plan (2023	ALP) Update and Total 625,000 625,000 Total

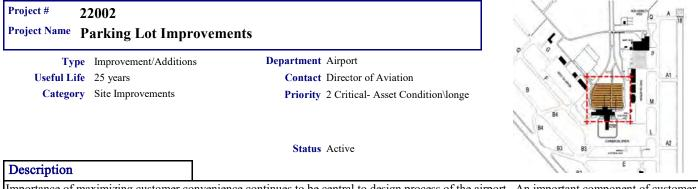
City of Corpus Christi, Texas

Type Imp	rovement/Additions	Dena	r tment Airport				1. 1
Useful Life 25 y		_	ontact Director	of Aviation			
Category Site			riority 2 Critica		n\longe	all a compared	
			Status Active				Remark
Description							
lumination offering i rectional control and	ncreased safety and secu i minimize light migration	rity as bright	er, whiter light	makes it easier	to see at night v	with better contr	
	ncreased safety and secu l minimize light migratio	rity as bright	er, whiter light	makes it easier	to see at night v	with better contr	
lumination offering i irectional control and Justification	ncreased safety and sect a minimize light migration Airport Master Plan	rity as bright	er, whiter light	makes it easier	to see at night v	with better contr	
lumination offering i irectional control and Justification Consistent with 2007 <u>Expendi</u>	ncreased safety and sect a minimize light migration Airport Master Plan	urity as bright	er, whiter light geted light foot	makes it easier print and reduc	to see at night v e energy consur	vith better contr nption.	ast. LÈD fiz
lumination offering i irectional control and Justification Consistent with 2007 <u>Expendi</u>	ncreased safety and secul minimize light migration Airport Master Plan	urity as bright	er, whiter light geted light foot	makes it easier print and reduc	to see at night v e energy consur	vith better contr nption. 2023	ast. LÈD fiz
lumination offering i irectional control and Justification Consistent with 2007 <u>Expendi</u> Construct	ncreased safety and secul minimize light migration Airport Master Plan	urity as bright	er, whiter light geted light foot	makes it easier print and reduc	to see at night v e energy consur 2022	vith better contr nption. 2023	ast. LÈD fiz Total 500,000
lumination offering i irectional control and Justification Consistent with 2007 <u>Expendi</u> Construct Design	ncreased safety and sect d minimize light migration Airport Master Plan itures	urity as bright	er, whiter light geted light foot	makes it easier print and reduc	to see at night vie energy consur 2022 75,000	2023 500,000	ast. LÈD fiz Total 500,000 75,000
lumination offering i irectional control and Justification Consistent with 2007 <u>Expendi</u> Construct Design <u>Fundin</u>	ncreased safety and sect d minimize light migration Airport Master Plan itures tion/Rehab	urity as bright on outside tar 2019	er, whiter light geted light foot 2020	makes it easier print and reduc 2021	to see at night v e energy consur 2022 75,000 75,000	2023 500,000 500,000	ast. LÈD fiz Total 500,000 75,000 575,000

City of Corpus Christi, Texas

Type Improvement/Addit	ions	Depa	rtment Airport			A.	Contraction of the second
Useful Life 25 years		-	ontact Director	of Aviation		-	
Category Building Rehabilita	tion	Р	riority 2 Critica	l- Asset Condition	n\longe	AL	
			Status Active				
Description	7					The 2 minut	had The State
	ation and r	rehabilitation	for hangars. Pr	eparing hangars	s for new lessee	2	
	ation and r	rehabilitation	for hangars. Pr	eparing hangars	s for new lessee	».	
Justification Consistent with timeline for depreci Expenditures	ation and r	rehabilitation	for hangars. Pr 2020	eparing hangars	s for new lessee	2023	Total
Consistent with timeline for depreci	ation and r						Total 50,000
Consistent with timeline for depreci Expenditures	ation and r			2021			
Consistent with timeline for depreci Expenditures				2021 50,000			50,000
Consistent with timeline for depreci Expenditures Planning		2019	2020	2021 50,000 50,000	2022	2023	50,000 50,000
Consistent with timeline for depreci Expenditures Planning Funding Sources		2019	2020	2021 50,000 2021	2022	2023	50,000 50,000 Total
Consistent with timeline for depreci Expenditures Planning Funding Sources	Total	2019	2020	2021 50,000 50,000 2021 50,000	2022	2023	50,000 50,000 Total 50,000

City of Corpus Christi, Texas



Importance of maximizing customer convenience continues to be central to design process of the airport. An important component of customer convenience is needed to provide shade and weather protection for pedestrians. This project will increase the number of covered parking spaces by two rows of covered parking (approx. 129 Spaces) Other improvements include coal tar sealant, striping, landscaping, signage and installation of replacement lighting. Project proposes to generate additional revenue and meet customer demand for additional covered parking spaces. Also proposed is relocation of current Rental Return Lot located near East Ramp. New Rental Car Lot would be moved to east side of current Short-Term Parking Lot. Existing Long-Term Lot would be expanded to north of existing Long-Term Parking Lot to increase capacity.

Justification

Consistent with 2007 Airport Master Plan

Expenditures	2019	2020	2021	2022	2023	Total
Construction/Rehab				350,000	1,775,000	2,125,000
Design				50,000		50,000
Tota	1			400,000	1,775,000	2,175,000
Funding Sources	2019	2020	2021	2022	2023	Total
Airport Fund Reserves				400,000	1,775,000	2,175,000
Tota	al			400,000	1,775,000	2,175,000

Budget Impact/Other	
This project will generate annually ap	proximately \$150,000 in additional revenue for Corpus Christi International Airport and meets customer
demand for premium covered parking	Ţ,

City of Corpus Christi, Texas

Project # Project Nam	22001 ^e Public Cell Phone Lo	ot					
Useful	FypeImprovement/AdditionsLife25 yearsgorySite Improvements	, e	rtment Airport Contact Director Priority 2 Critica		on\longe		
Descriptio	n		Status Active				
airport roads vehicles to w a solution to	e lot is a parking lot where peop s created by vehicles continuou vait until their passenger(s) no security measures to prevent raffic congestion and improvin	usly circling on a tify them, via the cars from parking	irport roadways eir personal con g curbside when	s and congestion munication dev	n at airport term vices, of their ar	inal by providi	ng another location for on. They were created
Justificati	on						
Consistent v safety hazza	vith 2007 Airport Master Plan rd.	; drivers tend to	park in No Park	ing Zones alon	g International I	Drive and other	streets creating a
	Expenditures	2019	2020	2021	2022	2023	Total
-	Construction/Rehab				850,000		850,000
_	Tot	al			850,000		850,000
	Funding Sources	2019	2020	2021	2022	2023	Total
	Certificates of Obligation				850,000		850,000

Total

Budget Impact/Other

There is no projected operational impact with this project at this time. A reassessment will be done upon completion of project to determine ongoing or maintenance costs.

850,000

850,000

City of Corpus Christi, Texas

Project Name Quick Turn Around Improvements Type Improvement/Additions Department Airport Useful Life 25 years Contact Director of Aviation Targory Site Improvements Department Airport Defaulting Contact Director of Aviation Department Airport Priority 4 Important- Community Investm Department Airport Decipion Status Active The Quick Turn Around Facility (QTA) consolidates the airports' rental car maintenance and storage operations. The facility allows the fueling, cleaning (wash and vacuum), maintenance (light maintenance) and storage of fleet rental car vehicles that service the Airport since opening in 2C the project will consist of a total remodel of the current facility; which will include replacement of the car wash 5- Touch Brush System, Rinse Arch- Fresh Water System, Reverse Osmosis Rinse unit and associated equipment. The new fucility will allow the fueling, cleaning (wash and vacuum), maintenance) and storage of fleet rental car vehicles that service the Airport. Demolition of the existing building, drainage improvements, lighting, asphalt pavement, CCTV, Access Control, and all associated fiber infrastructure are included in the project. Justification Improvement of the car wash 5- Touch Brush System, Rinse Arch- Fresh-Water System, Reverse Osmosis Rinse unit and associated equipment. Consistent with 2007 Airport Master Plan Improvements. 2019 2020 2021 2023 Total Expenditures	Project # 21004							
Useful Life 25 years Contact Director of Aviation Priority 4 Important- Community Investm Important- Community Investm Status Active Important- Community Investm Description The Quick Turn Around Facility (QTA) consolidates the airports' rental car maintenance and storage operations. The facility allows the fueling, cleaning (wash and vacuum), maintenance (light maintenance) and storage of fleet rental are vehicles that service the Airport since opening in 20 The project will consist of a total remodel of the current facility; which will include replacement of the car wash 5- Touch Brush System, Rinse Arch- Fresh Water System, Reverse Osmosis Rinse unit and associated equipment. The new Quick Turn Around Facility (QTA) will be a LEEI Certification The project will consist of replacement of the car wash 5- Touch Brush System, Rinse Arch- Fresh-Water System, Reverse Osmosis Rinse unit and associated equipment. Consistent with 2007 Airport Master Plan <u>Expenditures</u> <u>2019 2020 2021 2022 <u>2023 Total <u>200,000 450,000 <u>650,000 <u>Funding Sources 2019 2020 2021 2022 2023 Total <u>Customer Facility Charge <u>2019 2020 2021 2022 2023 Total <u>Customer Facility Charge <u>Total <u>200,000 450,000 <u>650,000 <u>Total <u>200,000 450,000 <u>650,000 <u>Total <u>200,000 450,000 <u>650,000 <u>500,000 </u> </u></u></u></u></u></u></u></u></u></u></u></u></u></u></u></u></u>	Project Name Quick Turn A	round Imp	oroveme	nts			11	
Category Site Improvements Priority 4 Important- Community Investm Status Active Status Active Description The Quick Turn Around Facility (QTA) consolidates the airports' rental car maintenance and storage operations. The facility allows the fueling, cleaning (wash and vacuum), maintenance (light maintenance) and storage of fleet rental car vehicles that service the Airport since opening in 20 The project will consist of a total remodel of the current facility; which will include replacement of the car wash 5. Touch Brush System, Rinse Arch- Fresh Water System, Reverse Osmosis Rinse unit and associated equipment. The new Quick Turn Around Facility (CTA) will be a LEEI Certified Building consolidating the rental car maintenance and storage operations. The new Quick Turn Around Facility (CTA) will be a LEEI Certified Building consolidating the rental car maintenance of the ter rental car vehicles that service the Airport. Demolition of the existing building, drainage improvements, lighting, asphalt pavement, CCTV, Access Control, and all associated fiber infrastructure are included in the project. Institution Institution The project will consist of replacement of the car wash 5. Touch Brush System, Rinse Arch- Fresh-Water System, Reverse Osmosis Rinse unit and associated equipment. Consistent with 2007 Airport Master Plan <u>Expenditures</u> <u>2019</u> <u>2020</u> <u>2021</u> <u>2022</u> <u>2023</u> <u>Total</u> <u>Total</u> <u>Total</u> <u>2019</u> <u>2020</u> <u>2021</u> <u>2023</u> <u>Total</u> <u>Total</u> <u>Total</u> <u>2019</u> <u>2020</u> <u>450,000</u> <u>650,000</u> <u>Total</u> <u>2019</u> <u>2020</u> <u>450,000</u> <u>650,000</u> <u>Total</u> <u>2019</u> <u></u>	Type Improvement/Ad	ditions	Dep	artment Airport			No-	
Status Active Description The Quick Turn Around Facility (QTA) consolidates the airports' rental car maintenance and storage operations. The facility allows the fueling, cleaning (wash and vacuum), maintenance (light maintenance) and storage of fleet rental car vehicles that service the Airport since opening in 20 The project will consist of a total remodel of the current facility; which will include replacement of the car wash 5- Touch Brush System, Rinse Arch- Fresh Water System, Reverse Osmosis Rinse unit and associated equipment. The new Quick Turn Around Facility (QTA) will be a LEEI Certified Building consolidating the rental car maintenance and storage operations. The new facility will allow the fueling, cleaning (wash and vacuum), maintenance) and storage of fleet rental car vehicles that service the Airport. Demolition of the existing building, drainage improvements, lighting, asphalt pavement, CCTV, Access Control, and all associated fiber infrastructure are included in the project. Instification In project will consist of replacement of the car wash 5- Touch Brush System, Rinse Arch- Fresh-Water System, Reverse Osmosis Rinse unit and associated equipment. Consistent with 2007 Airport Master Plan Expenditures 2019 2020 2021 2023 Total Construction/Rehab 2019 2020 2021 2023 Total Expenditures 2019 2020 2021 2022 2023 Total	Useful Life 25 years			Contact Director	of Aviation		-	
Description The Quick Turn Around Facility (QTA) consolidates the airports' rental car maintenance and storage operations. The facility allows the fueling, cleaning (wash and vacuum), maintenance (light maintenance) and storage of fleet rental car vehicles that service the Airport since opening in 20 The project will consist of a total remodel of the current facility; which will include replacement of the car wash 5- Touch Brush System, Rinse Arch- Fresh Water System, Reverse Osmosis Rinse unit and associated equipment. The new Quick Turn Around Facility (QTA) will be a LEEI Certified Building consolidating the rental car maintenance and storage operations. The new facility will allow the fueling, cleaning (wash and vacuum), maintenance (light maintenance) and storage of fleet rental car vehicles that service the Airport. Demolition of the existing building, drainage improvements, lighting, asphalt pavement, CCTV, Access Control, and all associated fiber infrastructure are included in the project. Justification The project will consist of replacement of the car wash 5- Touch Brush System, Rinse Arch- Fresh-Water System, Reverse Osmosis Rinse unit and associated equipment. Consistent with 2007 Airport Master Plan Massociated equipment. Consistent with 2007 Airport Master Plan 200,000 450,000 650,000 Total 200,000 450,000 650,000 650,000 650,000 650,000 Funding Sources 2019 2020 2021 2022 2023 Total Construction/Rehab 200,000 450,000 650,000 650,000 650,000	Category Site Improvement	its		Priority 4 Import	tant- Community I	nvestm		
Description The Quick Turn Around Facility (QTA) consolidates the airports' rental car maintenance and storage operations. The facility allows the fueling, cleaning (wash and vacuum), maintenance (light maintenance) and storage of fleet rental car vehicles that service the Airport since opening in 20 The project will consist of a total remodel of the current facility; which will include replacement of the car wash 5- Touch Brush System, Rinse Arch- Fresh Water System, Reverse Osmosis Rinse unit and associated equipment. The new Quick Turn Around Facility (QTA) will be a LEEI Certified Building consolidating the rental car maintenance and storage operations. The new facility will allow the fueling, cleaning (wash and vacuum), maintenance (light maintenance) and storage of fleet rental car vehicles that service the Airport. Demolition of the existing building, drainage improvements, lighting, asphalt pavement, CCTV, Access Control, and all associated fiber infrastructure are included in the project. Justification The project will consist of replacement of the car wash 5- Touch Brush System, Rinse Arch- Fresh-Water System, Reverse Osmosis Rinse unit and associated equipment. Consistent with 2007 Airport Master Plan Massociated equipment. Consistent with 2007 Airport Master Plan 200,000 450,000 650,000 Total 200,000 450,000 650,000 650,000 650,000 650,000 Funding Sources 2019 2020 2021 2022 2023 Total Construction/Rehab 200,000 450,000 650,000 650,000 650,000							7112	
The Quick Turn Around Facility (QTA) consolidates the airports' rental car maintenance and storage operations. The facility allows the fueling, cleaning (wash and vacuum), maintenance (light maintenance) and storage of fleet rental car vehicles that service the Airport since opening in 20 The project will consist of a total remodel of the current facility; which will include replacement of the car wash 5- Touch Brush System, Rinse Arch- Fresh Water System, Reverse Osmosis Rinse unit and associated equipment. The new Quick Turn Around Facility (QTA) will be a LEEI Certified Building consolidating the rental car maintenance and storage operations. The new facility will allow the fueling, cleaning (wash and vacuum), maintenance (light maintenance) and storage operations. The new facility will allow the fueling, cleaning (wash and vacuum), maintenance (light maintenance) and storage operations. The new facility will allow the fueling, cleaning (wash and vacuum), maintenance (light maintenance) and storage operations. The new facility will allow the fueling, cleaning (wash and vacuum), maintenance (light maintenance) and storage operations. The new facility will allow the fueling, cleaning (wash and vacuum), maintenance (light maintenance) and storage operations. The new facility will allow the fueling, cleaning (wash and vacuum), maintenance (light maintenance) and storage operations. The new facility will allow the fueling, cleaning (wash and vacuum), maintenance (light maintenance) and storage operations. The new facility will allow the fueling, cleaning (wash and vacuum), maintenance (light maintenance) and storage operations. The new facility will allow the fueling, drainage improvements, lighting, asphalt pavement, CCTV, Access Control, and all associated fiber infrastructure are included in the project. Justification The project will consist of replacement of the car wash 5- Touch Brush System, Rinse Arch- Fresh-Water System, Reve				Status Active				그라게
The Quick Turn Around Facility (QTA) consolidates the airports' rental car maintenance and storage operations. The facility allows the fueling, cleaning (wash and vacuum), maintenance (light maintenance) and storage of fleet rental car vehicles that service the Airport since opening in 20 The project will consist of a total remodel of the current facility; which will include replacement of the car wash 5- Touch Brush System, Rinse Arch- Fresh Water System, Reverse Osmosis Rinse unit and associated equipment. The new Quick Turn Around Facility (QTA) will be a LEEI Certified Building consolidating the rental car maintenance and storage operations. The new facility will allow the fueling, cleaning (wash and vacuum), maintenance (light maintenance) and storage operations. The new facility will allow the fueling, cleaning (wash and vacuum), maintenance (light maintenance) and storage operations. The new facility will allow the fueling, cleaning (wash and vacuum), maintenance (light maintenance) and storage operations. The new facility will allow the fueling, cleaning (wash and vacuum), maintenance (light maintenance) and storage operations. The new facility will allow the fueling, cleaning (wash and vacuum), maintenance (light maintenance) and storage operations. The new facility will allow the fueling, cleaning (wash and vacuum), maintenance (light maintenance) and storage operations. The new facility will allow the fueling, cleaning (wash and vacuum), maintenance (light maintenance) and storage of fleet rental car vehicles that service the Airport. Demolition of the existing building, drainage improvements, lighting, asphalt pavement, CCTV, Access Control, and all associated fiber infrastructure are included in the project. Justification Image: Start Sector	Description							
cleaning (wash and vacuum), maintenance (light maintenance) and storage of fleet rental car vehicles that service the Airport since opening in 20 The project will consist of a total remodel of the current facility; which will include replacement of the car wash 5- Touch Brush System, Rinse Arch- Fresh Water Syetem, Reverse Osmosis Rinse unit and associated equipment. The new Quick Turn Around Facility (QTA) will be a LEEI Certified Building consolidating the rental car maintenance and storage operations. The new facility will allow the fueling, cleaning (wash and vacuum), maintenance (light maintenance) and storage of fleet rental car vehicles that service the Airport. Demolition of the existing building, drainage improvements, lighting, asphalt pavement, CCTV, Access Control, and all associated fiber infrastructure are included in the project. Justification The project will consist of replacement of the car wash 5- Touch Brush System, Rinse Arch- Fresh-Water System, Reverse Osmosis Rinse unit and associated equipment. Consistent with 2007 Airport Master Plan Expenditures 2019 2020 2021 2022 2023 Total Funding Sources 2019 2020 2021 2022 2023 Total Funding Sources 2019 2020 2021 2022 2023 Total Funding Sources 2019 2020 2021 2022 2023 Total Funding Sources 2019 2020 2021 2022 2023 Total Funding Sources 2019 2020 2021 2022 2023 Total Customer Facility Charge 2019 2020 2021 2022 2023 Total 200,000 450,000 650,000 500,000 500,000 500,000 500,000 500,000 500,000 500,000 500,000 500,000 500,000 500,000 500,000 500,000 500,000 500,000 500,000 500,000 500,000 500,000 500,000 500,000 500,000 500,000 500,000 500,000 500,000 500,000 500,000 500,000 500,000 500,000 500,000 500,000 500,000 500,000 500,000 500,000 500,000 500,000	-	(OT A)1	1-4 41	:				-:1:4
The project will consist of a total remodel of the current facility; which will include replacement of the car wash 5- Touch Brush System, Rinse Arch- Fresh Water Syetem, Reverse Osmosis Rinse unit and associated equipment. The new Quick Turn Around Facility (QTA) will be a LEEI Certified Building consolidating the rental car maintenance and storage of fleet rental car vehicles that service the Airport. Demolition of the existing building, drainage improvements, lighting, asphalt pavement, CCTV, Access Control, and all associated fiber infrastructure are included in the project. Justification Image: Construction of the car wash 5- Touch Brush System, Rinse Arch- Fresh-Water System, Reverse Osmosis Rinse unit and associated equipment. Consistent with 2007 Airport Master Plan Éxpenditures 2019 2020 2021 2023 Total Gonstruction/Rehab 200,000 450,000 650,000 Total 2019 2020 2021 2022 2023 Total Gustomer Facility Charge 200,000 450,000 650,000 650,000								
Arch- Fresh Water Syetem, Reverse Osmosis Rinse unit and associated equipment. The new Quick Turn Around Facility (QTA) will be a LEEI Certified Building consolidating the rental car maintenance and storage operations. The new facility will allow the fueling, cleaning (wash and vacuum), maintenance (light maintenance) and storage of fleet rental car vehicles that service the Airport. Demolition of the existing building, drainage improvements, lighting, asphalt pavement, CCTV, Access Control, and all associated fiber infrastructure are included in the project. Justification The project will consist of replacement of the car wash 5- Touch Brush System, Rinse Arch- Fresh-Water System, Reverse Osmosis Rinse unit and associated equipment. Consistent with 2007 Airport Master Plan Éxpenditures 2019 2020 2021 2022 2023 Total Gonstruction/Rehab 2019 2020 2021 2022 2023 Total Funding Sources 2019 2020 2021 2022 2023 Total Gustomer Facility Charge 2019 2020 2021 2022 2023 Total								
Certified Building consolidating the rental car maintenance and storage operations. The new facility will allow the fueling, cleaning (wash and vacuum), maintenance (light maintenance) and storage of fleet rental car vehicles that service the Airport. Demolition of the existing building, drainage improvements, lighting, asphalt pavement, CCTV, Access Control, and all associated fiber infrastructure are included in the project. Justification The project will consist of replacement of the car wash 5- Touch Brush System, Rinse Arch- Fresh-Water System, Reverse Osmosis Rinse unit and associated equipment. Consistent with 2007 Airport Master Plan Éxpenditures 2019 2020 2021 2022 2023 Total Construction/Rehab 200,000 450,000 650,000 Funding Sources 2019 2020 2021 2022 2023 Total Customer Facility Charge 200,000 450,000 650,000 650,000 Total 200,000 450,000 650,000								
vacuum), maintenance (light maintenance) and storage of fleet rental car vehicles that service the Airport. Demolition of the existing building, drainage improvements, lighting, asphalt pavement, CCTV, Access Control, and all associated fiber infrastructure are included in the project. Justification The project will consist of replacement of the car wash 5- Touch Brush System, Rinse Arch- Fresh-Water System, Reverse Osmosis Rinse unit and associated equipment. Consistent with 2007 Airport Master Plan Expenditures 2019 2020 2021 2022 2023 Total Funding Sources 2019 2020 2021 2022 2023 Total Funding Sources 2019 2020 2021 2022 2023 Total Funding Sources 2019 2020 2021 2022 2023 Total Gustomer Facility Charge 200,000 450,000 650,000 650,000 650,000 								
drainage improvements, lighting, asphalt pavement, CCTV, Access Control, and all associated fiber infrastructure are included in the project. Justification The project will consist of replacement of the car wash 5- Touch Brush System, Rinse Arch- Fresh-Water System, Reverse Osmosis Rinse unit and associated equipment. Consistent with 2007 Airport Master Plan Expenditures 2019 2020 2021 2022 2023 Total Construction/Rehab 2019 2020 2021 2022 2023 Total Funding Sources 2019 2020 2021 2022 2023 Total Customer Facility Charge 2019 2020 2021 2022 2023 Total								
Justification The project will consist of replacement of the car wash 5- Touch Brush System, Rinse Arch- Fresh-Water System, Reverse Osmosis Rinse unit and associated equipment. Consistent with 2007 Airport Master Plan Expenditures 2019 2020 2021 2022 2023 Total Construction/Rehab 200,000 450,000 650,000 Funding Sources 2019 2020 2021 2022 2023 Total Customer Facility Charge 2019 2020 2021 2022 2023 Total Total 200,000 450,000 650,000 650,000 650,000								
The project will consist of replacement of the car wash 5- Touch Brush System, Rinse Arch- Fresh-Water System, Reverse Osmosis Rinse unit and associated equipment. Consistent with 2007 Airport Master Plan Expenditures 2019 2020 2021 2022 2023 Total Construction/Rehab 200,000 450,000 650,000 650,000 Funding Sources 2019 2020 2021 2022 2023 Total Customer Facility Charge 200,000 450,000 650,000 650,000	drainage improvements, lighting,	asphalt pavem	ient, CCTV	/, Access Contro	ol, and all associ	ated fiber	r infrastructure are in	ncluded in the project.
Expenditures 2019 2020 2021 2022 2023 Total Expenditures 2019 2020 2021 2022 2023 Total Construction/Rehab 200,000 450,000 650,000 650,000 Funding Sources 2019 2020 2021 2022 2023 Total Customer Facility Charge 200,000 450,000 650,000 <	Instification							
Expenditures 2019 2020 2021 2022 2023 Total Construction/Rehab 200,000 450,000 650,000 Total 200,000 450,000 650,000 Funding Sources 2019 2020 2021 2022 2023 Total Customer Facility Charge 200,000 450,000 650,000 650,000								
Expenditures 2019 2020 2021 2022 2023 Total Construction/Rehab 200,000 450,000 650,000 Total 200,000 450,000 650,000 Funding Sources 2019 2020 2021 2022 2023 Total Customer Facility Charge 200,000 450,000 650,000 650,000 Total 200,000 450,000 650,000 650,000					ystem, Rinse Arc	ch- Fresh-	Water Syetem, Rev	erse Osmosis Rinse unit
Construction/Rehab 200,000 450,000 650,000 Total 200,000 450,000 650,000 Funding Sources 2019 2020 2021 2022 2023 Total Customer Facility Charge 200,000 450,000 650,000 650,000 Total 200,000 450,000 650,000 650,000	and associated equipment. Consis	stent with 2007	7 Airport N	Aaster Plan				
Construction/Rehab 200,000 450,000 650,000 Total 200,000 450,000 650,000 Funding Sources 2019 2020 2021 2022 2023 Total Customer Facility Charge 200,000 450,000 650,000 650,000 Total 200,000 450,000 650,000 650,000								
Construction/Rehab 200,000 450,000 650,000 Total 200,000 450,000 650,000 Funding Sources 2019 2020 2021 2022 2023 Total Customer Facility Charge 200,000 450,000 650,000 650,000 Total 200,000 450,000 650,000 650,000 650,000								
Total 200,000 450,000 650,000 Funding Sources 2019 2020 2021 2022 2023 Total Customer Facility Charge 200,000 450,000 650,000 Total 200,000 450,000 650,000	Expenditures		2019	2020	2021	2022	2 2023	Total
Funding Sources 2019 2020 2021 2022 2023 Total Customer Facility Charge 200,000 450,000 650,000 Total 200,000 450,000 650,000	Construction/Rehab				200,000	450,	000	650,000
Customer Facility Charge 200,000 450,000 650,000 Total 200,000 450,000 650,000		Total			200,000	450,	000	650,000
Customer Facility Charge 200,000 450,000 650,000 Total 200,000 450,000 650,000								
Total 200,000 450,000 650,000	Funding Sources		2019	2020	2021	202	2 2023	Total
	Customer Facility Cl	narge			200,000	450,	000	650,000
		Total			200,000	450,	000	650,000
Budget Impact/Other	Budget Impact/Other							

City of Corpus Christi, Texas

Project # E15223 Project Name Reconstruction Air Carrier Ramp Type Improvement/Additions Department Airport Useful Life 25 years Contact Director of Aviation Category Site Improvements Priority 2 Critical- Asset Condition\longe Status Active

Terminal Apron area consists of approximately 58,300 square yards cement and 45,000 square yards asphaltic concrete along with related pavement markings, electrical, grading and drainage. Project will include pavement assessment and removal of existing asphaltic pavement and replace with reinforced concrete and rehabilitate areas of base failure. Asphaltic pavement is showing signs of distress with minor longitudinal/transverse cracking and some rutting and deterioration from oxidation and normal wear. Rehabilitating pavement will correct current deficiencies and insure full operational capabilities. Replace existing Hot Mix Asphalt Concrete (HMAC) with Paver Compacted Concrete (PCC) for approximately 5,700 SY of the Terminal Apron and approximately 12,000 SY of the East GA Apron. Rehabilitation consists of repairs for approximately 58,000 SY of the Terminal Apron. Full reconstruction work includes new cement-treated base, and PCC pavement. Rehabilitation consists of full and partial depth repairs, joint replacement, crack repairs and other miscellaneous items. Construction - Terminal Apron Phase IV. This project phase will consist of the reconstruction of approximately 19,000 SY. of existing general aviation apron pavement. The existing pavement is experiencing deterioration that has a high potential for generating foreign object debris. The rehabilitation will reconstruct the apron using a rigid pavement section. The space footprint is not increasing in size. A new project number will be assigned to each phase.

Justification

Consistent with 2007 Airport Master Plan. The Terminal Apron pavement was originally constructed in 1984. The overall serviceability of an airfield pavement is determined by evaluation of two elements: pavement surface condition and structural capacity. Visual inspection of the Terminal Apron existing asphalt surface condition yielded a Pavement Condition Index (PCI) value of 70 (Fair). Evaluation of pavement section's remaining life revealed that loads and operations of the existing aircraft fleet mix exceeds the structural capacity of the existing Apron pavement. When combining information gathered in the geotechnical report with the current fleet mix, the current remaining-life of the Apron was calculated to be less than 1-year, using the FAA's FAARFIELD airfield pavement design software. Therefore, the existing apron pavement warrants reconstruction.

Expenditures		2019	2020	2021	2022	2023	Total
Construction/Rehab		1,959,000	3,894,400	3,894,400	3,894,400	4,094,400	17,736,600
Inspection		322,200	350,000	350,000	350,000	350,000	1,722,200
Design		172,900	200,000	200,000	200,000		772,900
Contingency		784,700					784,700
	Total	3,238,800	4,444,400	4,444,400	4,444,400	4,444,400	21,016,400
Funding Sources		2019	2020	2021	2022	2023	Total
Airport Fund Reserves		323,900	444,400	444,400	444,400	444,400	2,101,500
Grants- FAA		2,914,900	4,000,000	4,000,000	4,000,000	4,000,000	18,914,900
	Total	3,238,800	4,444,400	4,444,400	4,444,400	4,444,400	21,016,400

Budget Impact/Other

There is no projected operational impact with this project due to existing area improvements only. The space footprint is not increasing in size.

City of Corpus Christi, Texas

Project # E12156 Project Name Rehabilitate East General Aviation Apron Type Improvement/Additions Department Airport Useful Life 25 years Contact Director of Aviation Category Site Improvements Priority 2 Critical- Asset Condition\longe

Description

Reconstruct East General Aviation (GA) Apron to include removal of existing asphalt pavement and replace with reinforced concrete, aircraft tiedowns, striping and upgrades to apron lighting. Existing apron has shown signs of deterioration and base failures and needs replacement. East and North aprons serve Signature Flight Support Fixed Based Operator (East FBO) and are essential for maintaining service to GA Aircraft. Project will be phased accordingly within funding availability, A new project number will be assigned to each phase.

Justification

Consistent with 2007 Airport Master Plan Based on the remaining-life of the current East GA Apron it is necessary to reconstruct the pavement. The adjacent apron surrounding the General Aviation Apron is now concrete apron. To maximize the structural life and minimize the required maintenance of the new pavement section it is recommended that the East GA Apron be reconstructed with a concrete pavement section. The FAA design life standard for all aircraft in the fleet mix is 25-years.

Expenditures	2019	2020	2021	2022	2023	Total
Construction/Rehab	3,858,400	2,000,000	2,000,000	1,900,000	1,900,000	11,658,400
Inspection	263,600	375,000	375,000	475,000	450,000	1,938,600
Design	173,000	225,000	225,000	225,000	250,000	1,098,000
Total	4,295,000	2,600,000	2,600,000	2,600,000	2,600,000	14,695,000
Funding Sources	2019	2020	2021	2022	2023	Total
Airport Fund Reserves		200,000	200,000	200,000	200,000	800,000
Certification of Obligation	429,500					429,500
Grants- FAA	3,865,500	2,400,000	2,400,000	2,400,000	2,400,000	13,465,500
Total	4,295,000	2,600,000	2,600,000	2,600,000	2,600,000	14,695,000

Budget Impact/Other

There is no projected operational impact with this project due to existing area improvements only. The space footprint is not increasing in size.

City of Corpus Christi, Texas

Project # 21005

Project Name Rehabilitate Passanger Boarding Bridges

TypeImprovement/AdditionsUseful Life25 yearsCategoryBuilding Rehabilitation

Department Airport Contact Director of Aviation Priority 2 Critical- Asset Condition\longe

Status Active



Description

The project will provide for the removal of existing Passenger Boarding Bridges at Corpus Christi International Airport (CCIA) gates 1,2,3,5 and 6, and furnish and install Moveable Passenger Boarding Bridges [PBB] containing rotunda assemblies, support columns, corridors, with dimensions equivalent to ThyssenKrupp including 60 Tons Pre-Conditioned Air and 400 Hz Ground Power Unit [GPU]. Many of the parts are inaccessible without extensive dismantling or cutting into the exterior shell of the bridges to access and address mechanical and/or electrical problems. Because these bridges are movable, they have extensive electronic components to control the movement as well as provide safety for both passengers and the people working on the apron near the boarding bridge. Replacement component availability has been reduced or are not available due the age of these passenger boarding bridges. The passenger boarding bridges are getting older and out of service for extensive periods. Over the past few years, the frequency that the passengers as scheduled, which has occurred and prevents the aircraft from leaving due to the bridge having failed in the position against the aircraft. FAA Order 5100.38D, Table 3-8 lists the minimum useful life of loading bridges as 20 years.

Justification

This project is consistent with 2007 Airport Master Plan. The replacement of the passenger boarding bridges, passenger elevator and passenger escalators will preserve the capacity of the airport by reducing the potential for lengthy downtime of the passenger bridges, passenger elevator (i.e. handicap passengers, etc.) and passenger escalators between lower and upper levels within the terminal building. Any failures of the people moving equipment would cause delays to TSA's security screen and the airlines. Sponsor dedicated their entire passenger entitlement (FY-2011 thru FY-2019) towards the highest airside projects [i.e. RSAT (Decoupling Runways 17/35 and 13/31) and Rehabilitate Terminal Apron (25 Years Old) with a pavement rating (PCI 10, Failed) and East General Aviation (GA) Apron (25 Years Old) with a pavement rating (PCI Range 10-25, Poor-Failed), etc.] to assure the movement areas were addressed first. This airside decision was based on the full knowledge that the landside projects (i.e. Rehabilitate Terminal Building (i.e. Replacement of Passenger Loading Bridges, Replacement of Passenger Escalators and Replacement Passenger Elevator, etc.) would be postponed and the aging people mover equipment would exceed the recommended useful life in accordance with FAA Order 5100-38D, Table 3-8, Minimum Useful Life.

Expenditures		2019	2020	2021	2022	2023	Total
Construction/Rehab			350,000	5,000,000			5,350,000
	Total		350,000	5,000,000			5,350,000
Funding Sources		2019	2020	2021	2022	2023	Total
Airport Fund Reserves			35,000				35,000
Grants- FAA			315,000	5,000,000			5,315,000
	Total		350.000	5.000.000			5,350,000

Budget Impact/Other

There is no projected operational impact with this project due to existing area improvements only. The space footprint is not increasing in size.

City of Corpus Christi, Texas



Terminal Assessment will include west-end portion of terminal that was constructed in 1985 and not incorporated in 2000 Terminal Expansion. Assessment will include all Mechanical, Electrical, and Roof system infrastructure, compliance with ADA, current building, and life safety codes including an ADA Ramp/Lift to accommodate a 757 aircraft. Project includes upgrades to Fire Alarm Systems, energy management system, lighting control and incorporation of a new PA system.

Justification

Consistent with 2007 Airport Master Plan The terminal expansion and renovation project was completed over 19 years ago. At the time, some of the systems that were re-used or re-purposed are now nearing the end of their useful life. In addition, new systems that were installed are now showing increased frequency of failure.

Expenditures		2019	2020	2021	2022	2023	Total
Construction/Rehab						2,240,000	2,240,000
Inspection						866,250	866,250
Design			220,000	725,000		137,500	1,082,500
Contingency						900,000	900,000
	Total		220,000	725,000		4,143,750	5,088,750
Funding Sources		2019	2020	2021	2022	2023	Total
Grants- FAA			220,000	725,000		4,143,750	5,088,750
	Total		220,000	725,000		4,143,750	5,088,750

Budget Impact/Other

City of Corpus Christi, Texas

Project # 18056A Project Name Terminal Servic	e Animal Relief Area		SERVICE	
Type Improvement/Additi			ANIMAL	
Useful Life 10 years	Contact Director of Aviation		ANIIVIAL	
Category Site Improvements	Priority 3 Very Important - Legal Manda		RELIEF	
	Status Active		AKEA	
	7			
n accordance with Federal Regulation or control terminal facilities at that a departing, connecting, or arriving at	ons 27.71 each airport with 10,000 or more annual enplaneme irport to provide wheelchair accessible animal relief areas for the airport subject to the following requirements: The scope of	service animals that ac of services for this proj	ccompany passengers ject includes the	
or control terminal facilities at that a departing, connecting, or arriving at	irport to provide wheelchair accessible animal relief areas for	service animals that ac of services for this proj	ccompany passengers ject includes the	
In accordance with Federal Regulation or control terminal facilities at that a departing, connecting, or arriving at development of a Preliminary Engine	irport to provide wheelchair accessible animal relief areas for the airport subject to the following requirements: The scope of	service animals that ac of services for this proj	ccompany passengers ject includes the	
In accordance with Federal Regulation or control terminal facilities at that a departing, connecting, or arriving at development of a Preliminary Engine International Airport.	irport to provide wheelchair accessible animal relief areas for the airport subject to the following requirements: The scope of	service animals that ac of services for this proj nimal Relief Area at th	ccompany passengers ject includes the	
In accordance with Federal Regulation or control terminal facilities at that a departing, connecting, or arriving at development of a Preliminary Engine International Airport.	irport to provide wheelchair accessible animal relief areas for the airport subject to the following requirements: The scope of eering Report (PER), design and construction for a Service Ar	service animals that ac of services for this proj nimal Relief Area at th A requirements	ccompany passengers ject includes the	
n accordance with Federal Regulation or control terminal facilities at that a leparting, connecting, or arriving at levelopment of a Preliminary Engine international Airport. Justification Consistent with 2007 Airport Maste	irport to provide wheelchair accessible animal relief areas for the airport subject to the following requirements: The scope of the airport (PER), design and construction for a Service Ar Plan; in accordance with Federal Regulations 27.71, and AD	service animals that ac of services for this proj nimal Relief Area at th A requirements	ecompany passengers ject includes the e Corpus Christi	

Funding Sources	2019	2020	2021	2022	2023	Total
Airport Fund Reserves		35,000	65,000			100,000
Tot	al	35,000	65,000			100,000

Budget Impact/Other

City of Corpus Christi, Texas

Project # 21010 Project Name Transportation	n Networ	k Center (TNC) Stagiı				
Type Improvement/Add	itions	Depa	rtment Airport		_		
Useful Life 25 years		С	ontact Director	of Aviation			
Category Site Improvements	5	Р	riority 2 Critical	- Asset Conditio	n\longe		
Description			Status Active			-10	
			1	()			
Justification		romptly load	such passenger	(s).			
Justification		2019	such passengen	(s). 2021	2022	2023	Total
Justification Consistent with 2007 Airport Mas					2022 350,000	2023	<u>Total</u> 350,000
Justification Consistent with 2007 Airport Mas Expenditures						2023	
Justification Consistent with 2007 Airport Mas Expenditures	ter Plan				350,000	2023	350,000
Justification Consistent with 2007 Airport Mas <u>Expenditures</u> Design	ter Plan	2019	2020	2021	350,000 350,000		350,000 350,000
Design Funding Sources	ter Plan	2019	2020	2021	350,000 350,000 2022		350,000 350,000 Total

	AIRPORT F	FISCAL Y	'EAR 20	21 CIP I	PROGRA	M LONG	-RANGE		
	AIRPORT LONG-RANGE CIP	FY 23-24	FY 24-25	FY 25-26	FY 26-27	FY 27-28	FY 28-29	FY 29-30	Long-Range FY 24-30
SEQ	Project Name	Year 4	Year 5	Year 6	Year 7	Year 8	Year 9	Year 10	TOTALS
LR 1 Project c	Taxilane - Apron for T-Hangar Complex onsists of adding a taxilan to T-Hanger complex th	1,000,000 at would be build	by the privet sect	tor.					1,000,000
LR 2 Project o	Aircraft Gates and Passenger Gate Lounge	600,000	2,200,000						2,800,00
LR 3	Rehabilitate Runway and Taxiway Pavement		lounger	600,000	20,000,000			20,000,000	40,600,00
'roject w	ill be the rehabilitation of runway and taxiway pav	ement as needed.							
	AIRPORT LONG-RANGE CIP TOTAL:	1,600,000	2,200,000	600,000	20,000,000	-	-	20,000,000	44,400,00


AIRPORT LONG-RANGE CIP TOTAL:	1,600,000	2,200,000	600,000	20,000,000	-	-	20,000,000	44,400,000




City of Corpus Christi, Texas

PARKS & RECREATION CIP

Obligation to the Future





CITY OF CORPUS CHRISTI PARKS AND RECREATION PROGRAM

The Parks and Recreation Program is committed to providing social, recreational and cultural events in accessible and safe environments for the community as well as visitors to Corpus Christi. The Parks and Recreation Department is responsible for overseeing 4,000 acres of developed and undeveloped open spaces including 187 parks, 3 beaches, 2 nature parks and 10 miles of hike and bike trails. A Master Plan, developed in 2012 with input from Corpus Christi residents, guides the development of current and future park and recreation capital improvements. Commitment to a first-class park program has been supported through numerous voter approved General Obligation Bond elections over the past 18 years.

Bond Issue 2014 includes one project to address park mitigation efforts required to support the new Harbor Bridge and a second project to address issues occurring along North Padre Island Beach. This project includes construction of a beach maintenance facility on the island designed to provide office space and store equipment thereby increasing staff responsiveness, reducing rentals and saving on personnel and fuel costs.

Projects to address needs at Packery Channel are included in the Parks & Rec. program and are funded thru the Tax Increment Financing District 2. These include addressing the damages caused by Hurricane Harvey tidal influences as well as dredging of the channel and renourishment of the adjoining beach.

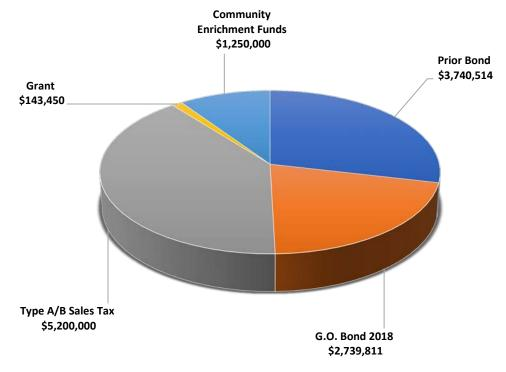
Bond 2020 proposed parks and recreation projects are not part of the FY 2020-2021 shortrange budget because the Bond election will occur past the approval date of the Capital Budget. If approved by voters an amendment to the budget will be brought to City Council.

FY 2020–2021 long-range includes suggested future Bond Projects. These projects were chosen based on greatest need, momentum of previous bond projects and the ability to maximize funding with other available sources.

PARKS & RECREATION

	YEAR ONE FY 2020 -2021			'EAR TWO 2021 -2022	YEAR THREE FY 2022- 2023	
TOTAL PROGRAMMED EXPENDITURES	\$	13,073,775	\$	8,637,350	\$-	
FUNDING						
Prior Bond	\$	3,740,514				
G.O. Bond 2018	\$	2,739,811	\$	537,350		
Type A/B Sales Tax	\$	5,200,000				
Grant	\$	143,450				
Community Enrichment Funds	\$	1,250,000				
Tax Increment Financing District			\$	8,100,000		
TOTAL PROGRAMMED FUNDS:	\$	13,073,775	\$	8,637,350	\$-	

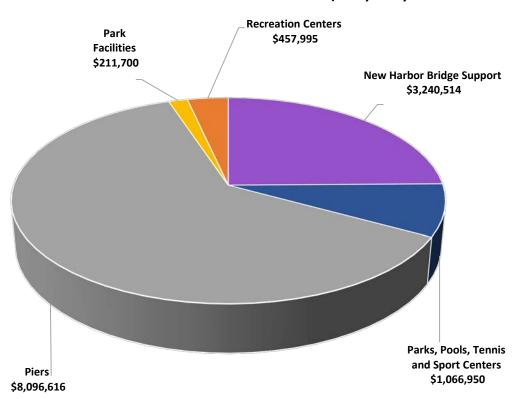
Parks & Recreation FY 2021 CIP: \$13,073,775



PARKS & RECREATION

FY 2021 CIP EXPENDITURES BY PROJECT TYPE

TOTAL PROGRAMMED FUNDS:	\$ 13,073,775
Recreation Centers	\$ 457,995
Park Facilities	\$ 211,700
Piers	\$ 8,096,616
Parks, Pools, Tennis and Sport Centers	\$ 1,066,950
New Harbor Bridge Support	\$ 3,240,514



Parks & Recreation FY 2021 CIP: \$13,073,775

PARKS & RECREATION FISCAL YEAR 2021 CIP PROGRAM SHORT-RANGE

	PARKS & RECREATION SHORT-RANGE CIP	As of April 2020	Funding Programed for FY 20-21	Funding Programed for FY 21-22	Funding Programed for FY 22-23	Short-Range FY21-23
Project #	Project Name	Encumbrances & Remaining Budget	Year 1	Year 2	Year 3	TOTALS
18166B	Broadmore Senior Center	246,290				-
18171A	Cole Park Piers		8,096,616			8,096,616
18166C	Ethel Eyerly Senior Center	246,285				-
18166D	Garden Senior Center	246,285				-
18166E	Greenwood Senior Center	246,285				-
18170A	Greenwood Sports Center		316,950	293,050		610,000
E15101	Harbor Bridge Replacement Mitigation and Support, Ph 1		3,240,514			3,240,514
18175A	Heritage Park		211,700	244,300		456,000
18167B	Joe Garza Recreation Center		152,665			152,665
18167C	Lindale Recreation Center		152,665			152,665
18166F	Lindale Senior Center	246,285				-
E15102	North Padre Island Beach Facility	1,047,800				-
18166G	Northwest Senior Center	246,285				-
18167D	Oak Park Recreation Center		152,665			152,665
18166H	Oveal Williams Senior Center	246,285				-
19046A	Packery Channel Dredging & Beach Nourishment	4,350,000				-
H17007	Packery Channel Harvey Repairs	5,022,590		8,100,000		8,100,000
18036A	Park System Playgrounds	750,000				-
18168A	Participation Park Projects		750,000			750,000
I	PARKS & RECREATION SHORT-RANGE CIP TOTAL:	12,894,390	13,073,775	8,637,350	-	21,711,125

PARKS & RECREATION AVAILABLE FUNDING	As of April 2020	Funding Programed for FY 20-21	Funding Programed for FY 21-22	Funding Programed for FY 22-23	Short-Range FY21-23
Revenue Source	Encumbrances & Remaining Budget	Year 1	Year 2	Year 3	TOTALS
Prior Bond	1,047,800	3,740,514			3,740,514
G.O. Bond 2018	2,474,000	2,739,811	537,350		3,277,161
Type A/B Sales Tax		5,200,000			5,200,000
Grant		143,450			143,450
Community Enrichment Funds		1,250,000			1,250,000
Tax Increment Financing District	9,372,590		8,100,000		8,100,000
PARKS & RECREATION FUNDING TOTAL:	12,894,390	13,073,775	8,637,350	-	21,711,125

City of Corpus Christi, Texas

Project # 18166B

Project Name Broadmoor Senior Center

TypeReconditioning-Asset LongevitUseful Life25 yearsCategoryBuilding Rehabilitation

Department Parks and Recreation Contact Park Director Priority 2 Critical- Asset Condition\longe



Status Active

Description

This project consists of updating the restrooms and sidewalk to ADA compliance. This renovation will include removing the existing glass block wall surrounding the restrooms and reconstructing to meet Texas Accessibility Standards. Additionally, the project will include demolition and replacement of sidewalk slope to meet ADA requirement. Complete service of HVAC systems to include, air handler, fan coil and condensing unit and replace gas water. Senior Center was recommended for a Mechanical Electrical Plumbing (MEP) project however; all the current air condensing units are in good condition and are halfway through their service life. Water heater was manufactured on 4/2010 and is near the end of its service life. The ADA updates and adaptations at the senior center will play a vital role to their health and lifestyle. Senior centers such as the Broadmoor center are centers conducive to learning, provide daily nutritional meals and assist our aging and disabled to stay active physically and mentally. In addition, the facilities provide a warm environment in the winter, cool in the summer. It also keeps seniors close to those who make up their social circle and enable them to do activities. The ADA adaptations and updated HVAC replacement are important because ultimately our goal is to strengthen their focus delivering the best possible services to our aging and disabled citizens.

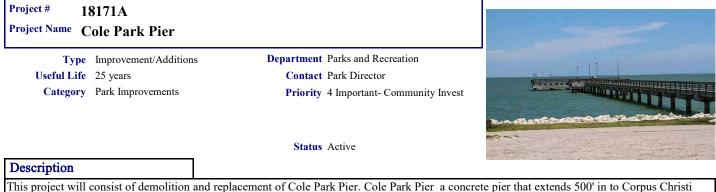
Justification

Mission Element 141 - To manage and maintain parks, beaches open spaces and recreational facilities for the community. Mission Element 142 - To provide recreational, social and cultural programs and activities.

Expenditures	2019	2020	2021	2022	2023	Total
Construction/Rehab		198,290				198,290
Testing		12,000				12,000
Design		20,000				20,000
Engineering Svc		11,850				11,850
Admin Reimbursement		4,150				4,150
Tota	l	246,290				246,290
Funding Sources	2019	2020	2021	2022	2023	Total
G.O. Bond 2018		246,290				246,290
Tota	ղ	246,290				246,290

Budget Impact/Other

City of Corpus Christi, Texas



Bay at 8' wide with a 75' X 20' platform at the end. It includes 2 fish cleaning stations and lighting.

Justification

Mission Element 141 - To manage and maintain parks, beaches, open spaces and recreational facilities for the community. Mission Element 142 - To provide recreational, social and cultural programs and activities. Various park playground equipment has exceeded its life expectancy and are requiring removal from the playgrounds. Replacement will provide continued recreation opportunities for the children of the community.

Expenditures	2019	2020	2021	2022	2023	Total
Construction/Rehab			7,443,450			7,443,450
Testing			300,000			300,000
Inspection			200,000			200,000
Engineering Svc			138,000			138,000
Admin Reimbursement			15,166			15,166
Total			8,096,616			8,096,616
Funding Sources	2019	2020	2021	2022	2023	Total
Community Enrichment Funds			1,250,000			1,250,000
G.O. Bond 2018			953,166			953,166
G.O. Bond Prior			500,000			500,000
Grant - Other			143,450			143,450
Type A/B Sales Tax			5,250,000			5,250,000
Tota	1		8,096,616			8,096,616

Budget Impact/Other

City of Corpus Christi, Texas

Project # 18166C

Project Name Ethel Eyerly Senior Center

TypeReconditioning-Asset LongevitUseful Life25 yearsCategoryBuilding Rehabilitation

Department Parks and Recreation Contact Park Director Priority 2 Critical- Asset Condition\longe

Status Active

Description

Schedule for immediate replacement of existing water heater with newer similar model. Air Cooled Condensing Unit hail guards need to be purchased and replaced. Contractor shall furnish all labor, materials, paint tools, equipment, transportation, and supplies necessary to install a new electric 20 gallon tank electric water heater. The Contractor shall disconnect and dispose of the current water heater. The Contractor shall include within their bids all fees and disposal costs associated with the disposal. This includes any adjustments needed with existing electrical, cold water and hot water lines to match up with newly installed water heater. The Contractor shall also install new pans and tubing under water heater if required by city or county codes. Contractor shall not reuse existing pans, flex pipes or vents. Contractor shall furnish and install hail guard panels for 4 air condensing units.

Justification

Mission Element 141 - To manage and maintain parks, beaches open spaces and recreational facilities for the community. Mission Element 142 - To provide recreational, social and cultural programs and activities. The water heater was manufactured in 1994 and has exceeded its service life. Air condensing units are only 4 years old and still have 10-15 years of service life left. All four units are missing hail guards and need to be replaced so the coils are not damaged.

Expenditures	2019	2020	2021	2022	2023	Total
Construction/Rehab		198,285				198,285
Testing		12,000				12,000
Design		20,000				20,000
Engineering Svc		11,850				11,850
Admin Reimbursement		4,150				4,150
Tota	վ	246,285				246,285
Funding Sources	2019	2020	2021	2022	2023	Total
G.O. Bond 2018		246,285				246,285
Tot	al	246,285				246,285

Budget Impact/Other

City of Corpus Christi, Texas

Project # 18166D Project Name Garden Senior Center Type Reconditioning-Asset Longevit Department Parks and Recreation Useful Life 25 years Contact Park Director Category Building Rehabilitation Priority 2 Critical- Asset Condition\longe

Status Active

Description

This project will consist of removal and replacement of asphalt in parking lot. There are also sections of the concrete curb and gutter that is broken and needs to be replaced. The 17-year-old roof has damage and will be replaced including roofing underlayment, flashing, and miscellaneous vents and stacks. The exterior siding, fascia, and roof line trim work is in good condition and will be painted. Courtyard windows are deteriorated and will be repaired or replaced as needed. Exterior doors will be repaired as needed. AHU 6 is 19 years old and will be replaced.

Justification

Mission Element 141 - To manage and maintain parks, beaches open spaces and recreational facilities for the community. Mission Element 142 - To provide recreational, social and cultural programs and activities.

Expenditures	2019	2020	2021	2022	2023	Total
Construction/Rehab		198,285				198,285
Testing		12,000				12,000
Design		20,000				20,000
Engineering Svc		11,850				11,850
Admin Reimbursement		4,150				4,150
Tota	ıl	246,285				246,285
Funding Sources	2019	2020	2021	2022	2023	Total
G.O. Bond 2018		246,285				246,285
Tot	al	246,285				246,28

Budget Impact/Other

City of Corpus Christi, Texas



The existing asphalt pavement will be completely removed and replaced with either new asphalt or concrete per design. A section of the concrete curb and gutter that are misaligned or broken and will be repaired or replaced. Three (3) of the four (4) AC Units are past their useable life and will be replaced. Additional electrical components were missing and need to be replaced. Additional minor repairs will be done to facility.

Justification

Mission Element 141 - To manage and maintain parks, beaches open spaces and recreational facilities for the community. Mission Element 142 - To provide recreational, social and cultural programs and activities.

Expenditures	2019	2020	2021	2022	2023	Total
Construction/Rehab		198,285				198,285
Testing		12,000				12,000
Design		20,000				20,000
Engineering Svc		11,850				11,850
Admin Reimbursement		4,150				4,150
Total		246,285				246,285
Funding Sources	2019	2020	2021	2022	2023	Total
G.O. Bond 2018		246,285				246,285
Tota	1	246,285				246,285

Budget Impact/Other

City of Corpus Christi, Texas

Project # 18170A Project Name Greenwood Sports Center Type Improvement/Additions Department Useful Life 25 years Contact Zategory Park Improvements Priority Status Active

while shielding non-playing areas from light spill. This is a continuation of previous bond programs sport field lighting replacements.

Justification

Mission Element 141 - To manage and maintain parks, beaches open spaces and recreational facilities for the community. Mission Element 142 - To provide recreational, social and cultural programs and activities. The current lighting system is out-dated and is not providing sufficient levels of lighting.

Expenditures	2019	2020	2021	2022	2023	Total
Construction/Rehab			250,350	268,350		518,700
Testing			10,000	10,000		20,000
Design			42,000			42,000
Engineering Svc			12,400	12,400		24,800
Admin Reimbursement			2,200	2,300		4,500
Tota	l		316,950	293,050		610,000
Funding Sources	2019	2020	2021	2022	2023	Total
G.O. Bond 2018			316,950	293,050		610,000
Tota	ป		316.950	293,050		610,000

Budget Impact/Other

City of Corpus Christi, Texas

Project # E15101 Project Name Harbor Bridge Mitigation & Support Projects Ph 1 **Department** Parks and Recreation Type Improvement/Additions Useful Life 10 years Contact Park Director Category Park Improvements Priority 2 Critical- Asset Condition\longe Status Active Description Project will construct first phase of Parks and Recreation work required to mitigate initial phases of new Harbor Bridge project. Justification Consistency with Comprehensive Plan; Policy Statements pp. 48-50; Parks Open Space Master Plan No operational impact will be generated by project, but existing parks will be upgraded and incorporated into new bridge construction plans. **Expenditures** 2019 2020 2021 2022 2023 Total Construction/Rehab 2,190,514 2,190,514 Testing 79,500 79,500 Inspection 305,200 305,200 Design 297,300 297,300 Contingency 280,000 280,000 Engineering Svc 48,000 48,000 Admin Reimbursement 40,000 40,000 3,240,514 3,240,514 Total **Funding Sources** 2019 2020 2021 2022 2023 Total G.O. Bond 2014 3,240,514 3,240,514 3,240,514 3,240,514 Total **Budget Impact/Other**

No operational impact will be generated by project.

City of Corpus Christi, Texas

Project # 18175A Project Name Heritage Park

TypeReconditioning-Asset LongevitUseful Life25 yearsCategoryPark Improvements

 Department
 Parks and Recreation

 Contact
 Park Director

 Priority
 2 Critical- Asset Condition\longe



Status Active

Description

This project will consist of interior and exterior repairs to the Galvan, Sidbury and Guggenheim houses. These repairs will be determined by an evaluation of each structure to see what is needed to improve these facilities to be occupied by the Park and Recreation Director's office personnel. Improvements may include but not limited to carpeting, painting, flooring and vapor barrier. Replacement of ADA ramp, steps, deck boards, and deck railing at public entrance. Replacement of rotted wood on eave at rear steps. Replacement of all windows except for the decorative windows. Replacement of rotted wood on balconies. Perform HVAC duct cleaning. Carefully remove first and second floor interior wood flooring. Install subfloor (plywood) and reapply original wood flooring. Replacement of water heater. Replacement of cedar shingle roof. Install open cell spray foam insulation on underside of roof in attic and on underside of first floor. Paint exterior of buildings.

Justification

Mission Element 141 - To manage and maintain parks, beaches open spaces and recreational facilities for the community. Mission Element 142 - To provide recreational, social and cultural programs and activities.

Expenditures	2019	2020	2021	2022	2023	Total
Construction/Rehab			200,000	206,200		406,200
Testing			5,000	6,400		11,400
Design				22,800		22,800
Engineering Svc			4,200	6,200		10,400
Admin Reimbursement			2,500	2,700		5,200
Tota	.1		211,700	244,300		456,000
Funding Sources	2019	2020	2021	2022	2023	Total
G.O. Bond 2018			211,700	244,300		456,000
Tot	al		211,700	244,300		456,000

Budget Impact/Other

City of Corpus Christi, Texas

Project # 18167B

Project Name Joe Garza Recreation Center

TypeReconditioning-Asset LongevitUseful Life25 yearsCategoryBuilding Rehabilitation

Department Parks and Recreation Contact Park Director Priority 2 Critical- Asset Condition\longe



Status Active

Description

This project will consist of installation and modification of equipment and property improvements to meet ADA requirements; such as installation of grab bars, lowering hand dryer and towel dispenser. Door will be repaired or replaced to enable easy accessibility and exit. Water cooler will be moved so it does not impede walkway. Fire alarm will be replaced. Three parking spaces will be reconditioned to meet ADA guidelines. The nutrition office entrance will be modified to meet ADA requirements. Sidewalks, paths and walkways will be repaired to allow for clear, easy access and exit and will meet ADA standards. Broken conduit and exposed wires on the roof will be repaired.

Justification

Mission Element 141 - To manage and maintain parks, beaches open spaces and recreational facilities for the community. Mission Element 142 - To provide recreational, social and cultural programs and activities.

Expenditures	2019	2020	2021	2022	2023	Total
Construction/Rehab			127,865			127,865
Testing			5,100			5,100
Design			12,200			12,200
Engineering Svc			5,000			5,000
Admin Reimbursement			2,500			2,500
Tota	ul		152,665			152,665
Funding Sources	2019	2020	2021	2022	2023	Total
G.O. Bond 2018			152,665			152,665
Tot	a1		152,665			152,66

Budget Impact/Other

City of Corpus Christi, Texas

Project # 18167C Project Name Lindale Recreation Center Type Reconditioning-Asset Longevit Department Parks and Recreation Useful Life 25 years Contact Park Director Category Building Rehabilitation Priority Status Active

Grab bars, mirrors and other bathroom amenities will be added or moved to meet ADA standards. Handicap parking area will be corrected to meet ADA guidelines and a sign will be added. The Air Handling Unit (AHU) #4 was manufactured in 1988 and is 15 years past its service life of 15 years. This unit will be replaced. Some of the receptacles inside the building need to be replaced with GFCI receptacles. Additional repairs and replacements will be completed as warranted during project for safety and the useful life of the center.

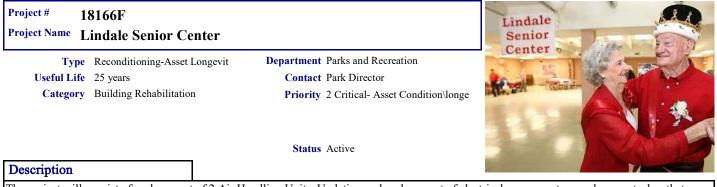
Justification

Mission Element 141 - To manage and maintain parks, beaches open spaces and recreational facilities for the community. Mission Element 142 - To provide recreational, social and cultural programs and activities.

Expenditures	2019	2020	2021	2022	2023	Total
Construction/Rehab			127,865			127,865
Testing			5,100			5,100
Design			12,200			12,200
Engineering Svc			5,000			5,000
Admin Reimbursement			2,500			2,500
Totz	մ		152,665			152,665
Funding Sources	2019	2020	2021	2022	2023	Total
G.O. Bond 2018			152,665			152,665
Tot	al		152,665			152,665

Budget Impact/Other

City of Corpus Christi, Texas



The project will consist of replacement of 2 Air Handling Units. Updating and replacement of electrical components, panels, receptacles, that are non-functional or signs of oxidation/wear. Currently the HVAC does not have GFCI protection, new units and electrical will be upgrade to incorporate GFCI receptacle, where it is required. Additional GFCI receptacles near the basin in the restrooms will be installed. Additional minor repairs and updating will be done as warranted.

Justification

Mission Element 141 - To manage and maintain parks, beaches open spaces and recreational facilities for the community. Mission Element 142 - To provide recreational, social and cultural programs and activities.

Expenditures	2019	2020	2021	2022	2023	Total
Construction/Rehab		198,285				198,285
Testing		12,000				12,000
Design		20,000				20,000
Engineering Svc		11,850				11,850
Admin Reimbursement		4,150				4,150
Total		246,285				246,285
Funding Sources	2019	2020	2021	2022	2023	Total
G.O. Bond 2018		246,285				246,285
Tota	1	246,285				246,285

Budget Impact/Other

City of Corpus Christi, Texas

Project # E15102 Project Name North Padre Island Beach Facility Type Improvement/Additions Department Parks and Recreation Useful Life 25 years Contact Park Director Category Park Improvements Priority 5 Needed- Deficient Services Status Active Description This project will construct a Parks Beach Maintenance Facility south of Packery Channel on City-owned property.

Justification

Consistency with Comprehensive Plan; Policy Statements pp. 48-50; Parks Open Space Master Plan. This facility will be used to stage equipment and staff who provide maintenance and lifeguarding services to gulf beach.

Expenditures		2019	2020	2021	2022	2023	Total
Construction/Rehab			874,700				874,700
Testing		62,200					62,200
Inspection			73,100				73,100
Design		90,000	20,000				110,000
Contingency			80,000				80,000
	Total	152,200	1,047,800				1,200,000
Funding Sources		2019	2020	2021	2022	2023	Total
G.O. Bond 2014		152,200	1,047,800				1,200,000
	Total	152,200	1,047,800				1,200,000

Budget Impact/Other

Upon completion of project staffing and operational costs for facility will be funded by existing Hotel Occupancy Tax (HOT) Funds.

City of Corpus Christi, Texas

Project #18166GProject NameNorthwest Senior Center

TypeReconditioning-Asset LongevitUseful Life25 yearsCategoryBuilding Rehabilitation

Department Parks and Recreation Contact Park Director Priority 2 Critical- Asset Condition\longe

Status Active



Description

The project will address the major issue as follows: There is not an accessible route from the public sidewalk to the front entry. A clear route paved path will be installed to enable an easy direct access. This ramp and sidewalk are part of accessible route from secondary ADA parking area to main entrance, this route will be updated as needed. The gutter is detached from facia. Gutter will be re-attached or replaced as needed. Facia will be painted. Patio gate will be repair or replaced. GFCI outlets will be installed where needed; for example, countertop outlet in recreation room. Fire Alarm will be replaced. An ADA drinking fountain that is wheelchair accessible will be installed. Other ADA compliant and needed items will be installed for example a sink. The dumpster enclosure will be repair or replaced as required by City Ordinance. Tempered glass will be installed where needed as per Life Safety standards, consistent danger or hazardous recommendations.

Justification

Mission Element 141 - To manage and maintain parks, beaches open spaces and recreational facilities for the community. Mission Element 142 - To provide recreational, social and cultural programs and activities. The continued use of inadequate facilities will continue to impair the growth of participation and use of facilities.

Expenditures	2019	2020	2021	2022	2023	Total
Construction/Rehab		198,285				198,285
Testing		12,000				12,000
Design		20,000				20,000
Engineering Svc		11,850				11,850
Admin Reimbursement		4,150				4,150
Tot	al	246,285				246,285
Funding Sources	2019	2020	2021	2022	2023	Total
G.O. Bond 2018		246,285				246,285
Tot	al	246,285				246,285

Budget Impact/Other

City of Corpus Christi, Texas

Project # 18167D

Project Name Oak Park Recreation Center

TypeReconditioning-Asset LongevitUseful Life25 yearsCategoryBuilding Rehabilitation

Department Parks and Recreation Contact Park Director Priority 2 Critical- Asset Condition\longe

Status Active



Description

This project will consist of grab bars being installed in a horizontal position, as required by ADA requirements. The hand dryer will be moved to meet ADA requirements. The towel dispenser will be lowered to meet requirements. Door will be repaired or replaced to enable easy access and exit. Water cooler will be moved so it does not impede walkway. Fire alarm will be replaced. Three parking spaces will be reconditioned to meet ADA guidelines. The nutrition office entrance will be modified to meet ADA requirements. Sidewalks, paths and walkways will be repaired to allow for clear, easy access and exit and will meet ADA standards. Other repairs will be completed for safety and useful life of the facility.

Justification

Mission Element 141 - To manage and maintain parks, beaches open spaces and recreational facilities for the community. Mission Element 142 - To provide recreational, social and cultural programs and activities.

Expenditures	2019	2020	2021	2022	2023	Total
Construction/Rehab			127,865			127,865
Testing			5,100			5,100
Design			12,200			12,200
Engineering Svc			5,000			5,000
Admin Reimbursement			2,500			2,500
Tota	al		152,665			152,665
Funding Sources	2019	2020	2021	2022	2023	Total
G.O. Bond 2018			152,665			152,665
Tot	tal		152,665			152,665

Budget Impact/Other

City of Corpus Christi, Texas

Project # 18166H



Description

This project consists of a complete replacement of metal roof. Repair, replace and install gutters/downspouts around the entire facility. Repair or replace metal soffit panels on the exterior building. Replacement of all hollow metal window frames with new impact rated aluminum storefront window systems. Replace multiple exterior doors with new impact rated aluminum storefront systems. Install security fence to help protect the building and the mechanical units. Install High Density Polyethylene (HDPE) Partitions with stainless steel hardware for longevity to both male and female restrooms. Install a dumpster enclosure on the surround dumpster.

Justification

Mission Element 141 - To manage and maintain parks, beaches open spaces and recreational facilities for the community. Mission Element 142 - To provide recreational, social and cultural programs and activities.

Expenditures	2019	2020	2021	2022	2023	Total
Construction/Rehab		198,285				198,285
Testing		11,850				11,850
Design		20,000				20,000
Engineering Svc		12,000				12,000
Admin Reimbursement		4,150				4,150
Total	L	246,285				246,285
Funding Sources	2019	2020	2021	2022	2023	Total
G.O. Bond 2018		246,285				246,285
Tota	1	246,285				246,285

Budget Impact/Other

City of Corpus Christi, Texas

Project # 19046A Project Name Packery Channel Dredging & Beach Nourishment Department Parks and Recreation Type Reconditioning-Asset Longevit Useful Life 25 years Contact Park Director Category Site Improvements Priority 2 Critical- Asset Condition\longe Status Active Description The project consists of dredging beach quality material from within Packery Channel and placement of the dredged material as beach nourishment along the Gulf shoreline. Dredging schedule to be determined by results of annual study of channel. Justification Mission Element 141 - To manage and maintain parks, beaches open spaces and recreational facilities for the community. **Expenditures** 2019 2020 2021 2022 2023 Total Construction/Rehab 4,000,000 4,000,000 Inspection 40,000 40,000 Design 300,000 300,000 Engineering Svc 10,000 10,000 4,350,000 4,350,000 Total **Funding Sources** 2019 2020 2021 2022 2023 Total Tax Increment Finance District 4,350,000 4,350,000 4,350,000 4,350,000 Total **Budget Impact/Other**

City of Corpus Christi, Texas

Project # H17007 Project Name Packery Channel Improvements, Harvey Repairs Type Improvement/Additions Department Parks and Recreation Useful Life 25 years Contact Park Director Category Park Improvements Priority 2 Critical- Asset Condition\longe



Description

Hurricane Harvey tidal influences resulted in significant damage to Packery Channel and undermining of structures along channel. Preliminary investigations indicate displaced armor stone blocks along inner portion of jetties. Channel bank protection along inner portion of jetties needs to be repaired or replaced. Damaged walkways and storm drain outfalls will also be repaired. Permitting with United States Army Corps of Engineers will be required.

Status Active

Justification

Consistency with Comprehensive Plan; Policy Statements pp. 48-50; Parks Open Space Master Plan. Mission Element 141 - To manage and maintain parks, beaches open spaces and recreational facilities for the community. Mission Element 142 - To provide recreational, social and cultural programs and activities.

Expenditures	2019	2020	2021	2022	2023	Total
Construction/Rehab	80,000	5,022,590		8,100,000		13,202,590
Inspection	1,170					1,170
Total	81,170	5,022,590		8,100,000		13,203,760
Funding Sources	2019	2020	2021	2022	2023	Total
Funding Sources Tax Increment Finance District	2019 81,170	2020 5,022,590	2021	2022 8,100,000	2023	Total 13,203,760

Budget Impact/Other

No operational impact will be generated by project, but existing parks will be upgraded and incorporated into new bridge construction plans.

City of Corpus Christi, Texas

_	8036A Park System Play	grounds	
Туре	Improvement/Addition	s Department Parks and Recreation	SAME SAME
Useful Life	25 years	Contact Park Director	
Category	Park Improvements	Priority 4 Important- Community Invest	
		Status Active	
Description			
		d through the city; focus will be made on safety and well be the end of their useful life.	ing issues first, followed with upgrading used /

Justification

Mission Element 141 - To manage and maintain parks, beaches open spaces and recreational facilities for the community. Mission Element 142 - To provide recreational, social and cultural programs and activities.

Expenditures	2019	2020	2021	2022	2023	Total
Construction/Rehab		615,400				615,400
Testing		37,000				37,000
Design		45,200				45,200
Engineering Svc		35,200				35,200
Admin Reimbursement		17,200				17,200
Total		750,000				750,000
Funding Sources	2019	2020	2021	2022	2023	Total
G.O. Bond 2018		750,000				750,000
Tota	.1	750,000				750,000

Budget Impact/Other

City of Corpus Christi, Texas

Project # 18168A Project Name Participation Park Projects Department Parks and Recreation Type Improvement/Additions Useful Life 25 years Contact Park Director Category Park Improvements Priority 4 Important- Community Invest Status Active Description Matching funds to leverage State, Federal and private grant funding for parks, trails and other facility development initiatives. The current project scheduled is Schannon Hike and Bike Trail. Justification Mission Element 141 - To manage and maintain parks, beaches open spaces and recreational facilities for the community. Mission Element 142 -To provide recreational, social and cultural programs and activities. **Expenditures** 2019 2020 2021 2022 2023 Total Planning 52,200 52,200 Construction/Rehab 611,500 611,500 Testing 35,500 35,500 Engineering Svc 35,000 35,000 Admin Reimbursement 15,800 15,800 750,000 750,000 Total **Funding Sources** 2019 2020 2021 2022 2023 Total G.O. Bond 2018 750,000 750,000 750,000 Total 750,000

Budget Impact/Other

PARKS AND RECREATION FISCAL YEAR 2021 CIP PROGRAM LONG-RANGE

PA	RKS AND RECREATION LONG-RANGE CIP	FY 23-24	FY 24-25	FY 25-26	FY 26-27	FY 27-28	FY 28-29	FY 29-30	Long-Range FY 24-30
SEQ	Project Name	Year 4	Year 5	Year 6	Year 7	Year 8	Year 9	Year 10	TOTALS
LR 1	Wetland Nature Park at North Beach	2,500,000							2,500,000
	t would include the acquisition of land and the creatio t the local nature and animal life.	n of a wetland n	ature park in the	e North Beach ar	ea. This park wo	ould be similar to	o the OSO park; th	ne community co	uld come and
LR 2	Splash Pads	465,600							465,600
This projec	t is to plan and design a splash pad plan; and to begin	n with a trial sm	all splash pad at	a community pa	ark.				
LR 3	Al Kruze Tennis Center Improvements	442,620							442,620
Upgrade ir	terior of the Lobby, Pro Shop, Locker Rooms, and LED	lighting for the	tennis courts. T	he facility is leas	sed and is outdat	ed.			
LR 4	Botsford Park	1,250,000							1,250,000
Improve B the playro	otsford Park by constructing a new parking lot, regrad and.		ing sports fields,	replacing irrigat	tion, replacing ex	kisting lighitng a	nd installing addito	onal lighting with	
LR 5	Covered Basketball Courts Multi Location	976,000							976,000
shade stru	uses on community parks, project targets will be impr cture and basketball court, Parks receiving improvem iddridge and other community parks with the Park Ma	ents include but							
LR 6	Evelyn Price Park Improvements	500,000							500,000
	y with Comprehensive Plan; Policy Statements pp. 48 r the community. Mission Element 142 - To provide re					anage and main	tain parks, beache	es open spaces a	nd recreational
LR 7	Park Ammenity Improvements	1,500,000							1,500,000
items as s Garcia/Sal	uses on community parks, project targets will be irriga nade structures, landscaped trails, dog parks, skate pa nas, Billish, Parker Parks, Price, La Retama, Artesia, E result of this process, multiple construction contracts	arks, and parking Doddridge and of	g improvements. ther community	Parks receiving	improvements in	nclude but not lin	mited to: West Gu	th, Bill Witt/Oso	Creek, Hector P.
LR 8	Tourist District and Facilities		1,019,500						1,019,500
This projec	t is to add and develop additional tourist attractions in	n the downtown	/marina area. P	ossible enhancer	ment would be b	oardwalk with sl	nops, and entertain	nment.	-
LR 9	OSO Bay Phase III		1,577,000						1,577,000
This is the	final phase to enhance the OSO Bay park.								
LR 10	Hike & Bike Trails Improvements		750,000		750,000		750,000		2,250,000
This projec	t is an on-going maintenance, upgrade and enhancem	nents to our hike	and bike trails v	within the city.					
LR 11	Community and Major Investment Park Development and Improvements (Community Enrichment/Bond)			1,500,000	3,500,000		2,500,000		7,500,000
Project wil	include major renovation and enhancements to the p	arks to add com	munity value.						-
LR 12	Ocean Drive Parks Improvements			750,000	1,750,000		2,500,000		5,000,000
This projec	t is to update and enhance Ocean Drive Parks. These	e parks are the f	irst impression fo		_,		_//		-//
LR 13	Golf Courses Improvements			600,000	1,400,000		3,000,000		5,000,000
This projec	t will consist of updating and enhancements to the go	If courses as ne	eded.						
LR 14	Heritage Park Improvements			300,000	700,000		1,500,000		2,500,000
This projec	t will consist of updating interior and exterior of the C	Galvan, Sidbury	and Guggenheim	houses.					
LR 15	Neighborhood Park Improvements (Community Enrichment)			300,000	700,000		1,000,000		2,000,000
This projec	t is an on-going renewal and enhancement to the par	ks and review th	ne community ne	eds within these	neighborhoods.				

PARKS AND RECREATION LONG-RANGE CIP	FY 23-24	FY 24-25	FY 25-26	FY 26-27	FY 27-28	FY 28-29	FY 29-30	Long-Range FY 24-30
SEQ Project Name	Year 4	Year 5	Year 6	Year 7	Year 8	Year 9	Year 10	TOTALS
LR 16 JFK Boat Ramps (Billings and Clems Marina Parking Lot, Phase III)				1,000,000				1,000,000
To update and rehab the JFK Boat Ramp, parking lot and other a	ammenities.							
LR 17 Sports Field Improvements					500,000			500,000
Project will be to update, rehab and enhance the sports fields w	ithin the city.				,			
LR 18 Pool Facilities Improvements					500,000			500,000
The project will consist of rehab and enhancements to our pool	facilities.							
LR 19 Senior Center Improvements						2,500,000		2,500,000
Project will consist of enhancements to our senior centers as new	eded.							
LR 20 Recreation Centers Improvements						2,500,000		2,500,000
This project will be an on-going upgrade and rehabilitation of ou	r recreation cent	ers.				_,,		_,,
LR 21 Demitt Pier Lighting and Decking Renovation							2,000,000	2,000,000
This project would enhance and renovate the decking and Demi	tt Pier.							
PARKS & RECREATION LONG-RANGE CIP TOTAL:	7,634,220	3,346,500	3,450,000	9,800,000	1,000,000	16,250,000	2,000,000	43,480,720



City of Corpus Christi, Texas

PUBLIC FACILITIES CIP

Obligation to the Future





CITY OF CORPUS CHRISTI PUBLIC FACILITIES PROGRAM

The Public Facilities FY 2020-2021 Capital Improvement Program will focus on three main groups: Libraries and other administrative city facilities, Museums and the American Bank Center.

The first group of projects will focus on libraries and other administrative city facilities; improvements include infrastructure repairs to city-owned facilities located throughout the City and library projects approve in Bond 2018 that include multiple roof repairs and infrastructure replacements.

The second group of projects will focus on improvements to both the Art Museum and the Museum of Science and History. Repairs will include elevator replacement and refurbishment, as well as electrical and mechanical repairs.

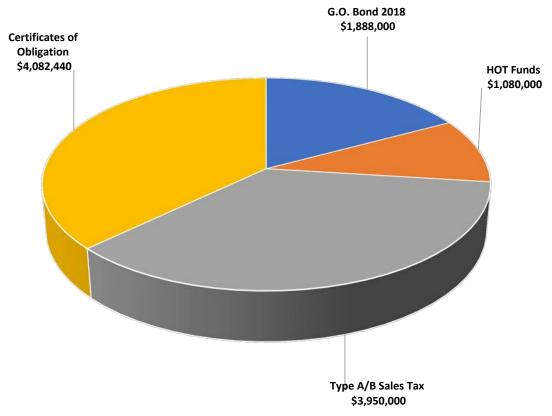
The third group consists of projects that incorporates multiple improvements and upgrades to the American Bank Center. These projects consist of security system enhancements, energy management system improvements, electrical equipment repairs and replacements, HVAC repairs, audio visual system enhancements, and other projects designed to improve the experience visitors have at the American Bank Center.

The Public Facilities Long-Range Program continues to identify improvements to cityowned facilities to address aging infrastructure, increase energy efficiency and modernize existing technology.

PUBLIC FACILITIES

	YEAR ONE (2020 -2021	-	'EAR TWO 2021 -2022	 EAR THREE 2022- 2023
TOTAL PROGRAMMED EXPENDITURES	\$ 11,000,440	\$	5,299,000	\$ 5,500,000
FUNDING				
G.O. Bond 2018	\$ 1,888,000	\$	649,000	
HOT Funds	\$ 1,080,000	\$	1,000,000	\$ 600,000
Type A/B Sales Tax	\$ 3,950,000	\$	3,650,000	\$ 2,900,000
Certificates of Obligation	\$ 4,082,440			\$ 2,000,000
TOTAL PROGRAMMED FUNDS:	\$ 11,000,440	\$	5,299,000	\$ 5,500,000

Public Facilities FY 2021 CIP: \$11,000,440

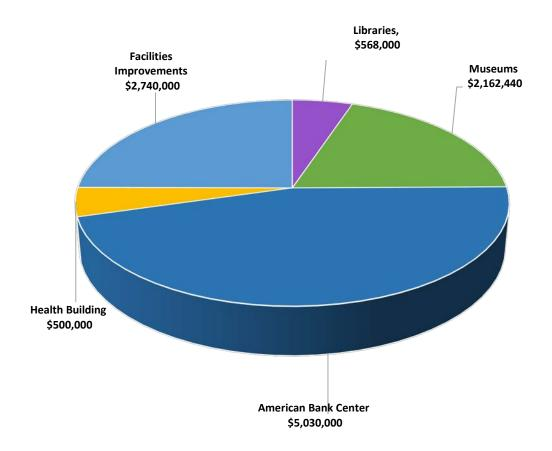


PUBLIC FACILITIES

FY 2021 CIP EXPENDITURES BY PROJECT TYPE

Libraries	\$ 568,000
Museums	\$ 2,162,440
American Bank Center	\$ 5,030,000
Health Building	\$ 500,000
Facilities Improvements	\$ 2,740,000
TOTAL PROGRAMMED FUNDS:	\$ 11,000,440

Public Facilities FY 2021 CIP: \$11,000,440



	PUBLIC FACILITIES SHORT-RANGE CIP	As of April 2020	Funding Programed for FY 20-21	Funding Programed for FY 21-22	Funding Programed for FY 22-23	Short-Range FY21-23
Project #	Project Name	Encumbrances & Remaining Budget	Year 1	Year 2	Year 3	TOTALS
21015	American Bank Ctr - Audio Visio Enhancements PH3		400,000	400,000	400,000	1,200,000
21014	American Bank Ctr - Basketball Court		200,000			200,000
21012	American Bank Ctr - Carpet Replacement		550,000			550,000
21013	American Bank Ctr - City Terrace, Suite, and Suite Concourse Enhancements		2,400,000			2,400,000
21016	American Bank Ctr - Concession, Production Equipment		400,000	400,000	400,000	1,200,000
22015	American Bank Ctr - Concourse Enhancements (1st Floor)			2,500,000		2,500,000
21018	American Bank Ctr - Energy Management Enhancements PH3		380,000	600,000		980,000
20040A	American Bank Ctr - Kitchen Equipment		150,000	100,000	100,000	350,000
20039A	American Bank Ctr - Locker Room Upgrade & Storage	2,500,000				-
20055A	American Bank Ctr - Marquee with Video Board	225,000	200,000			200,000
23001	American Bank Ctr - Parking Lot Improvements				2,500,000	2,500,000
21017	American Bank Ctr - Security Enhancements PH3		350,000	450,000		800,000
22001	American Bank Ctr - Selena 3rd & 4th Floor Enhancements			200,000	100,000	300,000
21022	City Hall 1st Floor Renovation		125,000			125,000
20240	City Hall 6th Floor Conference Room		480,000			480,000
21023	City Hall Fencing and Gates		135,000			135,000
20052A	Facility Improvements Various		2,000,000		2,000,000	4,000,000
18172C	La Retama Roof Replacement	2,039,900				-
18173	Museum of Science and History - Bond 2018		820,000			820,000
21019	Museum of Science and History - Cooling & Heating		1,342,440			1,342,440
18172	Neyland/Garcia/Hopkins/McDonald Library Improvements	286,014	568,000			568,000
18181	Public Health Building Improvements		500,000	649,000		1,149,000
	PUBLIC FACILITIES SHORT-RANGE CIP TOTAL:	5,050,914	11,000,440	5,299,000	5,500,000	21,799,440

PUBLIC FACILITIES FUNDING	As of April 2020	Funding Programed for FY 20-21	Funding Programed for FY 21-22	Funding Programed for FY 22-23	Short-Range FY21-23
Revenue Source	Encumbrances & Remaining Budget	Year 1	Year 2	Year 3	TOTALS
Certificates of Obligation		4,082,440		2,000,000	6,082,440
G.O. Bond 2012	702,921				-
G.O. Bond 2018	1,622,993	1,888,000	649,000		2,537,000
HOT Funds	225,000	1,080,000	1,000,000	600,000	2,680,000
Type A/B Sales Tax	2,500,000	3,950,000	3,650,000	2,900,000	10,500,000
PUBLIC FACILITIES FUNDING TOTAL:	5,050,914	11,000,440	5,299,000	5,500,000	21,799,440

PUBLIC FACILITIES FISCAL YEAR 2021 CIP PROGRAM SHORT-RANGE

City of Corpus Christi, Texas

Project # 21015

Type Equipment	Depa	rtment Public Fa	acilities			
Useful Life 10 years			rector of Facilities		Cita Com	T
Category Capital Equipment/Sy	ystem P	'riority 5 Needed	1- Deficient Service	es	444	and the second
		Status Active				
escription	7					
ustification ontinued enhancements are necessar	ry to maintain relevan	ice and improve	patron experience	ce.		
	ry to maintain relevan	ice and improve	patron experien	ce.		
ontinued enhancements are necessar					2023	Total
	ry to maintain relevan 2019	nce and improve	2021 200.000	2022	2023 200.000	Total 600,000
ntinued enhancements are necessar			2021			Total 600,000 600,000
entinued enhancements are necessar Expenditures Construction/Rehab Capital Equipment			2021 200,000	2022 200,000	200,000	600,000
Expenditures Construction/Rehab Capital Equipment	2019 Total		2021 200,000 200,000	2022 200,000 200,000	200,000 200,000	600,000 600,000
entinued enhancements are necessar Expenditures Construction/Rehab Capital Equipment	2019	2020	2021 200,000 200,000 400,000	2022 200,000 200,000 400,000	200,000 200,000 400,000	600,000 600,000 1,200,000
Expenditures Construction/Rehab Capital Equipment Funding Sources	2019 Total	2020	2021 200,000 200,000 400,000	2022 200,000 200,000 400,000 2022	200,000 200,000 400,000 2023	600,000 600,000 1,200,000 Total
Expenditures Construction/Rehab Capital Equipment Funding Sources Hot Funds	2019 Total	2020	2021 200,000 200,000 400,000 2021	2022 200,000 200,000 400,000 2022 200,000	200,000 200,000 400,000 2023 200,000	600,000 600,000 1,200,000 Total 600,000
Expenditures Construction/Rehab Capital Equipment Funding Sources Hot Funds	2019 Total 2019	2020	2021 200,000 200,000 400,000 2021 400,000	2022 200,000 200,000 400,000 2022 200,000 200,000	200,000 200,000 400,000 2023 200,000 200,000	600,000 600,000 1,200,000 Total 600,000 600,000

City of Corpus Christi, Texas

oject #	21014						87			
oject Name	ABC -Basketba	ll Courts					Golsiand	lers.com	6	Go_Islande
Useful Li	pe Reconditioning-Assife 25 yearsry Building Rehabilita	-	Contact		lities tor of Facilities Asset Conditior		SLANDERS		TEXAS A&M BPUS CHRISTI	
			Status	Active				AAM UNIV	ERSITY-CORI	PUS CHRIS
Description										
ill ensure pro	oper maintenance and	repairs of the c		the potenti						
urrently the b	n baskeball courts are in	n disrepair and r	need to be upg	graded to all	ow for better					
ill ensure pro	n baskeball courts are in Expenditures		need to be upg		ow for better		ırface.	2023	Total	
Ustification Currently the b	n baskeball courts are in Expenditures onstruction/Rehab	n disrepair and r	need to be upg	graded to all	ow for better 2021 180,000	playing su	ırface.		Total 180,000	
Ustification Eurrently the b	n baskeball courts are in Expenditures	n disrepair and r	need to be upg	graded to all	ow for better 2021 180,000 20,000	playing su	ırface.		Total 180,000 20,000)
Ustification Currently the b	n baskeball courts are in Expenditures onstruction/Rehab	n disrepair and r	need to be upg	graded to all	ow for better 2021 180,000	playing su	ırface.		Total 180,000)
Ustification	n baskeball courts are in Expenditures onstruction/Rehab	n disrepair and r 20 Total	need to be upg	graded to all	ow for better 2021 180,000 20,000	playing su	ırface.		Total 180,000 20,000)))
Justification Currently the b Ex Co Co F	n baskeball courts are in Expenditures onstruction/Rehab ontingency	n disrepair and r 20 Total	need to be upg	graded to all 020	ow for better 2021 180,000 20,000 200,000	playing su 2022	ırface.	2023	Total 180,000 20,000 200,000)))

City of Corpus Christi, Texas

Project # 21012 Project Name ABC -	Carpet Replacem	ent						1 1
Type Impro	vement/Additions	Depar	r tment Public Fa	acilities			1	E
Useful Life 25 year	urs	С	ontact ABC-Dir	ector of Facilities		and the second s		
Category Buildi	ng Addition	P	riority 2 Critica	l- Asset Condition	n\longe			
			Status Active					
Description						and the second s		
	and longevity.							
		2019	2020	2021	2022	2023	Total	
Dn-going maintenance	ures	2019	2020	2021 550,000	2022	2023	Total 550,000	
Dn-going maintenance	ures	2019	2020		2022	2023		
Dn-going maintenance of Expenditu Constructio	ures n/Rehab Total	2019	2020	550,000	2022	2023	550,000	
On-going maintenance	ures n/Rehab Total Sources			550,000 550,000			550,000 550,000	
Constructio	ures n/Rehab Total Sources			550,000 550,000 2021			550,000 550,000 Total	

City of Corpus Christi, Texas

Project # 21013

Project Name ABC- City Terrace, Suite, and Suite Concourse Enhancements

TypeImprovement/AdditionsUseful Life25 yearsCategoryBuilding Addition

Department Public Facilities Contact ABC-Director of Facilities Priority 2 Critical- Asset Condition\longe



Status Active

Description

The goal of this project is to expand the concourse area to enhance the patron experience by improving traffic flow as well as more Concessions points of sale. The project objective is to expand the East end concourse by 7,500 square feet transforming the space into additional Concourse as well concessions points of sale.

Justification

Expansion of East End concourse to create more Concourse space to allow for improved traffic flow and increase numbers of concessions points of sale to better suit venue's capacity.

Expenditures	2019	2020	2021	2022	2023	Total
Construction/Rehab			1,850,000			1,850,000
Inspection			25,000			25,000
Design			275,000			275,000
Contingency			250,000			250,000
To	tal		2,400,000			2,400,000
Funding Sources	2019	2020	2021	2022	2023	Total
Type A/B Sales Tax			2,400,000			2,400,000
Тс	otal		2,400,000			2,400,000

Budget Impact/Other		
We estimate upon completion of the	project an increase in revenue of \$350,000 over the next three	years.

City of Corpus Christi, Texas

Project # 21016 Project Name ABC- Concession, Production Equipment **Department** Public Facilities Type Equipment Useful Life 10 years Contact ABC-Director of Facilities Category Capital Equipment/System **Priority** 5 Needed- Deficient Services Status Active Description This is an annual procurement project that covers replenishment of perishable equipment. There will be a focus on projects that minimize 'touch points' between employees and patrons. Justification Replacement of concession, production and maintenance equipment that has reached the end of useful life and must be replaced. This replacement is consistent with Installation Master Plan. **Expenditures** 2019 2020 2021 2022 2023 Total Construction/Rehab 400,000 400,000 400,000 400,000 400,000 400,000 400,000 400,000 Total 2019 2020 2021 2022 2023 **Funding Sources** Total Hot Funds 100,000 300,000 400,000 400,000 300,000 Type A/B Sales Tax 100,000 800,000 400,000 400,000 400,000 1,200,000 Total **Budget Impact/Other**

City of Corpus Christi, Texas

Type Improvement/Addi	tions	Depa	rtment Public Fa	acilities	-		11
Useful Life 25 years		C	Contact ABC-Dir	rector of Facilitie	es 💽	ALLAN	L P
Category Building Addition	l	Р	riority 2 Critica	l- Asset Conditio	on\longe		N. 6
			Status Active				1
scription							
tification ansion of East End concourse t ale to better suit venue's capaci		re Concours	e space to allow	v for improved	traffic flow and	increase numb	ers of concess
ansion of East End concourse t		re Concours 2019	e space to allow 2020	v for improved 2021	traffic flow and 2022	increase numb	ers of concess Total
ansion of East End concourse t ale to better suit venue's capaci							
ansion of East End concourse t ile to better suit venue's capaci <u>Expenditures</u>					2022		Total
ansion of East End concourse t ale to better suit venue's capaci <u>Expenditures</u> Construction/Rehab					2022 1,950,000		Total 1,950,000
ansion of East End concourse t ale to better suit venue's capaci <u>Expenditures</u> Construction/Rehab Inspection					2022 1,950,000 25,000		Total 1,950,000 25,000
ansion of East End concourse t ale to better suit venue's capaci Expenditures Construction/Rehab Inspection Design					2022 1,950,000 25,000 275,000		Total 1,950,000 25,000 275,000
ansion of East End concourse t ale to better suit venue's capaci Expenditures Construction/Rehab Inspection Design Contingency	ty.	2019	2020	2021	2022 1,950,000 25,000 275,000 250,000 2,500,000	2023	Total 1,950,000 25,000 275,000 250,000 2,500,000
Ansion of East End concourse t ale to better suit venue's capaci Expenditures Construction/Rehab Inspection Design Contingency Funding Sources	ty.				2022 1,950,000 25,000 275,000 250,000 2,500,000 2022		Total 1,950,000 25,000 275,000 250,000 2,500,000 Total
ansion of East End concourse t ale to better suit venue's capaci Expenditures Construction/Rehab Inspection Design Contingency	ty.	2019	2020	2021	2022 1,950,000 25,000 275,000 250,000 2,500,000	2023	Total 1,950,000 25,000 275,000 250,000 2,500,000

City of Corpus Christi, Texas

Project # 21018 Project Name ABC- Energy Management Enhancements PIII **Department** Public Facilities Type Equipment Useful Life 10 years Contact ABC-Director of Facilities Category Site Improvements Priority 1 Critical-Health & Safety Status Active Description This project will reduce the engineered sequence of operations to a manageable level within the Building Automation Systems (BAS). It will restore operations to various actuators throughout the facility. The project will also Retrofit various, inefficient and obsolete Variable Frequency Drives (VFD) to modern units. Justification The project is being completed to correct the current faulty and incohesive system. The new system will be increased security utility, reduce maintenance, and repair costs. Consistent with Installation Master Plan **Expenditures** 2019 2020 2021 2022 2023 Total Construction/Rehab 200,000 200,000 400,000 400,000 580,000 Capital Equipment 180,000 380,000 600,000 980,000 Total 2019 2020 2021 2022 2023 **Funding Sources** Total Hot Funds 180,000 300,000 480,000 Type A/B Sales Tax 200,000 300,000 500,000 380,000 Total 600,000 980,000

Budget Impact/Other

City of Corpus Christi, Texas

Project Name	20040A ^e ABC- Kitchen I	Equipment					Jellinning
Т	ype Equipment	D	epartment Public Fa	acilities		1/2	
Useful l	Life 10 years		Contact ABC-Dir	rector of Facilities		Par I	
Categ	ory Capital Equipment	/System	Priority 5 Needed	d- Deficient Servic	es 👘		
			Status Active		2		
Description	n						
Justification Replacement							
Master Plan.		that has reached the	end of useful life a	and must be repla	aced. This repla	acement is cons	istent with Installa
		that has reached the 2019	end of useful life a	and must be repla	aced. This repla	acement is cons	istent with Installa Total
]							
]	Expenditures			2021	2022	2023	Total
]	Expenditures	2019		2021 150,000	2022 100,000	2023 100,000	Total 350,000
]	Expenditures Capital Equipment	2019 Total	2020	2021 150,000 150,000	2022 100,000 100,000	2023 100,000 100,000	Total 350,000 350,000
	Expenditures Capital Equipment Funding Sources	2019 Total	2020	2021 150,000 150,000 2021	2022 100,000 100,000 2022	2023 100,000 100,000 2023	Total 350,000 350,000 Total
	Expenditures Capital Equipment Funding Sources	2019 Total 2019	2020	2021 150,000 150,000 2021 150,000		2022 100,000 100,000 2022 100,000	100,000 100,000 100,000 100,000 2022 2023 100,000 100,000

City of Corpus Christi, Texas

Project # 20039A



This project will provide for design, bid, and construction enhancements of the Arena hospitality components pertaining to both, key stakeholders and touring productions. While this project has a focus on locker rooms and star dressing rooms, other hospitality items will be addressed such as a film review room, trainers' rooms, furniture, fixtures, equipment, etc. This project will reduce set up related expenses associated with the temporary use of these spaces as well as provide a sense of permanency to our key stakeholders.

Justification

Currently theres is insufficient storage and dressing room space. If project is not completed there will be a continued degredation of production materials, as well as insufficient space for larger shows. When the project is complete there will be high potential to attract larger productions due to improved hospitality. Upon completion the project will reduce maintenance and replacement expenses on production materials. Additionaly, the project will also reduce labor expenses on short flips due to close proximity to the Arena.

Expenditures		2019	2020	2021	2022	2023	Total
Construction/Rehab			2,500,000				2,500,000
	Total		2,500,000				2,500,000
Funding Sources		2019	2020	2021	2022	2023	Total
Type A/B Sales Tax			2,500,000				2,500,000
	Total		2,500,000				2,500,000

Budget Impact/Other

City of Corpus Christi, Texas

Project # 20055A Project Name ABC- Marquee with Video Board LUKE COMBS **Department** Public Facilities Type Improvement/Additions Useful Life 25 years Contact ABC-Director of Facilities Category Building Rehabilitation Priority 2 Critical- Asset Condition\longe Status Active Description This project includes the removal and disposal of analog, incandescent, non-functioning Marquis. As well as the installation of new mounting hardware, CAT 6 data, and new HD LED and Video board. Justification The current marquis is obsolete and non-functioning. The new marquis will assist in building a new revenue stream for the facility. It is estimated that marketing, sales, and sponsorship revenues will increase by approximately \$250,000 over three years. This project will enhance ticket sales and sponsorship opportunities. **Expenditures** 2019 2020 2021 2022 2023 Total Construction/Rehab 225,000 200,000 425,000 225,000 200,000 425,000 Total 2019 2020 2021 2022 2023 **Funding Sources** Total Hot Funds 225,000 200,000 425,000 225,000 200,000 425,000 Total **Budget Impact/Other**

This project will enhance revenue opportunities through sponsorships, ticket sales and food and beverage sales.

Г

City of Corpus Christi, Texas

oject Name ARC- Parking L	of Improvements				the second s	
Project Name ABC- Parking L	•	rtment Public Fa	acilities		BERT OGDEN A R E S	
Useful Life 25 years			rector of Facilities	**		
Category Site Improvements			l- Asset Condition	longe		
		·				
	Sta	tus Active				Con 1
Description						
	American Bank Conte	r to he more in 1	ing with the very	us's potential	aanaaitu	
	American Bank Cente	r to be more in l	ine with the ven	ue's potential	capacity.	
	American Bank Cente	r to be more in 1 2020	line with the vent	ue's potential	capacity.	Total
prove the parking situation at the a				_		Total 1,950,000
nprove the parking situation at the <i>a</i>				_	2023	
nprove the parking situation at the an end of the parking situation at th				_	2023 1,950,000	1,950,000
nprove the parking situation at the an end of the parking situation at the an end of the parking situation at the an end of the parking situation at the parking situation				_	2023 1,950,000 25,000	1,950,000 25,000
mprove the parking situation at the an expenditures Construction/Rehab Inspection Design				_	2023 1,950,000 25,000 275,000	1,950,000 25,000 275,000
Construction/Rehab Inspection Design	2019			_	2023 1,950,000 25,000 275,000 250,000	1,950,000 25,000 275,000 250,000

Type A/B Sales Tax	2,500,000	2,500,000
Total	2,500,000	2,500,000

Budget Impact/Other	
There is no projected operational imp	act with this project at this time. A reassessment will be done upon completion of project to determine on-
going or maintenance costs.	

City of Corpus Christi, Texas

Project # 21017

		D		111.1		-	
Type Equipment		-	rtment Public Fa				en l
ful Life 10 years	10			rector of Facilities			
ategory Capital Equipment	System	P	riority 1 Critica	l-Health & Safety			
			Status Active				
tion						1.2	
ation e project is completed and	active, the sy	ystem will r	educe the expos	sure to accident/	incident based 1	losses to the fa	cility and org
	active, the sy	ystem will r	educe the expos	sure to accident/	incident based I	losses to the fa	cility and org
		ystem will r 2019	reduce the exposition of the e	sure to accident/ 2021	incident based l	losses to the fa	cility and org Total
e project is completed and		_	-				
e project is completed and Expenditures		_	-	2021	2022		Total
e project is completed and <u> Expenditures</u> Construction/Rehab		_	-	2021 150,000	2022 200,000		Total 350,000
e project is completed and Expenditures Construction/Rehab Capital Equipment		2019	2020	2021 150,000 200,000 350,000	2022 200,000 250,000 450,000	2023	Total 350,000 450,000 800,000
e project is completed and Expenditures Construction/Rehab Capital Equipment Funding Sources		_	-	2021 150,000 200,000 350,000 2021	2022 200,000 250,000 450,000 2022		Total 350,000 450,000 800,000 Total
Expenditures Construction/Rehab Capital Equipment Funding Sources Hot Funds		2019	2020	2021 150,000 200,000 350,000 2021 150,000	2022 200,000 250,000 450,000 2022 200,000	2023	Total 350,000 450,000 800,000 Total 350,000
e project is completed and Expenditures Construction/Rehab Capital Equipment Funding Sources		2019	2020	2021 150,000 200,000 350,000 2021	2022 200,000 250,000 450,000 2022	2023	Total 350,000 450,000 800,000 Total

City of Corpus Christi, Texas

Project # 22001

Project # 22001 Project Name ABC- Selena	3rd & 4th	Floor Enh	ancements				
Type Improvement/A	dditions	-	rtment Public Fa				
Useful Life 10 years				rector of Facilities			
Category Building Rehat	vilitation	Р	riority 4 Importa	ant- Community Iı	nvest		
			Status Active	e			
Description							
Refresh the 3rd and 4th floor Se	ionu arossing r		moo mo artist e.	Aportoneo in ano	lucinty.		
Justification							
	lan.						
Update the facility per master p	lan.	2010	2020	2021	2022	2023	Total
Update the facility per master p		2019	2020	2021	2022	2023	Total
Update the facility per master p <u>Expenditures</u> Construction/Rehat		2019	2020	2021	164,000	2023 90,000	254,000
Update the facility per master p <u>Expenditures</u> Construction/Rehab Inspection		2019	2020	2021	164,000 6,000	90,000	254,000 6,000
Update the facility per master p <u>Expenditures</u> Construction/Rehab Inspection Design		2019	2020	2021	164,000 6,000 14,000		254,000 6,000 24,000
Update the facility per master p <u>Expenditures</u> Construction/Rehab Inspection		2019	2020	2021	164,000 6,000	90,000	254,000 6,000
Update the facility per master p Expenditures Construction/Rehat Inspection Design Contingency	, Total _				164,000 6,000 14,000 16,000 200,000	90,000 10,000 100,000	254,000 6,000 24,000 16,000 300,000
Update the facility per master p Expenditures Construction/Rehate Inspection Design Contingency Funding Source	, Total _	2019 2019	2020	2021 2021	164,000 6,000 14,000 16,000 200,000 2022	90,000 10,000 100,000 2023	254,000 6,000 24,000 16,000 300,000 Total
Update the facility per master p Expenditures Construction/Rehat Inspection Design Contingency	, Total _				164,000 6,000 14,000 16,000 200,000	90,000 10,000 100,000	254,000 6,000 24,000 16,000 300,000
Update the facility per master p Expenditures Construction/Rehate Inspection Design Contingency Funding Source	, Total _				164,000 6,000 14,000 16,000 200,000 200,000	90,000 10,000 100,000 2023 100,000	254,000 6,000 24,000 16,000 300,000 Total 300,000
Update the facility per master p Expenditures Construction/Rehate Inspection Design Contingency Funding Source	, Total _				164,000 6,000 14,000 16,000 200,000 200,000	90,000 10,000 100,000 2023 100,000	254,000 6,000 24,000 16,000 300,000 Total 300,000

City of Corpus Christi, Texas

Project # 21022 Project Name City Hall 1st Floor Renovation **Department** Public Facilities Type Rehabilitation Useful Life 25 years Contact Director of Asset Management Category Building Rehabilitation Priority 2 Critical- Asset Condition\longe Status Active Description This project will consist of remodeling the interior south entrance area to City Hall and will consist of the following: 1. Enclose the areas once occupied by the escalators, 2. Installation of two metal and glass doors in the rotunda area (the door to the elevators shall be accessible with a proximity card), 3. Remove the revolving door and replacing it with fixed double doors, 4. Install architectural features into the walls, 5. Install floor tile, and paint the entire area. Justification The project is required to complete the interior walls after removal of escalators and remodel of front entrance, and will reflect a business entry hall. **Expenditures** 2019 2020 2021 2022 2023 Total Construction/Rehab 100,000 100,000 Design 8,000 8,000 Contingency 10,000 10,000 Engineering Svc 3,000 3,000 Admin Reimbursement 4,000 4,000 125,000 125,000 Total **Funding Sources** 2019 2020 2021 2022 2023 Total Certification of Obligation 125,000 125,000

Budget Impact/Other

Total

There is no projected operational impact with this project at this time. A reassessment will be done upon completion of project to determine ongoing or maintenance costs.

125,000

125,000

City of Corpus Christi, Texas

oject Name City Hall 6th Floo	or Conference R	00m			1 march	and a
Type Rehabilitation	Depa	rtment Public Fa	acilities		THE L	II II II II
Useful Life 10 years	C	Contact Director	of Asset Managen	nent	and the P	2 1 H
Category Building Rehabilitation	on P	riority 2 Critica	l- Asset Condition	longe		
		Status Activ	a			
Description	7	Status Activ	c			
his project will renovate the 6th floor						
Justification			1.1		4 .141 4 4	<u>a' 1 1</u>
Fustification he continued use of the confernece r	oom as configured is	not efficient an	d the space will	continue to be	underutilized b	y City leader
	room as configured is 2019	not efficient an 2020	d the space will 2021	continue to be 2022	underutilized b 2023	y City leader Total
he continued use of the confernece r						
he continued use of the confernece r Expenditures Construction/Rehab			2021			Total
he continued use of the confernece r Expenditures Construction/Rehab	2019		2021 480,000			Total 480,000
he continued use of the confernece r Expenditures Construction/Rehab	2019 Total 2019	2020	2021 480,000 480,000	2022	2023	Total 480,000 480,000
he continued use of the confernece r Expenditures Construction/Rehab Funding Sources	2019 Total 2019	2020	2021 480,000 480,000 2021	2022	2023	Total 480,000 480,000 Total
he continued use of the confernece r Expenditures Construction/Rehab Funding Sources	2019 Total 2019	2020	2021 480,000 480,000 2021 480,000	2022	2023	Total 480,000 480,000 Total 480,000
he continued use of the confernece r Expenditures Construction/Rehab Funding Sources	2019 Total 2019	2020	2021 480,000 480,000 2021 480,000	2022	2023	Total 480,000 480,000 Total 480,000

City of Corpus Christi, Texas

Type Rehabilitation	Depa	rtment Public Fa	ncilities		1.1.1	H H H H
Useful Life 10 years		Contact Finance l			100 100 10	2211
Category Building Rehabilitation	Р	riority 2 Critical	l- Asset Conditior	longe	ACCESSION AND AND AND AND AND AND AND AND AND AN	
		Status Activ	e			
Description						
Justification	2 gates along S	am Rankin Rd.				
Justification The new project is required to enforce secu	² 2 gates along S rity measures ar	am Rankin Rd.				
roject also contemplates the installation of Justification The new project is required to enforce secu	² 2 gates along S rity measures ar	am Rankin Rd.				
Justification The new project is required to enforce secuenhance the safety of patrons and employed	² 2 gates along S rity measures ar es.	am Rankin Rd. round City Hall	that will improv	ve the condition	n of common ar	eas, landscapi
Justification Justification The new project is required to enforce sected enhance the safety of patrons and employed Expenditures	² 2 gates along S rity measures ares. 2019	am Rankin Rd. round City Hall	that will improv 2021	ve the condition	n of common ar	eas, landscapi Total
Justification The new project is required to enforce secuenhance the safety of patrons and employed Expenditures Construction/Rehab	² 2 gates along S rity measures ares. 2019	am Rankin Rd. round City Hall	that will improv 2021 135,000	ve the condition	n of common ar	eas, landscapi Total 135,000
Construction/Rehab	² 2 gates along S rity measures ar es. 2019	am Rankin Rd. round City Hall 2020	that will improv 2021 135,000 135,000	the condition	n of common arr 2023	eas, landscapi Total 135,000 135,000

City of Corpus Christi, Texas

Project # 20052

Type Reconditioning-Asset I	Longevit Depa	rtment Public F	acilities			1 A
Useful Life 25 years	C	Contact Director	of Asset Managem	nent 🚺		
Category Building Rehabilitation	1 P	riority 2 Critica	l- Asset Condition	longe		
escription		Status Active				
in new Certificates of Obligation f	anang. miew proj		Signed per identi	nea project.		
	y Studies					
istification nsistency with Applicable Feasibilit	y Studies					
	y Studies 2019	2020	2021	2022	2023	Total
nsistency with Applicable Feasibilit		2020	2021 2,000,000	2022	2023 2,000,000	Total 4,000,000
nsistency with Applicable Feasibilit Expenditures Construction/Rehab		2020		2022		
nsistency with Applicable Feasibilit Expenditures Construction/Rehab	2019	2020	2,000,000	2022	2,000,000	4,000,000
nsistency with Applicable Feasibilit Expenditures Construction/Rehab	2019 Fotal		2,000,000 2,000,000		2,000,000 2,000,000	4,000,000 4,000,000
nsistency with Applicable Feasibilit Expenditures Construction/Rehab Image: Sources Certification of Obligation	2019 Fotal		2,000,000 2,000,000 2021		2,000,000 2,000,000 2023	4,000,000 4,000,000 Total 4,000,000
nsistency with Applicable Feasibilit Expenditures Construction/Rehab Image: Sources Certification of Obligation	2019 Fotal 2019		2,000,000 2,000,000 2021 2,000,000		2,000,000 2,000,000 2023 2,000,000	4,000,000 4,000,000 Total

City of Corpus Christi, Texas

^{et Name} La Retama Roo						The second se	
Type Reconditioning-As	set Longevit		t Public Facil			THU	
Useful Life 25 years			t Library Dire			TTTTTTTTT	
Category Building Rehabilita	ation	Priorit	y 2 Critical- A	Asset Condition\l	onge		60
						A RETAM	
		Statu	s Active		CE	NTRAL LIBR	ARY
ription					1 Constanting		1
fication ment has reach the end of life	ecycle; replacer	ment is needed					
ment has reach the end of life				2021	2022	2022	Tetel
ment has reach the end of life Expenditures		019 2	2020	2021	2022	2023	Total
ment has reach the end of life Expenditures Construction/Rehab		019 2	2020 ,000,000	2021	2022	2023	2,026,007
ment has reach the end of life <u>Expenditures</u> Construction/Rehab Engineering Svc	2	019 2	2 020 ,000,000 38,000	2021	2022	2023	2,026,007 38,000
ment has reach the end of life Expenditures Construction/Rehab	2	019 2 26,007 2	2020 ,000,000	2021	2022	2023	
ment has reach the end of life Expenditures Construction/Rehab Engineering Svc Admin Reimbursement	2 Total	019 2 26,007 2 26,007 2	2020 ,000,000 38,000 1,900 ,039,900				2,026,007 38,000 1,900 2,065,907
ment has reach the end of life Expenditures Construction/Rehab Engineering Svc Admin Reimbursement Funding Sources	2 Total	019 2 26,007 2 26,007 2	2 020 ,000,000 38,000 1,900	2021	2022	2023	2,026,007 38,000 1,900
ment has reach the end of life Expenditures Construction/Rehab Engineering Svc Admin Reimbursement	2 Total	019 2 26,007 2 26,007 2 26,007 2 2019	2020 ,000,000 38,000 1,900 ,039,900				2,026,007 38,000 1,900 2,065,907

Budget Impact/Other

City of Corpus Christi, Texas

Project # 18173

Project Name Museum of Science and History - Bond 2018 Type Reconditioning-Asset Longevit Department Public Facilities Useful Life 25 years Contact Director of Asset Management Category Building Rehabilitation Priority 2 Critical- Asset Condition\longe



Status Active

Description

This item provides for multiple facility improvements and upgrades at the Museum of Science and History. Improvements include upgrades to electrical panels and fire alarm system and the purchase of collection cabinets.Upgrade Electrical panels to meet code compliance. Install Relay Control Contactors to reduce complexitiy of opening/closing evolution. To open and close the museum, an individual must follow a long and detailed sequence as they traverse the back areas throughout the museum. The procedure is rather complicated and involves the sequencing of breaker switches, lights, gates, and alarms twice daily. The process takes an experienced individual 20 minutes to open and close the facility. An inexperienced individual may take 45 minutes or more for each evolution. Failure to properly sequence will lead to a variety of failures. Each breaker is flipped over 730 times a year.

Justification

Consistency with the Feasibility Studies. Current breaker panels are too high and do not meet code. Potential shock hazards to employees. Failure of sensitive equipment.

Expenditures	2019	2020	2021	2022	2023	Total
Construction/Rehab			127,450			127,450
Testing			6,270			6,270
Design			56,680			56,680
Contingency			40,000			40,000
Capital Equipment			584,000			584,000
Engineering Svc			5,600			5,600
T	otal		820,000			820,000
Funding Sources	2019	2020	2021	2022	2023	Total
G.O. Bond 2018			820,000			820,000
1	otal		820,000			820,000

Budget Impact/Other

City of Corpus Christi, Texas

Project # 21019

· · · · · · · · · · · · · · · · · · ·	B	() D 11' D	.1			of SCIENCE
Type Improvement/Additions	•	rtment Public F		Las		and HISTORY
Useful Life 10 years Category Building Rehabilitation			of Asset Managen			statement in succession.
Category Building Kenaonitation	r	riority 2 Critica				
	Sta	tus Active		112		
Description						
roject will replace the chilled and heati						
nd install new piping. Work will inclue	de connections to a	ir handlers, VA	V box coils, and	d control devic	es. Piping will	be a combina
, steel, and copper material.						
ustification						
	ting system for the	facility.				
Justification To provide an adequate cooling and hea	ting system for the	facility.				
	ting system for the	facility.				
	ting system for the	facility.				
	ting system for the 2019	facility.	2021	2022	2023	Total
o provide an adequate cooling and hea			2021 1,000,000	2022	2023	Total 1,000,000
o provide an adequate cooling and hea Expenditures				2022	2023	
o provide an adequate cooling and hea <u>Expenditures</u> Construction/Rehab			1,000,000	2022	2023	1,000,000
o provide an adequate cooling and hea Expenditures Construction/Rehab Inspection			1,000,000 99,440	2022	2023	1,000,000 99,440
o provide an adequate cooling and hea Expenditures Construction/Rehab Inspection Design			1,000,000 99,440 110,000	2022	2023	1,000,000 99,440 110,000
o provide an adequate cooling and hea Expenditures Construction/Rehab Inspection Design Contingency Engineering Svc			1,000,000 99,440 110,000 100,000	2022	2023	1,000,000 99,440 110,000 100,000
o provide an adequate cooling and hea Expenditures Construction/Rehab Inspection Design Contingency Engineering Svc	2019		1,000,000 99,440 110,000 100,000 33,000	2022	2023	1,000,000 99,440 110,000 100,000 33,000
o provide an adequate cooling and hea Expenditures Construction/Rehab Inspection Design Contingency Engineering Svc	2019		1,000,000 99,440 110,000 100,000 33,000	2022 2022	2023	1,000,000 99,440 110,000 100,000 33,000

Total _

There is no projected operational impact with this project at this time. A reassessment will be done upon completion of project to determine ongoing or maintenance costs.

1,342,440

1,342,440

Ling

City of Corpus Christi, Texas

Project # 18172

- 1	(cyland/hopkins/Garea	a/McDonald L	library I	mprovemen	LS	18	Public Library.
Туре	Reconditioning-Asset Longevit	Departmen	t Public Fac	cilities		1	PUDICUSTY
Useful Life	25 years	Contac	t Library Di	irector			
Category	Building Rehabilitation	Priorit	y 2 Critical-	Asset Condition	\longe	一种	Wir Hall
		Statu	s Active				
Description							
Justification Equipment has r	each the end of lifecycle; repla	acement is needed					
Exp	penditures		2020	2021	2022	2023	Total
	penditures struction/Rehab	2019 2		2021 500,000	2022	2023	Total 786,014
Con		2019 2	2020		2022	2023	
Con	struction/Rehab	2019 2	2020	500,000	2022	2023	786,014
Con	struction/Rehab ineering Svc	2019 2	2 020 286,014	500,000 68,000	2022 2022	2023	786,014 68,000
Con: Engi	struction/Rehab ineering Svc Total	2019 2	2 020 286,014 286,014	500,000 68,000 568,000			786,014 68,000 854,014

Budget Impact/Other

City of Corpus Christi, Texas

Project # 18181

Type Reconditioning-Asset Lo	ongevit Depa	rtment Public F	acilities	-		
seful Life 25 years	C	Contact Public H	ealth Director	and the second second		
Category Building Rehabilitation	Р	Priority 2 Critica	l- Asset Condition	longe	till million of	
		Status Active			A. 2	and the second
iption						
ication tency with the Feasibility Studies						
	2019	2020	2021	2022	2023	Total
tency with the Feasibility Studies		2020	2021 420,000	2022 500,000	2023	Total 920,000
tency with the Feasibility Studies Expenditures		2020			2023	
tency with the Feasibility Studies <u>Expenditures</u> Construction/Rehab		2020	420,000		2023	920,000
tency with the Feasibility Studies Expenditures Construction/Rehab Testing		2020	420,000 6,000		2023	920,000 6,000
tency with the Feasibility Studies Expenditures Construction/Rehab Testing Design		2020	420,000 6,000	500,000	2023	920,000 6,000 60,000
tency with the Feasibility Studies Expenditures Construction/Rehab Testing Design Contingency		2020	420,000 6,000 60,000	500,000	2023	920,000 6,000 60,000 140,000

Funding Sources	2019	2020	2021	2022	2023	Total
G.O. Bond 2018			500,000	649,000		1,149,000
Тс	otal		500,000	649,000		1,149,000

Budget Impact/Other

PUBLIC FACILITIE	S FISCA	L YEAR	2021 CII	P PROGI	RAM LON	IG-RAN	GE	
PUBLIC FACILITIES LONG-RANGE CIP	FY 23-24	FY 24-25	FY 25-26	FY 26-27	FY 27-28	FY 28-29	FY 29-30	Long-Range FY 24-30
SEQ Project Name	Year 4	Year 5	Year 6	Year 7	Year 8	Year 9	Year 10	TOTALS
LR 1 Public /Facility Improvements Various Public facilities accessment, repair and long term rehabilitation. Assets	Mgmt is currently	2,000,000 y creating a long ra	nge schedule of fa	2,000,000 cility needs.		2,000,000		6,000,000
LR 2 ABC- Convention Center Emergency Generator The project consists of specification, purchase and installation of an em	35,000 ergency generato	or for the conventio	n center					35,000
LR 3 ABC- Selena Auditorium Emergency Generator The project consists of specification, purchase and installation of an em	30,000	or for the Selena A	ditorium Project	will also include s	ome additional saf	ety and emergen	cy items such as	30,000
External Defibrillator (AED)								
LR 4 ABC- Audio Video Enhancements The scope of this project continues to include procurement items such a	as electronic ribbo	500,000 on boards, wireless	microphones, PA	200,000 systems, monitor	200,000 s, projectors, scree	ens, and digital w	200,000 vayfinding media.	1,100,000
LR 5 ABC- Concession, Production Equipment This is an annual procurement project that covers replenishment of per	250,000 ishable equipmer	250,000 nt.	250,000	250,000	250,000	250,000	250,000	1,750,000
LR 6 ABC- Energy Enhancement This project will reduce the engineered sequence of operations to a ma			250,000 utomation System	S.	250,000		250,000	750,000
LR 7 ABC- Kitchen Equipment Replacment	-	_	100,000	100,000		100,000	100,000	400,000
This is an procurement project to replace major kitchen appliances and LR 8 ABC- Security Enhancements	150,000	nain kitchen. 150,000		150,000		150,000		600,000
The scope of this project is to enhance our unified surveillance and secutivesholds.			ore cameras throug		a digital lock syst		ing permanent,	
LR 9 ABC- Convention Center - Renovations Program will provide for construction of projects identified through Con-	300,000 vention Center.	5,000,000		5,000,000		5,000,000		15,300,000
LR 10 ABC- Parking Lot Improvements			20,000,000					20,000,000
The scope of this project consists of major Parking Lot Improvments LR 11 ABC- Plaza Enhancements (Resaca Entrance)		7,500,000						7,500,000
The scope of this project consists of major enhancements to the Resace	a Entrance	7,500,000						7,500,000
LR 12 ABC- Public / Facility Improvements Various Program will provide for construction of projects identified through Feas	1,000,000 sibility Studies.		1,000,000		1,000,000		1,000,000	4,000,000
LR 13 ABC- Arena Air Handling Units Project will include replacement of all air handling units within the arena	130,000 a area.							130,000
LR 14 ABC - Arena Dehumidifiers		250,000						250,000
Project will be replacement of arena dehumidifiers. Project scope will in LR 15 ABC- Arena Plumbing Update	125,000	on and design, pure 40,000	chase and installat	ion.				165,000
Project will consist of complete review and update of plumbing. Areas			to drain traps, plu	umbing fixtures, f	lush valves, fauce	t sensors and bac	kflow devices,.	,
LR 16 ABC- Arena Electrical System Rehab Project will consist of complete review and update of electrical systems power and all transformers.	in the arena. Ar	171,000 reas of specialized a	192,000 attention will be given the second	ven to electrical p	anels, switchboard	ls, system relays	, motor control c	363,000 enters, show
LR 17 ABC- Convention Ctr Renovation of Ticket Booths Project will consist of complete review and update of ticket booths.			250,000					250,000
IR 18 ABC- Convention Ctr Upgrade /Replacement of			150,000]	150,000
Project will consist of complete review and update of electronic items. upgrades.	Areas of specializ	zed attention will be	-	ne systems, flat p	anel TVs, two-way	radios, radio-Re	peater system ar	


	PUBLIC FACILITIES LONG-RANGE CIP	FY 23-24	FY 24-25	FY 25-26	FY 26-27	FY 27-28	FY 28-29	FY 29-30	Long-Range FY 24-30
SEQ	Project Name	Year 4	Year 5	Year 6	Year 7	Year 8	Year 9	Year 10	TOTALS
LR 19	Library-Neyland, Hopkins, & Garcia	3,220,843							3,220,843
	ject is composed of replacement of various components to mec al information available in the feasibility study 18032H.	hanical, electrical	l and fire alarm to	the various librarie	s including but no	ot limited to P.Gar	cia Library, O.Hoj	pkins Library and	Neyland library.
LR 20	Library Rehab Phase 1- La Retama		3,015,300						3,015,300
	ject proposes the total renovation and upgrade of the third floo g for meetings, training, media and additional library areas as d		na Central Library.		nclude design and	l built for the comp	blete of the third	floor for a multip	
LR 21	Library Imporvments			4,373,104					4,373,104
	ject proposes the total renovation and upgrade of the first and better use of space; including but not limited to study areas,								1st and 2nd floor
	Public Health Building Improvements Ph 2	684,375							684,375
	n provides for multiple facility improvements and upgrades at t nd upgrade	he Public Health	Department Buildir	ng. Improvements	s include upgrade	es MEP and fire all	arm , roof replac	ement, and a cor	nplete elevator
LR 23	Municipal Court & Detention Center	684,375				21,350,000			22,034,375
of 15,00	ject is to construct a new 35,000 square foot facility that will al 00 arrested persons per year. By 2040 the City of Corpus Christ or the Municipal Court system.								
LR 24	Fleet Bay Floor Epoxy Coating	490,861							490,861
	oject will install an epoxy coating in the maintenance bay of the re safety for employees working in the maintenance bays.	fleet building. T	he existing concre	te floor does not ha	ave a protective of	coating to help con	tain spills, and it	does not have a	non-skid surface
LR 25	Fleet Parking Lot Repair				1,697,078				1,697,078
	ject consists of resurfacomg and restriping the Fleet parking lo Pavement markings are extremely worn and in some areas are		arking lot is showi	ng signs of failure v	with excessive all	igator cracks, pot	holes, depression	ns, edge cracks, r	aveling, and
LR 26	City Hall Parking Lot Repair		1,142,253						1,142,253
	ject consists of resurfacomg and restriping the City Hall parkir Pavement markings are extremely worn and in some areas are		ng parking lot is sh	nowing signs of fail	ure with excessiv	e alligator cracks,	pot holes, depres	ssions, edge crac	<s, and<="" raveling,="" td=""></s,>
LR 27	City Hall HVAC Water Treatment			273,300					273,300
This pro City Hal	ject consists of providing an HVAC water treatment system and	d a recurring mai	ntenance service c	ontract.To provide	chemically treate	ed water for the ch	illed water and h	ot water piping s	ystem servicing
	PUBLIC FACILITIES LONG-RANGE CIP TOTAL:	7,100,454	20,018,553	26,838,404	9,397,078	23,050,000	7,500,000	1,800,000	95,704,489

City of Corpus Christi, Texas

PUBLIC HEALTH & SAFETY CIP

Obligation to the Future





CITY OF CORPUS CHRISTI PUBLIC HEALTH & SAFETY PROGRAM

This year's Public Health & Safety program includes several new projects to support landfill expansion and prevent dangerous conditions and permit violations. Cefé Valenzuela landfill covers 2,273.59 acres and has an expected capacity life of 100 years. The landfill permit specifies how waste materials must be safely stored, processed, and disposed of in accordance with Texas Commission on Environmental Quality (TCEQ) rules and State of Texas laws. Projects listed herein include planning for future waste disposal needs and minimizing costs through latest technological advances.

Several new projects to protect the integrity of the downtown flood protection system have been included in both the short and long-range Public Health and Safety capital program. These projects utilize Type A Board Sales Tax and must be approved by the Corpus Christi Business and Job Development Corporation board during the year and then presented to City Council for approval. These projects were developed to reinforce bulkheads, breakwater, flood walls and Salt Flats levee that are all integral components of the downtown flood protection system. Additional work is planned at Kinney and Power Street Pump Stations to ensure reliability and capacity to remove all water from the area during a significant storm event.

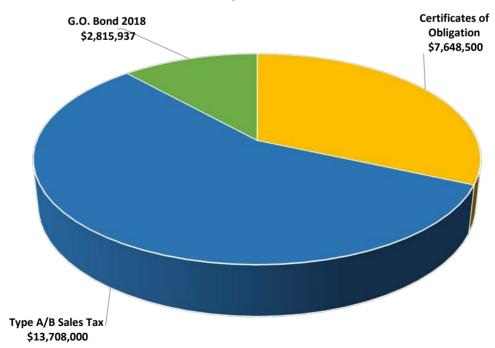
Also, included in the FY 2020-2021 program are projects listed in Propositions - E & F of the recently approved 2018 General Obligation Bond. Thanks to this funding most of the current Fire Stations across the City will receive needed repairs to mechanical and electrical systems and upgrades to emergency generators, as well as roof replacements or improvements. Other public safety facilities will receive elevator renovations, mechanical, electrical, plumbing, roof, and parking lot improvements and interior and exterior renovations.

Bond 2020 proposed public safety projects are not part of the FY 2020-2021 short-range budget because the Bond election will occur past the approval date of the Capital Budget. If approved by voters an amendment to the budget will be brought to City Council.

PUBLIC HEALTH & SAFETY

	YEAR ONE FY 2020 -2021	YEAR TWO FY 2021- 2022	YEAR THREE FY 2021- 2022
TOTAL PROGRAMMED EXPENDITURES	\$ 24,172,437	\$ 46,426,600	\$ 25,450,000
FUNDING			
Certificates of Obligation Type A/B Sales Tax G.O. Bond 2018		<pre>\$ 26,146,600 \$ 20,000,000 \$ 280,000</pre>	
TOTAL PROGRAMMED FUNDS:	\$ 24,172,437	\$ 46,426,600	\$ 25,450,000

Public Health & Safety FY 2021 CIP: \$24,172,437

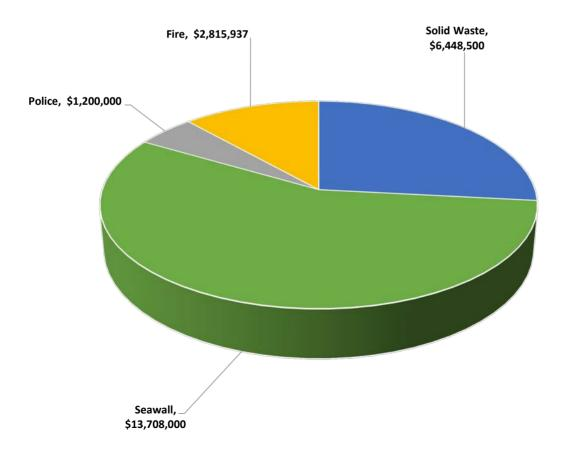


PUBLIC HEALTH & SAFETY

FY 2021 CIP EXPENDITURES BY PROJECT TYPE

TOTAL PROGRAMMED FUNDS:	\$ 24,172,437
Fire	\$ 2,815,937
Police	\$ 1,200,000
Seawall	\$ 13,708,000
Solid Waste	\$ 6,448,500

Public Health & Safety FY 2021 CIP: \$24,172,437



I	PUBLIC HEALTH & SAFETY SHORT-RANGE CIP	As of April 2020	Funding Programed for FY 20-21	Funding Programed for FY 21-22	Funding Programed for FY 22-23	Short-Range FY21-23
Project #	Project Name	Encumbrances & Remaining Budget	Year 1	Year 2	Year 3	TOTALS
	•	Solid Wast	e			
21035	C. Valenzuela Landfill Sector 2C Cells dev		517,000	6,031,600		6,548,60
E16289	Cefé Valenzuela Gas Collection System	70,300	315,000	1,550,000		1,865,00
E11059	Cefé Valenzuela Landfill Liquids (Leachate) Management	10,671				
21034	System Cefé Valenzuela Landfill Road Improvements		2,000,000	200,000	8,600,000	10,800,00
20058A	Erosion Control Lifecycle Improvements		2,000,000		750,000	750,00
21033	J.C. Elliott Landfill Road Improvements		1,100,000	100,000	4,600,000	5,800,00
E16338	Solid Waste Drainage Lifecycle Improvements	50,000		60,000		60,00
21007	Solid Waste Facility Complex		2,516,500	18,205,000	4,000,000	24,721,50
	•	Seawall				
21126	Art Center Repairs		750,000	2,000,000		2,750,00
21124	Art Museum Improvements		500,000	1,000,000		1,500,00
E10119	Comprehensive Feasibility Study for Seawall	257,500	458,000	2,500,000		2,958,00
E16319	Floodwall Upgrades at Science Museum	904,750	1,000,000	8,000,000	3,500,000	12,500,00
E16320	Kinney & Power Street Pump Station Improvements		500,000	1,800,000	3,000,000	5,300,00
E16321	McGee Beach Nourishment / Boat Basin Dredging		1,200,000	3,500,000		4,700,00
21130	New McGee Breakwater		100,000			100,00
E16318	Phase 1 Breakwater Repairs (McGee Beach)		2,900,000	1,000,000		3,900,0
E17117	Salt Flats Levee Improvements		2,800,000			2,800,0
21127	SEA District Water Feature-Shoreline Fountain		2,000,000			2,000,00
E17041	Seawall Capital Repairs	991,600	1,500,000	200,000	1,000,000	2,700,00
		Police				
18176A	Police Headquarters	2,146,267				
18038A	Police Radio Communication System	2,400,000				
18018A	Police Substation - Flour Bluff	481,000	1,200,000			1,200,00
		Fire				
18180Z	Driveway and Apparatus Bay 8,9,10,12	11,300	117,420			117,42
18178A	EMS Central Building Renovations	27,000	,	280,000		280,00
18179A	Fire Department Warehouse	15,600	122,400			122,40
18177A	Fire Headquarters & EOC	1,291,000				
18180Y	Fire Parking Revovations-3,4,6,7,8,11		893,750			893,7
18180T	Fire St. 1 Emergency Generator		74,695			74,6
18180S	Fire St. 1 Improvements & upgrades		311,360			311,3
18180G	Fire St. 6 Rehab- Roof	34,062				
18180H	Fire St. 7 Emergency Generator	6,557	65,684			65,6
18180HA	Fire St. 7 Roof Repair	3,298	30,765			30,7
18180I	Fire St. 8 Emergency Generator	5,868	58,533			58,5
18180IA	Fire St. 8 Hazmat Mechanical Electrical Upgrades	20,694	203,103			203,1
18180J	Fire St. 9 Emergency Generator /HVAC upgrades	10,082	93,115			93,1
18180K	Fire St. 10 Roof Rehab & Engine Bay	6,418	60,832			60,8
18180L	Fire St. 11 Mechanical, Elec. & Fire Alarm Rehab		113,475			113,4
8180MA	Fire St. 12 Emergency Generator	6,215	64,422			64,4
18180M	Fire St. 12 Mechanical, Elec. & Fire Alarm Rehab		173,457			173,4
18180N	Fire St. 13 Mechanical, Elec. & Fire Alarm Rehab		167,083			167,0
18180NA	Fire St. 13 Roof Rehab		56,250			56,2
181800	Fire St. 14 Emergency Generator		64,401			64,4
18180Q	Fire St. 16 Roof Improvements and Upgrades	14,558	145,192			145,1
PUBL	IC HEALTH & SAFETY SHORT-RANGE CIP TOTAL:	8,764,740	24,172,437	46,426,600	25,450,000	96,049,0

PUBLIC HEALTH & SAFETY FUNDING	As of April 2020	Funding Programed for FY 20-21	Funding Programed for FY 21-22	Funding Programed for FY 22-23	Short-Range FY21-23
Revenue Source	Encumbrances & Remaining Budget	Vear 1	Year 2	Year 3	TOTALS
Certificates of Obligation	130,971	7,648,500	26,146,600	17,950,000	51,745,100
Type A/B Sales Tax	2,153,850	13,708,000	20,000,000	7,500,000	41,208,000
G.O. Bond 2018	6,479,919	2,815,937	280,000		3,095,937
PUBLIC HEALTH & SAFETY FUNDING TOTAL:	8,764,740	24,172,437	46,426,600	25,450,000	96,049,037

City of Corpus Christi, Texas

Project # 21035 Project Name Valenzi	iela Landfill Sec	tor 2C Ce	ll Develonm	ent			
• • • archize	ement/Additions		rtment Solid Wa		-	-	
Useful Life 40 years		-	Contact Director			1	And the second s
Category Site Imp		I	Priority 2 Critica	l- Asset Condition	longe	1 Martin	
					Contraction For		Soil Layer Pia Datai Generate Mit Pigebyken Laye
			Status Activ	e			
Description							
Project provides for cell c current demand, landfill c							
Justification							
Expenditu	res	2019	2020	2021	2022	2023	Total
Construction				-	5,170,000		5,170,000
Inspection					344,600		344,600
Design				517,000			517,000
Contingency					517,000		517,000
	Total			517,000	6,031,600		6,548,600
Funding S	ources	2019	2020	2021	2022	2023	Total
Certification	of Obligation			517,000	6,031,600		6,548,600
	Total			517,000	6,031,600		6,548,600
	10000			•			
Budget Impact/Other							

This project is required by the Texas Commission on Environmental Quality (TCEQ) and successful completion of project in a timely manner will avoid fines and penalties as well as protect the environment. This project will provide cover soil from new cell excavation, which will save operational budget costs.

City of Corpus Christi, Texas

Project # E16289 Collection Wells Project Name Cefe Valenzuela Gas Collection & Control System Department Solid Waste Type Improvement/Additions Useful Life 25 years Contact Director of Solid Waste Category Site Improvements Priority 1 Critical-Health & Safety Filter Chambe Status Active Compressor Underground Pipeline Description This project is required by the Texas Commission on Environmental Quality and Environmental Protection Agency regulations on greenhouse gases. The GCCS will collect landfill gases into a collection system and then flare them to prevent them from escaping into the atmosphere and harming the ozone layer. Justification Consistency with the Comprehensive Plan: Policy Statements pg. 48: 3 & 6 Project is required by Texas Commission on Environmental Quality (TCEQ) and successful completion of project in timely manner will avoid fine and penalties as well as protect environment. 2019 2020 2022 2023 **Expenditures** 2021 Total Construction/Rehab 1,128,200 250,000 1,500,000 2,878,200 Inspection 50,000 50,000 Design 70,300 70,300 **Engineering Svc** 15,000 50,000 65,000 1,128,200 70,300 315,000 1,550,000 3,063,500 Total **Funding Sources** 2019 2020 2021 2022 2023 Total Certification of Obligation 1,550,000 3,063,500 1,128,200 70,300 315,000

Budget Impact/Other

There is no projected operational impact with this project at this time. A reassessment will be done upon completion of project to determine ongoing or maintenance costs.

315,000

70,300

1,128,200

Total

1,550,000

3,063,500

2019 thru 2023

City of Corpus Christi, Texas

^{ct Name} Cefe' Valenzuela							2
Type Improvement/Addition	ons	Depart	ment Solid Wa	iste			I stand and
Useful Life 40 years		Co	ntact Director	of Solid Waste		1/1	
Category Site Improvements		Pr	iority 2 Critica	- Asset Conditio	-	Air Injection	1 C
		Statu	s Active			Groundwater Monitoring	
ription	٦						
ed ground water and insure reg ize controls, piping, and pumps . Perm modification will be req	s for recircu	ilation of lead	hate into prop	er disposal cell	s and elimina	ites need for exist	
ize controls, piping, and pumps	s for recircu juired to rec	ilation of lead circulate grou	chate into prop indwater in ce	er disposal cell lls with recircu	s and elimina	ites need for exist	
ize controls, piping, and pumps . Perm modification will be req fication	s for recircu juired to rec	ilation of lead circulate grou	chate into prop indwater in ce	er disposal cell lls with recircu	s and elimina	ites need for exist	
ize controls, piping, and pumps . Perm modification will be req ffication stency with the Comprehensive	s for recircu juired to rec	ilation of lead circulate grou	chate into prop indwater in ce	er disposal cell lls with recircu 6	s and elimina lated leachate	ites need for exist	ing two 5-acr
ize controls, piping, and pumps . Perm modification will be req fication stency with the Comprehensive Expenditures	s for recircu juired to rec	ilation of lead circulate grou icy Statemen 2019	chate into prop indwater in ce	er disposal cell lls with recircu 6	s and elimina lated leachate	ites need for exist	ing two 5-acr
ize controls, piping, and pumps . Perm modification will be req fication stency with the Comprehensive <u>Expenditures</u> Inspection	s for recircu juired to rec	ilation of lead circulate grou icy Statemen 2019 671	chate into prop indwater in ce	er disposal cell lls with recircu 6	s and elimina lated leachate	ites need for exist	Total 671
ize controls, piping, and pumps . Perm modification will be req fication stency with the Comprehensive <u>Expenditures</u> Inspection Design	s for recircu uired to rec	ilation of lead circulate grou icy Statemen 2019 671 10,000 10,671	chate into prop indwater in ce ts pg. 48: 3 & 2020	er disposal cell lls with recircu 6 2021	s and elimina lated leachate	2023	Total 671 10,000
ize controls, piping, and pumps . Perm modification will be req fication stency with the Comprehensive <u>Expenditures</u> Inspection	s for recircu uired to rec e Plan: Poli	ilation of lead circulate grou icy Statemen 2019 671 10,000	chate into prop indwater in ce	er disposal cell lls with recircu 6	s and elimina lated leachate	ites need for exist	Total 671 10,000 10,671

Project will result in elimination of future capital improvement projects to construct additional evaporation ponds as size of landfill increases. It will optimize energy usage improving pumping pattern for recirculation and control system which will reduce utility expense and labor costs required to operate existing leachate control system.

City of Corpus Christi, Texas

Project # 21034

Туре	Improvement/Additions	Department Solid Waste	
Useful Life	40 years	Contact Director of Solid Waste	
Category	Site Improvements	Priority 2 Critical-Asset Condition\longe	
		Status Active	

Internal roadways and pavement located at Cefe F. Valenzuela Landfill require periodic replacement due to deterioration caused by heavy truck traffic and life cycle of roadways. Recommended work is necessary for continued access to facility. Streets are repaired yearly to extent funding allows.

Justification

Consistency with Comprehensive Plan: Policy Statements pg. 48: 3 & 6

No direct operational impact from project, but access and operational efficiency could be greatly reduced, and potential liability claims could be generated for damages to private vehicles if work not performed.

Expenditures	2019	2020	2021	2022	2023	Total
Construction/Rehab			1,850,000		7,400,000	9,250,000
Inspection			65,000	90,000	130,000	285,000
Design				110,000	330,000	440,000
Contingency			85,000		740,000	825,000
Total			2,000,000	200,000	8,600,000	10,800,000
Funding Sources	2019	2020	2021	2022	2023	Total
Certification of Obligation			2,000,000	200,000	8,600,000	10,800,000
Total			2,000,000	200,000	8,600,000	10,800,000

Budget Impact/Other

No direct operational impact from project, but access and operational efficiency could be greatly reduced and potential liability claims could be generated for damages to private vehicles if work not performed.

City of Corpus Christi, Texas

Tune Improvement/Addi	:+:~~~	Department Solid W	lasta		63	A CLEME
Type Improvement/Addi Useful Life 40 years	itions	Contact Directo				
Category Site Improvements					Contract of	and and
Category Site improvements	, ,	Priority 2 Unuc	al- Asset Condition	n\longe		And the
		Stature A stire	-		and the second se	
		Status Active	e			
escription adfill erosion can affect daily, in						
stification						
isistency with the Comprehensi	ive Plan: Policy	Statements pg. 48: 3 &	26			
Expanditures				2022	2023	Total
Expenditures	ive Plan: Policy ; 20		2021	2022	2023	Total
Expenditures Construction/Rehab				2022	630,000	630,000
Expenditures				2022		
Expenditures Construction/Rehab Inspection				2022	630,000 20,000	630,000 20,000 70,000
Expenditures Construction/Rehab Inspection Design				2022	630,000 20,000 70,000	630,000 20,000
Expenditures Construction/Rehab Inspection Design Contingency	20 Total	19 2020	2021		630,000 20,000 70,000 30,000 750,000	630,000 20,000 70,000 30,000 750,000
Expenditures Construction/Rehab Inspection Design Contingency Funding Sources	20 Total 20			2022 2022	630,000 20,000 70,000 30,000 750,000 2023	630,000 20,000 70,000 30,000 750,000 Total
Expenditures Construction/Rehab Inspection Design Contingency	20 Total 20	19 2020	2021		630,000 20,000 70,000 30,000 750,000 2023 750,000	630,000 20,000 70,000 30,000 750,000 Total 750,00
Expenditures Construction/Rehab Inspection Design Contingency Funding Sources	20 Total 20	19 2020	2021		630,000 20,000 70,000 30,000 750,000 2023	630,000 20,000 70,000 30,000 750,000
Expenditures Construction/Rehab Inspection Design Contingency Funding Sources	20 Total 2(tion	19 2020	2021		630,000 20,000 70,000 30,000 750,000 2023 750,000	630,000 20,000 70,000 30,000 750,000 Tota 750,000

City of Corpus Christi, Texas

Project # 21033 Project Name JC Elliot Landfill Road Improvements Department Solid Waste Type Improvement/Additions 12-10 Useful Life 40 years Contact Director of Solid Waste **Category** Site Improvements Priority 2 Critical- Asset Condition\longe Sainte Station Status Active Description Internal roadways and pavement located at J. C. Elliott Landfill require periodic replacement due to deterioration caused by heavy truck traffic and life cycle of roadways. Recommended work is necessary for continued access to facility. Post closure monitoring and movement of mulching operations require construction of additional internal roadways. Streets are repaired yearly to extent funding allows. Justification Consistency with Comprehensive Plan. No direct operational impact from project, but access and operational efficiency could be greatly reduced and potential liability claims could be generated for damages to private vehicles if work not performed. 2019 2020 2022 **Expenditures** 2021 2023 Total Construction/Rehab 850,000 3,600,000 4,450,000 Inspection 75,000 10,000 340,000 425,000 Design 90,000 90,000 300,000 480,000 Contingency 85,000 360,000 445,000 1,100,000 100,000 4,600,000 5,800,000 Total **Funding Sources** 2019 2020 2021 2022 2023 Total Certification of Obligation 1,100,000 4,600,000 5,800,000 100,000 1,100,000 4,600,000 5,800,000 100,000 Total

Budget Impact/Other

No direct operational impact from project, but access and operational efficiency could be greatly reduced and potential liability claims could be generated for damages to private vehicles if work not performed.

City of Corpus Christi, Texas

Project # Project Nai	E16338 me Solid Waste Dra	iinage Li	ifecycle I	mprovement	S		Conceptual D Municipal S	esign Cross Section olid Waste Landfill
	Type Improvement/Addit	ions	Depa	rtment Solid Wa	ste		ny ny Desego W	la las las las las las las las las las l
Usefu	ul Life 25 years		0	Contact Director of	of Solid Waste			
Cat	tegory Site Improvements		Р	riority 2 Critical	- Asset Condition	n\longe		
		_		Status Active		E' Calan Generangun Dan M KH 201 Generang 201 Companie Color 201 Companie Color Smathard 12()	na Fa	Figlid Figlid
Descripti	ion							
Justificat Consistenc	tion cy with Comprehensive P	lan: Policy	Statements					
	cy with Comprehensive P	lan: Policy	Statements 2019	2020	2021	2022	2023	Total
		lan: Policy		2020	2021	2022 50,000	2023	Total 50,000
	cy with Comprehensive P	lan: Policy		2020	2021		2023	
	cy with Comprehensive P Expenditures Construction/Rehab	lan: Policy		2020 50,000	2021	50,000	2023	50,000
	cy with Comprehensive P Expenditures Construction/Rehab Inspection	lan: Policy			2021	50,000	2023	50,000 10,000
	cy with Comprehensive P Expenditures Construction/Rehab Inspection			50,000	2021	50,000 10,000	2023	50,000 10,000 50,000
	cy with Comprehensive P Expenditures Construction/Rehab Inspection Design	Total _	2019	50,000 50,000		50,000 10,000 60,000		50,000 10,000 50,000 110,000

Budget Impact/Other

Landfill operation could be severely impacted due to weather-related emergencies. Accessibility to landfills and use of internal landfill roadways could be impacted by potential flooding/debris.

City of Corpus Christi, Texas

Project # 21007

Project Name Solid Waste Facility Complex

Type Improvement/Additions Useful Life 40 years Category Site Improvements Department Solid Waste Contact Director of Solid Waste Priority 1 Critical-Health & Safety

Status Active



Description

An Administration Building to provide offices, meeting space, filing and storage areas, and employee lockers for 170 employees. The transfer station requires 3 load out bays, adequate queing lanes for customers and sufficient area to process all of the trash received daily within the enclose building. The compost facility must be capable of processing 120,000 tons per year of mixed organics including over 40,000 tons of biosolids annually. Sufficient parking area is needed for vehicles and equipment used in the collection and transportation of Solid Waste, with diesel, gasoline and CNG fueling facilities. Construct new solid waste facility will replace the existing Solid Waste facility at 2525 Hygeia Street, and provide adequate square footage to accommodate administrative functions and to support field activities for 170 Solid Waste personnel. Construction will include a 40 acre composting facility, parking for 120 mid size to large collection and haul vehicles, a 1200 tons per day transfer station and 200 space employee parking.

Justification

The current administration building does not provide the required space needed by the employees. It is shared with the Street Department and additional space is not available. This results in employee meetings held outdoors in the elements, fragmentation of important department services in portable buildings, and management offices that are inadequate. One third of the building has a floating floor that is sinking, causing the walls t crack and posing dangers for our employees and recurring sewage problems. Customer demand has outgrown our current Transfer Station, resulting in blowing trash, long lines, poor traffic flow, unsightly and inadequate recycling facilites, safety concerns, and a Household Hazardous Waste facility that is outside in the weather. Due to the physical constraints the transfer station staff is unable to move all of the trash to the landfill on a daily basis, causing trash to be stored on site. The stored materials create a vector problem, attracts birds and poses a fire hazard. Customers experience long lines and extended waits. Currently we do not have a compost facility. All of the organics that we receive in the landfill waste valuable air space. By composting the 40,000 tons of biosolids, the 80,000 cubic yards of brush and any other organics, we could save this valuable air space, provide a needed soil amenity to our customers and save approximately one million dollars annually.

Expenditures	2019	2020	2021	2022	2023	Total
Planning			15,000			15,000
Construction/Rehab			2,200,000	18,000,000	2,000,000	22,200,000
Testing				20,000		20,000
Inspection				30,000		30,000
Design			150,000			150,000
Contingency					2,000,000	2,000,000
Engineering Svc			150,000	120,000		270,000
Admin Reimbursement			1,500	35,000		36,500
Tota	վ		2,516,500	18,205,000	4,000,000	24,721,500
Funding Sources	2019	2020	2021	2022	2023	Total
Certification of Obligation			2,516,500	18,205,000	4,000,000	24,721,500
Tot	al		2,516,500	18,205,000	4,000,000	24,721,500

Budget Impact/Other

Project will provide new revenue to Operational Budget. Project helps maintain compliance of permit requirements and avoid future violations and fines.

City of Corpus Christi, Texas

Project # 21126

Type Reconditioning-A seful Life 25 years Category Building Rehabil	-	C	Department Health & Safety Other Contact Director of Engineering Priority 2 Critical- Asset Condition\longe			-	ARTCENTER
		Stat	tus Active				
iption							
ication							
ication tency with the Comprehen	sive Plan: Pol	licy Stateme	nts pg. 48: 3 &	6			
	sive Plan: Pol	licy Stateme 2019	nts pg. 48: 3 & 2020	6 2021	2022	2023	Total
tency with the Comprehen Expenditures Construction/Rehab	sive Plan: Po			2021	2022 2,000,000	2023	2,000,000
tency with the Comprehen Expenditures				2021 750,000	2,000,000	2023	2,000,000 750,000
tency with the Comprehen Expenditures Construction/Rehab	sive Plan: Pol			2021		2023	2,000,000
tency with the Comprehen Expenditures Construction/Rehab				2021 750,000	2,000,000	2023	2,000,000 750,000
tency with the Comprehen Expenditures Construction/Rehab Design		2019	2020	2021 750,000 750,000	2,000,000 2,000,000		2,000,000 750,000 2,750,000

City of Corpus Christi, Texas

						and the second se	and the second se
Type Improvement/Addi	tions	_	rtment Health &	-	AF	RT MUSEUM	
ful Life 25 years	- 4: - ₁₀		Contact Director	6 6			
ategory Building Rehabilita	ation	P	riority 2 Critica	l- Asset Condition	Nonge		-
		Stat	tus Active				1
tion							
ation ncy with the Comprehensi	ve Plan: Pol	licy Statemer	nts pg. 48: 3 &	6			
ncy with the Comprehensi	ve Plan: Pol	- -			2022	2023	Total
ncy with the Comprehensi Expenditures	ve Plan: Pol	licy Statemer 2019	nts pg. 48: 3 & 2020	6 2021	2022	2023	Total
ncy with the Comprehensiv Expenditures Construction/Rehab	ve Plan: Pol	- -		2021	2022 1,000,000	2023	Total 1,000,000 500.000
ncy with the Comprehensi Expenditures	ve Plan: Pol	- -				2023	1,000,000
ncy with the Comprehensiv Expenditures Construction/Rehab Design		2019	2020	2021 500,000 500,000	1,000,000 1,000,000		1,000,000 500,000 1,500,000
ncy with the Comprehensiv Expenditures Construction/Rehab		- -		2021 500,000	1,000,000	2023	1,000,000 500,000

City of Corpus Christi, Texas

Project # E10119 Project Name Comprehensive Feasibility Study for Seawall Type Improvement/Additions Department Health & Safety Other Useful Life 40 years Contact Director of Engineering Category Site Improvements Priority 2 Critical- Asset Condition\longe Description Status Active

scopes have evolved over time. Additional project needs have been identified since 2009 study and require feasibility analysis to develop accurate scopes and cost estimates. Project includes workshops with stakeholders to identify project needs. Cash flows are included in years 2 to expedite potentially urgent projects identified during study phase.

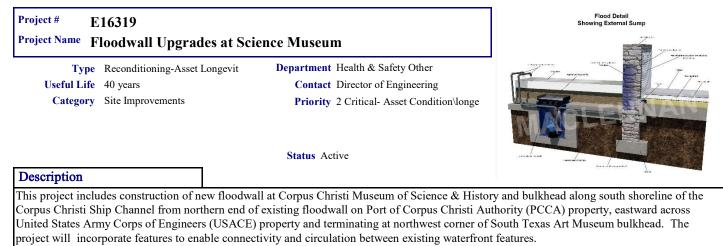
Justification

Consistency with the Comprehensive Plan: Policy Statements pg. 48: 3 & 6

Expenditures	2019	2020	2021	2022	2023	Total
Planning			458,000			458,000
Construction/Rehab				2,000,000		2,000,000
Inspection		50,000		300,000		350,000
Design		207,500				207,500
Contingency				200,000		200,000
Тс	otal	257,500	458,000	2,500,000		3,215,500
Funding Sources	2019	2020	2021	2022	2023	Total
Type A/B Sales Tax		257,500	458,000	2,500,000		3,215,50
Т	otal	257,500	458,000	2,500,000		3,215,50

There is no operational impact with project.

City of Corpus Christi, Texas



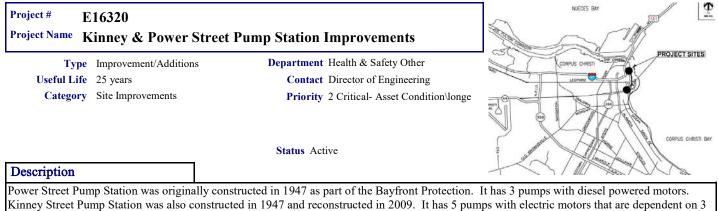
Justification

Consistency with the Comprehensive Plan: Policy Statements pg. 48: 3 & 6

Expenditures		2019	2020	2021	2022	2023	Total
Construction/Rehab				1,000,000	7,500,000	3,050,000	11,550,000
Inspection					250,000	250,000	500,000
Design			904,750				904,750
Contingency					250,000	200,000	450,000
	Total		904,750	1,000,000	8,000,000	3,500,000	13,404,750
Funding Sources		2019	2020	2021	2022	2023	Total
Type A/B Sales Tax			904,750	1,000,000	8,000,000	3,500,000	13,404,75
	Total		904,750	1.000.000	8,000,000	3.500.000	13,404,75

Budget Impact/Other	
There is no operational impact with the	nis project.

City of Corpus Christi, Texas



Kinney Street Pump Station was also constructed in 1947 and reconstructed in 2009. It has 5 pumps with electric motors that are dependent on 3 generators inside. One redundant pump is located on site. The downtown flood protection system relies on these two pump stations to remove all water from the area during a significant storm event. Preliminary studies have indicated pumping capacity is not adequate to handle rainfall, inflow and wave overtopping during a 100-year storm event. Planned 2D modeling will help better define demands placed on system during significant storm events. This project would enhance reliability and capacity of downtown storm water pumping system.

Justification

Consistency with the Comprehensive Plan: Policy Statements pg. 48: 3 & 6

Expenditures		2019	2020	2021	2022	2023	Total
Construction/Rehab		162,500		100,000	1,500,000	2,500,000	4,262,500
Inspection				90,000	150,000	250,000	490,000
Design				300,000			300,000
Contingency				10,000	150,000	250,000	410,000
	Total	162,500		500,000	1,800,000	3,000,000	5,462,500
Funding Sources		2019	2020	2021	2022	2023	Total
Type A/B Sales Tax		162,500		500,000	1,800,000	3,000,000	5,462,500
	Total	162,500		500,000	1,800,000	3,000,000	5,462,500

Budget Impact/Other

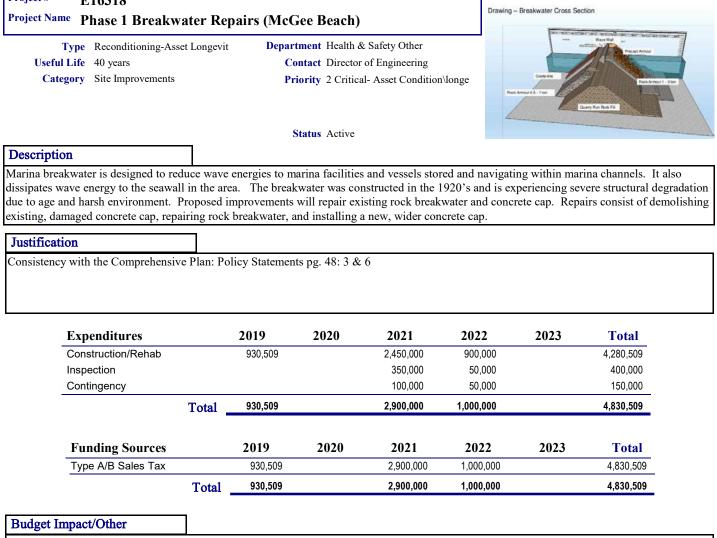
This project will improve operational efficiencies, save money on electrical costs and reduce flooding in downtown area during heavy rain conditions.

City of Corpus Christi, Texas

Project # E16321 Project Name McGee Beach Nourishment / Boat Basin Dredging Department Health & Safety Other Type Reconditioning-Asset Longevit Useful Life 25 years Contact Director of Engineering Category Site Improvements Priority 2 Critical- Asset Condition\longe Status Active Description Proposed improvements consist of dredging shoaled areas within Marina. Dredge material may be used to re-nourish McGee Beach if dredge material quality matches or exceeds existing material at McGee Beach and if beach re-nourishment is needed. A wider beach helps the seawall survive a storm of longer duration or greater intensity and maintains access within Marina. Justification Consistency with the Comprehensive Plan: Policy Statements pg. 48: 3 & 6 **Expenditures** 2019 2020 2021 2022 2023 Total Construction/Rehab 1,100,000 3,200,000 4,300,000 Inspection 50,000 200,000 250,000 Design 100,000 100,000 Contingency 50,000 50,000 1,200,000 3,500,000 4,700,000 Total **Funding Sources** 2019 2020 2021 2022 2023 Total Type A/B Sales Tax 1,200,000 4,700,000 3,500,000 1,200,000 3,500,000 4,700,000 Total **Budget Impact/Other** There is no operational impact with this project.

City of Corpus Christi, Texas

Project # E16318



There is no operational impact with this project.

City of Corpus Christi, Texas

	21130 New McGee Bre	eakwater	c			Draw	ng – Breakwater Cross Sect	tion	
• •	pe Improvement/Additi	ions	Depa	rtment Health &	Safety Other			Ware Wal	-
Useful Lif	fe 40 years	Contact Director of Public Works						215	
Categor	Category Site Improvements			Priority 1 Critical-Health & Safety			Date die Reck Amer 0.5. 11m	Rosk Armeur arry Run Rock Fill	1-359
				Status Active			and the second division of the second divisio		
Description		٦							
	or shipping channel.						y 1		
budgeted and c Justification	created to implement t	this extension	on to the bre	eakwater system	l.				
budgeted and c Justification Consistency wi	reated to implement t	this extension	icy Statemen	nts pg. 48: 3 &	ı. 6			Total	
budgeted and c Justification Consistency wi	preated to implement t	this extension	on to the bre	eakwater system	l.	2022	2023	<u>Total</u> 100,000	
budgeted and c Justification Consistency wi	reated to implement t	this extension	icy Statemen	nts pg. 48: 3 &	n. 6 2021				
budgeted and c Justification Consistency wi	reated to implement t	this extension	icy Statemen	nts pg. 48: 3 &	n. 6 2021 100,000			100,000	
budgeted and c Justification Consistency wi Ex Pla	reated to implement t t tith the Comprehensiv xpenditures anning	this extension	licy Statemen	eakwater system nts pg. 48: 3 & 2020	n. 6 2021 100,000 100,000	2022	2023	100,000 100,000	
budgeted and c Justification Consistency wi Ex Pla	xpenditures anning Sunding Sources	this extension	licy Statemen	eakwater system nts pg. 48: 3 & 2020	6 2021 100,000 100,000 2021	2022	2023	100,000 100,000 Total	
budgeted and c Justification Consistency wi Ex Pla	xpenditures anning Sunding Sources ype A/B Sales Tax	this extension re Plan: Pol	licy Statemen	eakwater system nts pg. 48: 3 & 2020	n. 6 2021 100,000 100,000 2021 100,000	2022	2023	100,000 100,000 Total 100,000	

Г

City of Corpus Christi, Texas

roject Name Salt Flats Leve	e Improvements			Salt	ee Ner-	TT- an
Type Improvement/Addi	itions De	partment Health &	z Safety Other	4	a land a	Pice Pice Pice Pice Pice Pice Pice Pice
Useful Life 40 years		Contact Director	of Engineering	3		KII / PU
Category Site Improvements	:	Priority 2 Critical- Asset Condition\longe				relies Bly
Description		Status Active				
alt Flats Levee System (originally evee is susceptible to various mode esigned. The City is not currently lowever, planned improvements w	es of failure and requin pursuing FEMA accr	es improvements editation for Salt	and maintenanc	e to ensure sys	stem will functi	on as originally
Justification						
	ive Plan: Policy Staten	nents pg. 48: 3 &	6			
Consistency with the Comprehensi				2022	2023	Total
	ive Plan: Policy Staten 2019	nents pg. 48: 3 & 2020	6 2021 2.250.000	2022	2023	Total 2.250,000
Consistency with the Comprehensi <u>Expenditures</u> Construction/Rehab			2021	2022	2023	
Consistency with the Comprehensi Expenditures			2021 2,250,000	2022	2023	2,250,000
Consistency with the Comprehensi <u>Expenditures</u> Construction/Rehab Inspection			2021 2,250,000 175,000	2022	2023	2,250,000 175,000
Consistency with the Comprehensi Expenditures Construction/Rehab Inspection Design			2021 2,250,000 175,000 200,000	2022	2023	2,250,000 175,000 200,000
Consistency with the Comprehensi Expenditures Construction/Rehab Inspection Design Contingency	2019 Total	2020	2021 2,250,000 175,000 200,000 175,000 2,800,000			2,250,000 175,000 200,000 175,000 2,800,000
Consistency with the Comprehensi Expenditures Construction/Rehab Inspection Design	2019		2021 2,250,000 175,000 200,000 175,000	2022 2022	2023	2,250,000 175,000 200,000 175,000
Consistency with the Comprehensi Expenditures Construction/Rehab Inspection Design Contingency Funding Sources	2019 Total	2020	2021 2,250,000 175,000 200,000 175,000 2,800,000 2021			2,250,000 175,000 200,000 175,000 2,800,000 Total
Consistency with the Comprehensi Expenditures Construction/Rehab Inspection Design Contingency Funding Sources	2019 Total 2019	2020	2021 2,250,000 175,000 200,000 175,000 2,800,000 2021 2,800,000			2,250,000 175,000 200,000 175,000 2,800,000 Total 2,800,000

City of Corpus Christi, Texas

Project # 21127 Project Name Restoration of SEA District Feasture-Shoreline Fountain Type Improvement/Additions Department Health & Safety Other Useful Life 25 years Contact Director of Engineering Category Site Improvements Priority 2 Critical- Asset Condition\longe



Status Active

Description

Project includes civil, electrical and mechanical upgrades to the Seawall /Shoreline Blvd Fountain in SEA District. Repair of electrical and mechanical equipment that has suffered repetitive damage from frequent inundation that may render the feature inoperable. Project will replace and relocate equipment to enhance efficiency and reliability of this attraction.

Justification

Consistency with the Comprehensive Plan: Policy Statements pg. 48: 3 & 6

Expenditures	2019	2020	2021	2022	2023	Total
Construction/Rehab			1,000,000			1,000,000
Inspection			250,000			250,000
Design			350,000			350,000
Contingency			220,000			220,000
Engineering Svc			180,000			180,000
То	tal		2,000,000			2,000,000
Funding Sources	2019	2020	2021	2022	2023	Total
Type A/B Sales Tax			2,000,000			2,000,000
Т	otal		2,000,000			2,000,000

Budget Impact/Other

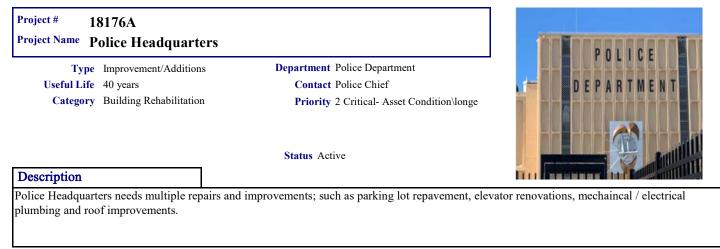
There is no operational impact with this project.

City of Corpus Christi, Texas

Project # E17041 Project Name Seawall Capital Repairs Department Health & Safety Other Type Reconditioning-Asset Longevit Useful Life 40 years Contact Director of Engineering Category Site Improvements Priority 2 Critical- Asset Condition\longe Status Active Description The Corpus Christi Seawall was originally constructed from 1939 to 1942. With initiation of the Seawall Maintenance sales and use tax, a major project was completed in 2007 (\$43.4 million) to address advanced levels of deterioration of the Seawall system. Funding levels programmed in the CIP are anticipated to address routine maintenance issues. Subsequent major reconstruction is scheduled after expiration of current oneeighth cent sales and use tax. Design and Construction contracts will be issued to address needed repairs this FY. Justification Consistency with the Comprehensive Plan: Policy Statements pg. 48: 3 & 6 **Expenditures** 2019 2020 2021 2022 2023 Total Construction/Rehab 17,300 991,600 1,000,000 200,000 1,000,000 3,208,900 Inspection 50,000 50,000 Design 150,000 150,000 Contingency 300,000 300,000 17,300 991,600 1,500,000 200,000 1,000,000 3,708,900 Total **Funding Sources** 2019 2020 2021 2022 2023 Total Type A/B Sales Tax 1,500,000 1,000,000 3,708,900 17,300 991,600 200,000 991,600 1,500,000 200,000 1,000,000 3,708,900 17,300 Total

Budget Impact/Other	
There is no operational impact with the	nis project.

City of Corpus Christi, Texas



Justification

The current condition of the building is not conducive to a productive, comfortable working environment. Additionally, damage to furniture and fixtures are taking place due to the facilities problems and disrepair.

Expenditures		2019	2020	2021	2022	2023	Total
Construction/Rehab			1,591,000				1,591,000
Inspection			115,500				115,500
Design		94,433	370,767				465,200
Engineering Svc		69,300					69,300
Admin Reimbursement			69,000				69,000
	Total	163,733	2,146,267				2,310,000
Funding Sources		2019	2020	2021	2022	2023	Total
G.O. Bond 2018		163,733	2,146,267				2,310,000
	Total	163,733	2,146,267				2,310,000

Budget Impact/Other

City of Corpus Christi, Texas

Type Equipment		Dena	rtment Police De	nartment			
Useful Life 25 years			Contact Police Ch				
Category Capital Equipment	/System		riority 4 Importa	Investm		/	
			Status Active	Ĩ		4.4.	
escription							
tification							
	to provide s	services.					
	to provide s	services.	2020	2021	2022	2023	Total
io communication is necessary	to provide s		2020 1,000,000	2021	2022	2023	Total 1,000,000
o communication is necessary Expenditures	to provide s			2021	2022	2023	
io communication is necessary Expenditures Construction/Rehab	to provide s		1,000,000	2021	2022	2023	1,000,000
Expenditures Construction/Rehab Design	to provide s		1,000,000 75,000	2021	2022	2023	1,000,000 75,000
e communication is necessary Expenditures Construction/Rehab Design Contingency	to provide s		1,000,000 75,000 65,000	2021	2022	2023	1,000,000 75,000 65,000
io communication is necessary Expenditures Construction/Rehab Design Contingency Capital Equipment			1,000,000 75,000 65,000 1,110,000	2021	2022	2023	1,000,000 75,000 65,000 1,110,000
dio communication is necessary Expenditures Construction/Rehab Design Contingency Capital Equipment Engineering Svc			1,000,000 75,000 65,000 1,110,000 75,000	2021	2022	2023	1,000,000 75,000 65,000 1,110,000 75,000
Construction/Rehab Design Contingency Capital Equipment Engineering Svc Admin Reimbursement			1,000,000 75,000 65,000 1,110,000 75,000 2,400,000		2022		1,000,000 75,000 65,000 1,110,000 75,000 2,400,000
dio communication is necessary Expenditures Construction/Rehab Design Contingency Capital Equipment Engineering Svc		2019	1,000,000 75,000 65,000 1,110,000 75,000 75,000	2021		2023	1,000,000 75,000 65,000 1,110,000 75,000 75,000

Budget Impact/Other

City of Corpus Christi, Texas

Project # 18018A Corpus Christi Police Dept. Project Name Police Substation - Flour Bluff PADRE ISLAND - FLOUR BLUFF Department Police Department Type Reconditioning-Asset Longevit Useful Life 25 years Contact Police Chief SUBSTATION Category Building Rehabilitation Priority 2 Critical- Asset Condition\longe EMERGENCY NON-EMERGENCY 911 886-2600 Status Active Description

This project consists of mechanical, electrical and plumbing improvements to this sub-station. Additional interior/exterior renovations will be completed as necessary and allowable with existing budget.

Justification

The current condition of the building is not conducive to a productive, comfortable working environment. Additionally, damage to furniture and fixtures are taking place due to the facilities problems and disrepair.

Expenditures	2019	2020	2021	2022	2023	Total
Construction/Rehab		375,000	1,200,000			1,575,000
Testing		13,000				13,000
Inspection		16,300				16,300
Design		22,000				22,000
Contingency		24,450				24,450
Engineering Svc		16,300				16,300
Admin Reimbursement		13,950				13,950
Total	l	481,000	1,200,000			1,681,000
Funding Sources	2019	2020	2021	2022	2023	Total
Certification of Obligation			1,200,000			1,200,000
G.O. Bond 2018		481,000				481,000
Tota	ıl	481,000	1,200,000			1,681,000

Budget Impact/Other

City of Corpus Christi, Texas

Project # 18180Z

Project Name Driveway and Apparatus Bay 8,9,10,12

TypeReconditioning-Asset LongevitUseful Life25 yearsCategoryBuilding Rehabilitation

Department Fire Department Contact Fire Chief Priority 2 Critical- Asset Condition\longe

Status Active



Description

Remove and replace driveways to handle the weight of all fire apparatus. Repair apparatus bay where the concrete is cracking around drains and other sections. Seal and/or reseal joints where needed. FS 8 - Remove and replace 2700SF of driveway. FS #9 - Repair the sections of concrete that have settled (3300SF) and work with city street department to repair the asphalt approach apron. FS #10 - Repair about 160 SF of concrete around the utility drains. The driveway is 7300 SF and needs to be replaced along with curbs. FS #12 - Reseal the expansion joints and install a swale to alleviate ponding in parking area.

Justification

Maintain the Fire Department facilities to provide adequate facilities to house firefighters and equipment, and to provide facilities for employees and the general public that are safe and free of safety hazards. The fire department has significant traffic at all of these stations with all sizes and weights of vehicles that the current driveways cannot handle.

Expenditures		2019	2020	2021	2022	2023	Total
Construction/Rehab				103,000			103,000
Inspection				4,120			4,120
Design			11,300				11,300
Contingency				10,300			10,300
	Total		11,300	117,420			128,720
Funding Sources		2019	2020	2021	2022	2023	Total
G.O. Bond 2018			11,300	117,420			128,720
	Total		11,300	117,420			128,720

Budget Impact/Other

City of Corpus Christi, Texas

Type Improvement/Additi	ons	Depar	r tment Fire Depa	rtment			
eful Life 25 years		С	ontact Fire Chief		The second s		ste D.
Category Building Rehabilitat	tion	P	riority 2 Critical-	Asset Condition	n\longe		
			Status Pending				
ption							
novations and Improvement	s						
cation ency with the Comprehensive	e Plan: Polic	y Statemer	nts				
ency with the Comprehensiv							
ency with the Comprehensiv		ey Statemer 2019	nts 2020	2021	2022	2023	Total
ency with the Comprehensive Expenditures Construction/Rehab			2020	2021	257,000	2023	257,000
ency with the Comprehensive Expenditures Construction/Rehab Inspection			2020 1,000	2021		2023	257,000 9,000
ency with the Comprehensive Expenditures Construction/Rehab Inspection Design			2020 1,000 20,000	2021	257,000 8,000	2023	257,000 9,000 20,000
ency with the Comprehensive Expenditures Construction/Rehab Inspection Design Engineering Svc			2020 1,000 20,000 5,000	2021	257,000 8,000 10,000	2023	257,000 9,000 20,000 15,000
ency with the Comprehensive Expenditures Construction/Rehab Inspection Design	2		2020 1,000 20,000	2021	257,000 8,000	2023	257,000 9,000 20,000
ency with the Comprehensive Expenditures Construction/Rehab Inspection Design Engineering Svc			2020 1,000 20,000 5,000 1,000	2021	257,000 8,000 10,000 5,000	2023	257,000 9,000 20,000 15,000 6,000
ency with the Comprehensive Expenditures Construction/Rehab Inspection Design Engineering Svc	2 Total		2020 1,000 20,000 5,000 1,000	2021	257,000 8,000 10,000 5,000	2023	257,000 9,000 20,000 15,000 6,000
ency with the Comprehensive Expenditures Construction/Rehab Inspection Design Engineering Svc Admin Reimbursement	2 Total	2019	2020 1,000 20,000 5,000 1,000 27,000		257,000 8,000 10,000 5,000 280,000		257,000 9,000 20,000 15,000 6,000 307,000

Budget Impact/Other

City of Corpus Christi, Texas

Project #18179AProject NameFire Department Warehouse

TypeImprovement/AdditionsUseful Life25 yearsCategoryBuilding Rehabilitation

Department Fire Department Contact Fire Chief Priority 2 Critical- Asset Condition\longe

Status Active



Description

Parking lot Improvements-Fire Department Warehouse - Replace rear asphalt parking area with concrete pavement(4500 sq. ft.). Repair, seal, and improve front parking lot and add an ADA designated space (550 sq. yds). Reconstruct and resurface 355' entrance drive. Replace rear asphalt parking area with concrete pavement. Modify ADA entrance access to the building to make it compliant to regulations. Re-stripe parking lot and create an ADA space

Justification

The warehouse/shop has an extremely significant traffic load with all sizes and weights of vehicles that the current asphalt driveway cannot handle. This causes potholes and trip hazards which are a safety concern for personnel. It also creates extra significant wear and tear on vehicles driving through these holes. The ADA entrance to this facility is non-compliant to regulations and create an issue for those needing to use them. This creates a liability for the department and the City. The existing ADA access to building is non-compliant to regulations. Portions of existing driveways are structurally deficient. The existing asphalt is in poor condition and will need to be replaced with concrete pavement. The parking area and entrance driveway have reached their useful life span.

Expenditures	2019	2020	2021	2022	2023	Total
Construction/Rehab		2,000	102,000			104,000
Inspection		1,400	3,000			4,400
Design		7,200	2,400			9,600
Contingency			5,000			5,000
Engineering Svc		3,000	6,000			9,000
Admin Reimbursement		2,000	4,000			6,000
Tot	al	15,600	122,400			138,000
Funding Sources	2019	2020	2021	2022	2023	Total
G.O. Bond 2018		15,600	122,400			138,000
То	tal	15,600	122,400			138,000

Budget Impact/Other

City of Corpus Christi, Texas

Project # 18177A Project Name Fire Headquarters & EOC Type Improvement/Additions Department Fire Department Useful Life 25 years Contact Fire Chief Category Building Rehabilitation Priority 1 Critical-Health & Safety Status Active

The project will include cleaning the machine room area around the machine. Improve the light levels in the machine room and pit area. Replace leaking seals on the hoist machine. Install ADA compliant modernized elevator cab. Replace mechanical /electrical and plumbing improvements and elevator renovation.

Justification

Maintain the Fire Department facilities to provide an adequate facility with the proper equipment in order to provide the necessary emergency response and non-emergency functions for the employees, citizens, public, and all visitors.

Expenditures	2019	2020	2021	2022	2023	Total
Construction/Rehab		500,000				500,000
Design		35,000				35,000
Contingency		78,540				78,540
Capital Equipment		600,000				600,000
Engineering Svc		40,190				40,190
Admin Reimbursement		37,270				37,270
Tot	al	1,291,000				1,291,000
Funding Sources	2019	2020	2021	2022	2023	Total
G.O. Bond 2018		1,291,000				1,291,000
Тс	tal	1,291,000				1,291,000

Budget Impact/Other

City of Corpus Christi, Texas

Project # 18180Y

Project Name Fire Parking Revovations-3,4,6,7,8,11

TypeReconditioning-Asset LongevitUseful Life25 yearsCategoryBuilding Rehabilitation

Department Fire Department Contact Fire Chief Priority 2 Critical- Asset Condition\longe



Status Active

Description

FS# 3 - Remove and replace entrance driveway to main apparatus bay. Modify ADA entrance access to the building. Re-stripe existing ADA parking spaces. FS #4 - Expand the existing concrete drive aisle at the rear of building to provide sufficient paved area to accommodate truck company turning maneuvers into the rear of the building. FS #6 - Remove the existing asphalt entrance driveway to fire station and the rear parking area and replace with new concrete pavement. The existing concrete sidewalk and work to the rear of the building should be removed and replaced with new concrete infrastructure. Striping of new rear parking area. FS #7 - Removal and replacement of both front and rear concrete approaches to repair the settlement at this location. Removal of existing concrete sidewalk from side parking areas and replacement with new High Modulus Asphalt Concrete(HMAC) pavement. Removal of existing concrete sidewalk from side parking to building and replacement with new concrete sidewalk. Removal of existing asphalt drives from Doddridge St. and replacement with new HMAC drive aisles and parking area. Restripe parking and provide for one van-accessible and one standard ADA space. FS #8 - Remove the front drive entrance/parking and rear access asphalt pavement and replace with new limestone base and HMAC surface. Expand driving surface in front of the station to accommodate fire truck turning maneuvers. The new parking area and the existing sidewalk can be removed creating a compliant accessible route from parking lot to the building.FS #11 - Replace the rear asphalt driveway off Hugo Dr. and parking area with new concrete. No ADA improvements are necessary.

Justification

The fire department has significant traffic at all of these stations with all sizes and weights of vehicles that the current asphalt driveway cannot handle. Many of the driveways are not large enough for proper maneuverability around the station making units reverse and pull forward to try to get into the stations creating higher risks of accidents.

Expenditures	2019	2020	2021	2022	2023	Total
Construction/Rehab			715,000			715,000
Inspection			28,600			28,600
Design			78,650			78,650
Contingency			71,500			71,500
То	tal		893,750			893,750
Funding Sources	2019	2020	2021	2022	2023	Total
G.O. Bond 2018			893,750			893,750
Т	otal		893,750			893,750

Budget Impact/Other

City of Corpus Christi, Texas

Category Building Rehabilitation

Project # 18180T

 Project Name
 Fire St.1 Emergency Generator

 Type
 Reconditioning-Asset Longevit
 Department
 Fire Department

 Useful Life
 25 years
 Contact
 Fire Chief

Contact Fire Chief Priority 2 Critical- Asset Condition\longe



Status Active

Description

Replace and upgrade the current stand-by electrical generator distribution system in order to include additional building loads such as HVAC at Fire Station 1. The existing stand-by generator is not of sufficient size, rated in kVA, to provide emergency power to all preferred loads within the fire station. This includes the HVAC system. The current automatic transfer switch is size d in accordance with the existing, and undersized, stand-by generator. The current in service equipment is both near end of service life as well as undersized for the preferred additional loads which includes the HVAC equipment. Note: The existing unit which still works and has considerable remaining service life, would be relocated to Old Station 5/ Hazmat Central to replace its non-functioning generator.

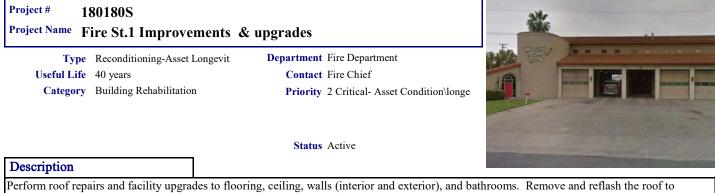
Justification

The ambulances carry medications that need an air-cooled environment or the medications will be ruined. These ambulances need to be plugged into electrical source while unit is in the station. These supplies along with other medical supplies are also keep inside the station in the storage lockers.

Expenditures		2019	2020	2021	2022	2023	Total
Construction/Rehab				65,961			65,961
Inspection				2,638			2,638
Design		7,756					7,256
Contingency				3,096			3,096
Engineering Svc				2,000			2,000
Admin Reimbursement				1,000			1,000
נ	Fotal	7,756		74,695			82,451
Funding Sources		2019	2020	2021	2022	2023	Total
G.O. Bond 2018		7,756		74,695			82,451
	Total	7,756		74,695			82,451

Budget Impact/Other

City of Corpus Christi, Texas



Perform roof repairs and facility upgrades to flooring, ceiling, walls (interior and exterior), and bathrooms. Remove and reflash the roof to sidewall abutment of lower sloped office area to 2-story tall stucco stair tower. Reflash four tile roof penetrations. Reset or replace approximately 10-12 displaced tile. Tighten/rail ridge and rake tiles. Install new VCT flooring in kitchen area (approx. 1800SF). Prep and paint 13 H.M. Doors. Prep and paint overhead door frames. Clean/paint plaster ceiling and slide pole well walls at engine room. Prep/paint ceiling(metal) mechanical access door panels. Clean/seal masonry walls at east/west stairwells. Clea n/seal east and west end exterior wall. Replace mosaic tile floor/base in all showers. Replace metal urinal screens with solid plastic screens. Prep and paint 2nd floor walls. Install bunker gear lockers.

Justification

There will continue to be more damages to the interior of the station costing the city more money to replace interior components of the structure. The water that leaks into the interior when it rains causes wetness in walls creating mildew and mold. This is a safety hazard. Rusting will continue to occur to metal surfaces if not refinished. Showers will begin, if not already leaking water into structural components.

Expenditures		2019	2020	2021	2022	2023	Total
Construction/Rehab				139,000			139,000
Inspection				5,560			5,560
Design				152,900			152,900
Contingency				13,900			13,900
	Total			311,360			311,360
Funding Sources		2019	2020	2021	2022	2023	Total
G.O. Bond 2018				311,360			311,360
	Total			311,360			311,360

Budget Impact/Other

City of Corpus Christi, Texas

Project # 18180G Project Name Fire Station # 6 Rehab- Roof Type Reconditioning-Asset Longevit Department Fire Department Useful Life 25 years Contact Fire Chief Category Building Rehabilitation Priority 2 Critical- Asset Condition\longe



Description

Repair, replacement and upgrades of the roof at Fire Station 6. Station 6 -There are two types of roofing systems on this roof: The first is a lowslope roof consisting of built-up roofing without aggregate. The second is a steep-slope roof covered with clay tile. The low-slope roof is beyond its typical design life presenting cracking throughout and has failures at joints and vents. The steep-slope roof is in acceptable condition.

Status Active

Justification

Maintain the Fire Station to provide an adequate facility to house firefighters, equipment, and medical supplies in order to provide the necessary emergency response to the citizens and public.

Expenditures		2019	2020	2021	2022	2023	Total
Construction/Rehab			24,250				24,250
Inspection			1,090				1,090
Design			2,997				2,997
Contingency			2,725				2,725
Engineering Svc			3,000				3,000
	Total		34,062				34,062
Funding Sources		2019	2020	2021	2022	2023	Total
G.O. Bond 2018			34,062				34,062
	Total		34,062				34,062

Budget Impact/Other

City of Corpus Christi, Texas

Project #18180HProject NameFire Station #7 Emergency Generator

TypeEquipmentUseful Life25 yearsCategoryCapital Equipment/System

Department Fire Department Contact Fire Chief Priority 1 Critical-Health & Safety



Status Active

Description

Replace and upgrade the current stand-by electrical generator distribution system including the automatic transfer switch in order to include additional building loads such as HVAC at Fire Station 7. The existing stand-by generator is not of sufficient size, rated in kVA, to provide emergency power to all preferred loads within the fire station. This includes the HVAC system. The current automatic transfer switch is sized in accordance with the existing, and undersized, stand-by generator. The current in service equipment is both near end of service life as well as undersized for the preferred additional loads which includes the HVAC equipment.

Justification

Maintain the Fire Station to provide an adequate facility with the proper power needed to house firefighters, equipment, and medical supplies in order to provide the necessary emergency response to the citizens and public while there is no electrical power at the fire station. The fire stations are 24/7/365 facilities that firefighters respond from. Ambulances and fire trucks require to be connected to electrical power while the engine is not running inside the stations. The ambulances must be plugged in to run the a/c unit due to the storage of medications on the unit.

Expenditures		2019	2020	2021	2022	2023	Total
Inspection				2,312			2,312
Design			6,357				6,357
Contingency				5,780			5,780
Capital Equipment				56,792			56,792
Engineering Svc			200	800			1,000
	Total		6,557	65,684			72,241
Funding Sources		2019	2020	2021	2022	2023	Total
G.O. Bond 2018			6,557	65,684			72,241
	Total _		6,557	65,684			72,241

Budget Impact/Other

City of Corpus Christi, Texas

Project # 18180HA Project Name Fire Station #7 Roof Repair Type Reconditioning-Asset Longevit Department Fire Department Useful Life 25 years Contact Fire Chief Category Site Improvements Priority 2 Critical- Asset Condition\longe Status Active Status Active

Repair, replacement and upgrades of the roof at Fire Station 7. There are two types of roofing systems on this roof: The first is a low-slope roof consisting of modified bitumen. The second is a steep-slope roof covered with clay tile. The low-slope roof has leaking issues around the curbs and around the roof penetrations particularly the attic vents. The low-slope roof needs to be replaced. The steep-slope roof is in average condition.

Justification

Maintain the Fire Station to provide an adequate facility to house firefighters, equipment, and medical supplies in order to provide the necessary emergency response to the citizens and public. There will continue to be more damages to the interior of the station costing the city more money to replace interior components of the structure and growth of mold causing respiratory problems for employees and the public.

Expenditures		2019	2020	2021	2022	2023	Total
Construction/Rehab				26,250			26,250
Inspection				1,090			1,090
Design			2,998				2,998
Contingency				2,725			2,725
Engineering Svc			300	700			1,000
	Total		3,298	30,765			34,063
Funding Sources		2019	2020	2021	2022	2023	Total
G.O. Bond 2018			3,298	30,765			34,063
	Total		3,298	30,765			34,063

Budget Impact/Other

City of Corpus Christi, Texas

Project # 18180I

 Project Name
 Fire St.8 Emergency Generator

 Type
 Reconditioning-Asset Longevit
 Depa

Useful Life 25 years Category Building Rehabilitation Department Fire Department Contact Fire Chief Priority 2 Critical- Asset Condition\longe



Description

Replace and upgrade the current stand-by electrical generator distribution system including the automatic transfer switch in order to include additional building loads such as HVAC at Fire Station 8. The fire stations are 24/7/365 facilities that firefighters respond from. Ambulances and fire trucks require to be connected to electrical power while the engine is not running inside the stations. The ambulances must be plugged in to run the air due to the storage of medications on the unit. The stations need to have the ale connected to emergency power to maintain adequate temperatures inside the stations for medical supplies and the proper rehabilitation of firefighters between emergency calls. Fire stations also become hubs for other city employees, PD and utilities, during disasters and other emergency situations.

Status Active

Justification

Maintain the Fire Station to provide an adequate facility with the proper power needed to house firefighters, equipment, and medical supplies in order to provide the necessary emergency response to the citizens and public while there is no electrical power at the fire station. The ambulances carry medications that need to in an air-cooled environment or the medications will be ruined. These supplies along with other medical supplies are also keep inside the station in the storage lockers. Firefighters and employees will not be able to rehab properly between emergency calls and other work duties which can lead to injury and illness. The existing stand-by generator is not of sufficient size, rated in kVA, to provide emergency power to all preferred loads within the fire station. This includes the HVAC system. The current automatic transfer switch is sized in accordance with the existing, and undersized, stand-by generator. The current in service equipment is both near end of service life as well as undersized for the preferred additional loads which includes the HVAC equipment.

Expenditures		2019	2020	2021	2022	2023	Total
Construction/Rehab				51,520			51,520
Inspection				2,061			2,061
Design			5,668				5,668
Contingency				4,152			4,152
Engineering Svc			200	800			1,000
	Total		5,868	58,533			64,401
Funding Sources		2019	2020	2021	2022	2023	Total
G.O. Bond 2018			5,868	58,533			64,401
	Total		5,868	58,533			64,401

Budget Impact/Other

City of Corpus Christi, Texas

Project # 18180IA

Project Name Fire St. 8- Hazmat Mechanical Electrical Upgrades

TypeReconditioning-Asset LongevitUseful Life25 yearsCategoryBuilding Rehabilitation

Department Fire Department Contact Fire Chief Priority 2 Critical- Asset Condition\longe

Status Active



Description

Hazmat Central - Perform heat load calculations to size the air conditioning system correctly. Replace the air handling unit, condensing unit, ductwork and related equipment. Seal openings of old exhaust openings that are unused. Replace small heating unit in the bathroom. Replace main electrical distribution equipment and the buildings grounding and ground grid system. Demolish all of the existing ductwork and HVAC closet. Redesign HVAC system to improve air conditioning efficiency reusing newer air handler and replacing old one. Replace the UV Jackets on the refrigerant lines serving both condensing units and the bathroom exhaust fans. Upgrade several components of the electrical system including adding convenience outlets throughout the station including GFI circuits, lighting improvements, electrical panelboard up-grades to include equipment grounding throughout and earth ground system improvement. Install fire alarm system.

Justification

Maintain the Fire Department facilities to provide an adequate facility with the proper equipment in order to provide the necessary emergency response and non-emergency functions for the employees, citizens, public, and all visitors. Will continue to have electrical issues and poor ventilation in the station. The hazmat central facility houses very expensive hazardous materials response equipment that needs to be in a climate-controlled environment. There need to be adequate ventilation in the building to reduce the possibility of illness to employees and public. There will continue to be issue with the electrical system at both locations causing more maintenance issues and possibly fire or injury to employees.

Expenditures	20	19	2020	2021	2022	2023	Total
Construction/Rehab				178,038			178,038
Inspection				7,162			7,162
Design			19,694				19,694
Contingency				15,903			15,903
Engineering Svc			1,000	2,000			3,000
	Total		20,694	203,103			223,797
Funding Sources	2(019	2020	2021	2022	2023	Total
G.O. Bond 2018			20,694	203,103			223,797
	Total		20,694	203,103			223,797

Budget Impact/Other

City of Corpus Christi, Texas

Project # 18180J

Project Name Fire St.9 Emergency Generator /HVAC upgrades

TypeReconditioning-Asset LongevitUseful Life25 yearsCategoryBuilding Rehabilitation

Department Fire Department Contact Fire Chief Priority 2 Critical- Asset Condition\longe

Status Active



Description

Replace and upgrade the current stand-by electrical generator distribution system in order to include additional building loads such as HVAC at Fire Station 8. The building will require equipment upgrades and/or alterations to HVAC systems in order to have all systems functions efficiently and meet current code requirements. Replace the split unit air conditioner. The HVAC closet layout and connections to ductwork need to be redesigned in order to allow for future maintenance and service. HVAC technician will need to investigate inside of all ductwork to determine if it has deteriorated and in need of replacement or if it can be professional cleaned. If needed, replace all ductwork and registers. Remove window unit and seal opening properly. Replace both bathroom exhaust fans. Replace and upgrade the current stand-by electrical generator distribution system including the automatic transfer switch in order to include additional building loads such as HVAC at Fire Station 9.

Justification

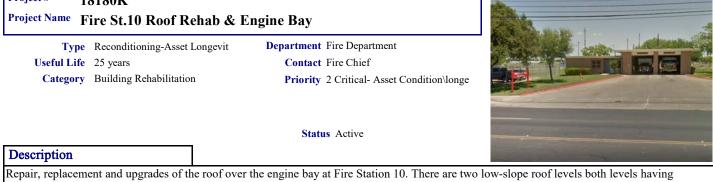
Maintain the Fire Station to provide an adequate facility with the proper power needed to house firefighters, equipment, and medical supplies in order to provide the necessary emergency response to the citizens and public while there is no electrical power at the fire station. The ambulances carry medications that need an air-cooled environment or the medications will be ruined. These supplies along with other medical supplies are also keep inside the station in the storage lockers.

Expenditures		2019	2020	2021	2022	2023	Total
Construction/Rehab				82,557			82,557
Inspection				3,302			3,302
Design			9,082				9,082
Contingency				5,256			5,256
Engineering Svc			1,000	2,000			3,000
	Total		10,082	93,115			103,197
Funding Sources		2019	2020	2021	2022	2023	Total
G.O. Bond 2018			10,082	93,115			103,197
	Total		10,082	93,115			103,197

Budget Impact/Other

City of Corpus Christi, Texas

Project # 18180K



Repair, replacement and upgrades of the roof over the engine bay at Fire Station 10. There are two low-slope roof levels both levels having modified bitumen membrane systems. The lower section above the living area is in good condition and was replaced 3-4 years ago. However, there is a noticeable gap between the overlapping membranes adjacent to the upper roof area. The upper low-slope roof is in poor condition and appears to be original to the building. It has several leaking issues. The upper low-slope roof needs to be replaced and resloped to provide positive drainage. The noticeable gap between the overlapping membranes adjacent to the upper roof will also need to be addressed and repaired.

Justification

Maintain the Fire Station to provide an adequate facility to house firefighters, equipment, and medical supplies in order to provide the necessary emergency response to the citizens and public. There are two low-slope roofs. The lower low-slope roof area is in good condition and was replaced 3-4 years ago. However, there is a noticeable gap between the overlapping membranes adjacent to the upper roof area. The upper low-slope roof is in poor condition and appears to be original to the building. It has several leaking issues. The upper low-slope roof meeds to be replaced and re-sloped to provide positive drainage. The noticeable gap between the overlapping membranes adjacent to the upper roof will also need to be addressed and repaired. There will continue to be more damage to the interior of the station costing the city more money to replace interior components of the structure. The water that leaks in the engine room when it rains causes wet floors and standing water that increases the risk of slips and falls. This is a safety hazard.

Expenditures		2019	2020	2021	2022	2023	Total
Construction/Rehab				53,800			53,800
Inspection				2,152			2,152
Design			5,918				5,918
Contingency				3,380			3,380
Engineering Svc			500	1,500			2,000
	Total		6,418	60,832			67,250
Funding Sources		2019	2020	2021	2022	2023	Total
G.O. Bond 2018			6,418	60,832			67,250
	Total		6,418	60,832			67,250

Budget Impact/Other

City of Corpus Christi, Texas

Project # 18180L

Project Name Fire ST11 Mechanical, Elec. & Fire Alarm Rehab

TypeReconditioning-Asset LongevitUseful Life25 yearsCategoryBuilding Rehabilitation

Department Fire Department Contact Fire Chief Priority 2 Critical- Asset Condition\longe

Status Active



Description

Update the electrical distribution system. Add convenience outlets throughout especially in the dorm area and upgrading GFI circuits where applicable. Improve lighting throughout both interior and exterior. Improve electrical connections in apparatus bay. Electrical distribution panelboard upgrades to include equipment grounding throughout. Earth ground system verification and improvement. Correct existing electrical installations and cable/conduit routings. Install fire alarm system.

Justification

Maintain the Fire Department facilities to provide an adequate facility with the proper equipment in order to provide the necessary emergency response and non-emergency functions for the employees, citizens, public, and all visitors. The main electrical distribution panelboards are in need of replacement. Panelboards are 40+ years old and obsolete. The building lacks an adequate amount and placement of convenience receptacles. Lighting throughout the building is less than adequate in various locations. There is an absence of GFI circuit protection throughout. There are also numerous existing electrical installations and cable/conduit routings that are in disrepair and in need of correction. There is no fire alarm system in place . Will continue to have electrical issues in the station. There will be issues with the electrical system causing more maintenance issues and possibly fire or injury to employees.

Expenditures	2019	2020	2021	2022	2023	Total
Construction/Rehab			90,781			90,781
Inspection			3,631			3,631
Design			9,985			9,985
Contingency			9,078			9,078
נ	Fotal		113,475			113,475
Funding Sources	2019	2020	2021	2022	2023	Total
G.O. Bond 2018			113,475			113,475
	Total		113,475			113,475

Budget Impact/Other

City of Corpus Christi, Texas

Project # 18180MA Project Name Fire St.12 Emergency Generator Type Equipment Useful Life 10 years Contact Fire Chief Category Capital Equipment/System Priority 1 Critical-Health & Safety

Description

Project will consist of replacement and upgrade to the current stand-by electrical generator distribution system including the automatic transfer switch in order to include additional building loads such as HVAC at Fire Station 12. Replace and upgrade the current stand-by electrical generator distribution system in order to include additional building loads such as HVAC at Fire Station 12. The fire stations are 24/7 /365 facilities that firefighters respond from. The ambulances must be plugged in to maintain adequate temperatures inside the stations for medical supplies and the proper rehabilitation of firefighters between emergency calls.

Justification

Maintain the Fire Station to provide an adequate facility with the proper power needed to house firefighters, equipment, hazmat supplies, and medical supplies in order to provide the necessary emergency response to the citizens and public while there is no electrical power at the fire station. The existing stand-by generator is not of sufficient size.

Expenditures		2019	2020	2021	2022	2023	Total
Construction/Rehab				56,500			56,500
Inspection				2,266			2,266
Design			6,215				6,215
Contingency				5,656			5,656
	Total		6,215	64,422			70,637
Funding Sources		2019	2020	2021	2022	2023	Total
G.O. Bond 2018			6,215	64,422			70,637
	Total		6,215	64,422			70,637

Budget Impact/Other

City of Corpus Christi, Texas

Project #18180MProject NameFire St12 Mechanical, Elec. & Fire Alarm Rehab

TypeImprovement/AdditionsUseful Life25 yearsCategoryBuilding Rehabilitation

Department Fire Department Contact Fire Chief Priority 5 Needed- Deficient Services

Status Active



Description

Replace air handlers with new ones including gas fired heating. Replace refrigerant lines. Clean or replace ductwork throughout building. Replace heaters in the apparatus bay. Replace sump pump and crawl space. Update the electrical distribution system. Add convenience outlets throughout especially in the dorm area and upgrading GFI circuits where applicable. Improve lighting throughout both interior and exterior. Improve electrical connections in apparatus bay. Electrical distribution panel board upgrades to include equipment grounding throughout. Earth ground system verification and improvement. Correct existing electrical installations and cable/conduit routings. Install fire alarm system.

Justification

Maintain the Fire Department facilities to provide an adequate facility with the proper equipment in order to provide the necessary emergency response and non-emergency functions for the employees, citizens, public, and all visitors

Expenditures		2019	2020	2021	2022	2023	Total
Construction/Rehab				138,766			138,766
Inspection				5,551			5,551
Design				15,264			15,264
Contingency				13,876			13,876
	Total			173,457			173,457
Funding Sources		2019	2020	2021	2022	2023	Total
G.O. Bond 2018				173,457			173,457
Т	Total			173,457			173,457

Budget Impact/Other

City of Corpus Christi, Texas

Project # 18180N Project Name Fire St.13 Mechanical, Elec. & Fire Alarm Rehb Type Unassigned Department Fire Department Useful Life 25 years Contact Fire Chief Category Capital Equipment/System Priority 2 Critical- Asset Condition\longe Status Active

Replace heater in the apparatus bay. Replace exhaust hood over kitchen stove. Replace water heater. Replace exhaust fans in bathrooms. Repair drainage trenches by filing in or determine if drains work properly and repair. Update the electrical distribution system. Add convenience outlets throughout the station and upgrade GFI circuits where applicable. Improve lighting throughout both interior and exterior. Improve electrical connections in apparatus bay. Electrical distribution panel board upgrades to include equipment grounding throughout. Earth ground system verification and improvement. Correct existing electrical installations and cable/conduit routings. Install fire alarm system. Clean or replace ductwork throughout building depending on outcome of inspection from qualified firm.

Justification

Mechanical closet is in poor condition. One of the gas fired heaters in the bay in poor condition and non-functioning. The refrigerant lines from the units to the air handling units are in poor condition. The restrooms exhaust fans are missing or not functioning causing rust in various locations in the restroom. The kitchen exhaust hood not working properly. The drainage trenches along the front and rear of the vehicle bays have become damaged and are trip hazards. The building lacks an adequate amount and placement of convenience receptacles. Lighting throughout the building is less than adequate in various locations. There is an absence of GFI circuit protection throughout. There are also numerous existing electrical installations and cable/conduit routings that are in disrepair and in need of correction. There is no fire alarm system in place. Will continue to have electrical issues in the station. There will be issues with the electrical system causing more maintenance issues and possibly fire or injury to employees. We will have more problems with rust and deterioration of interior components.

Expenditures	2019	2020	2021	2022	2023	Total
Construction/Rehab			133,667			133,667
Inspection			5,347			5,347
Design			14,703			14,703
Contingency			13,366			13,366
Το	tal		167,083			167,083
Funding Sources	2019	2020	2021	2022	2023	Total
G.O. Bond 2018			167,083			167,083
T	otal		167,083			167,083

Budget Impact/Other

City of Corpus Christi, Texas

Project # 18180NA Project Name Fire St. 13 Roof Rehab

TypeReconditioning-Asset LongevitUseful Life25 yearsCategoryBuilding Rehabilitation

Department Fire Department Contact Fire Chief Priority 2 Critical- Asset Condition\longe

Status Active



Description

Repair, replacement and upgrades of the roof at Fire Station 13. There are two low-slope roof levels with both levels having modified bitumen membrane systems. The lower section above the living area is in poor condition, showing ponding over 40 percent of the surface. Significant leaks run down the wall. The lower section of the roof should be replaced along with the roof insulation providing positive drainage greater than 1/4" per foot with scupper detailing that avoids ponding. The upper roof level above the engine bay is in average condition with no major issues but has some cracks and sealant degradation that should be addressed.

Justification

Maintain the Fire Station to provide an adequate facility to house firefighters, equipment, and medical supplies in order to provide the necessary emergency response to the citizens and public. Significant leaks run down the walls. The upper roof level above the engine bay is in average condition with no major issues but has some cracks and sealant degradation that should be addressed. There will continue to be more damage to the interior of the station costing the city more money to replace interior components of the structure. The water that leaks into the interior when it rains causes wet floors and standing water that increases the risks of slips and falls. This is a safety hazard.

Expenditures	2019	2020	2021	2022	2023	Total
Construction/Rehab			45,000			45,000
Inspection			1,800			1,800
Design			4,950			4,950
Contingency			4,500			4,500
Т	'otal		56,250			56,250
Funding Sources	2019	2020	2021	2022	2023	Total
G.O. Bond 2018			56,250			56,250
]	Fotal		56,250			56,250

Budget Impact/Other

City of Corpus Christi, Texas

Project # 181800 Project Name Fire St14 Emergency Generator Type Equipment Department Fire Department Useful Life 10 years Contact Fire Chief Category Capital Equipment/System Priority 1 Critical-Health & Safety Status Active Description Replace and upgrade the current stand-by electrical generator distribution system including the automatic transfer switch in order to include additional building loads such as HVAC at Fire Station 14. Replace and upgrade the current stand-by electrical generator distribution system in la The fire attring on 2M/7 10(56 for iblicing the for for but mereased for the station of the station

additional building loads such as HVAC at Fire Station 14. Replace and upgrade the current stand-by electrical generator distribution system in order to include additional building loads such as HVAC at Fire Station 14. The fire stations are 24/7 /365 facilities that firefighters respond from. Ambulances and fire trucks require to be connected to electrical power while the engine is not running inside the stations. The ambulances must be plugged in to run the ale unit due to the storage of medications on the unit. The stations need to have the ale connected to emergency power to maintain adequate temperatures inside the stations for medical supplies and the proper rehabilitation of firefighters between emergency calls. Fire stations also become hubs for other city employees, PD and utilities, during disasters and other emergency situations.

Justification

Maintain the Fire Station to provide an adequate facility with the proper power needed to house firefighters, equipment, hazmat supplies, and medical supplies in order to provide the necessary emergency response to the citizens and public while there is no electrical power at the fire station. The existing stand-by generator is not of sufficient size, rated in kVA, to provide emergency power to all preferred loads within the fire station.

Expenditures		2019	2020	2021	2022	2023	Total
Construction/Rehab				51,520			51,520
Inspection				2,061			2,061
Design				5,668			5,668
Contingency				5,152			5,152
	Total			64,401			64,401
Funding Sources		2019	2020	2021	2022	2023	Total
G.O. Bond 2018				64,401			64,401
	Total			64,401			64,401

Budget Impact/Other

City of Corpus Christi, Texas

Project #18180QProject NameFire St.16 Roof Improvements and Upgrades

TypeReconditioning-Asset LongevitUseful Life25 yearsCategoryBuilding Rehabilitation

Department Fire Department Contact Fire Chief Priority 2 Critical- Asset Condition\longe

Status Active



Description

Th project at Fire Station 16 will consist of a roof improvement and upgrades of the metal roof and siding. Additional work will include: Exterior walls- The existing metal wall panels, projected fascia panels & facia soffit panels need to be replaced with new metal panels and fasteners. Roof-The existing metal roof, ridge cap, rake trim, & gutter is to be cleaned and prepared to receive new fluid applied elastomeric coating system & one of the vent caps are to be replaced. Exterior walls - The existing exterior metal wall panels, projected facia panels & facia soffit panels meet the foundation. Many of these rusted areas allow rainwater to enter the building. In addition, most of the exposed fasteners are rusted/corroded & eventually will no longer anchor the panels to the building structure. Roof - The existing standing seam metal roof is in good condition except at the ridge cap, perimeter trim and gutter. In addition, one of the two exhaust vents are fitted with a sheet metal cap which will need to be replaced with a manufactured cap similar to the other. The stainless-steel ridge cap fasteners are rusted and there are locations where sealant is cracked between the cap and the roof. The perimeter rake trim is also attached to the metal roof with rusted exposed fasteners. The roof, along the gutter sides, also has corroded exposed fasteners.

Justification

Maintain the Fire Station to provide an adequate facility to house firefighters, equipment, and medical supplies in order to provide the necessary emergency response to the citizens and public. There will continue to be more damage to the interior of the station costing the city more money to replace interior components of the structure and potentially the main support frame. The water that leaks into the interior when it rains causes wet floors and standing water that increases the risk of slips and falls.

Expenditures	2019	2020	2021	2022	2023	Total
Construction/Rehab			127,800			127,800
Inspection			5,112			5,112
Design		14,058				14,058
Contingency			9,780			9,780
Engineering Svc		500	2,500			3,000
Тс	otal	14,558	145,192			159,750
Funding Sources	2019	2020	2021	2022	2023	Total
G.O. Bond 2018		14,558	145,192			159,750
Т	otal	14,558	145,192			159,750

Budget Impact/Other

PUBLIC HEALTH AND SAFETY FISCAL YEAR 2021 CIP PROGRAM LONG-RANGE

PUBI	LIC HEALTH AND SAFETY LONG-RANGE CIP	FY 23-24	FY 24-25	FY 25-26	FY 26-27	FY 27-28	FY 28-29	FY 29-30	Long-Range FY 24-30
SEQ	Project Name	Year 4	Year 5	Year 6	Year 7	Year 8	Year 9	Year 10	TOTALS
LR 1	Fire St.17 Driveway Extension	84,800							84,800
Extend dri	veway from current rear drive out to street on Yorkton	wn Blvd. to provid	le full drive throu	gh capabilities at	Fire Station 17				
LR 2	Fire Dpt Warehouse ADA Bathroom Improvements	65,000							65,000
Remodel b	athrooms to make an ADA compliant unisex bathroon	n and another bat	throom with a she	ower.					
LR 3	Fire Station #10 Demo and Replacement	5,741,778							5,741,778
The projec	t will include the appropriate demolition and removal	of an older fire st	ation(1965) and	replace it with and	d modern, energy	y efficient public	safety facility.	-	
LR 4	Fire Station #8 Demo and Replacement	5,737,773							5,737,773
The propo	sed construction project will include the appropriate d	emolition and ren	noval of fire station	on (1955) and rep	lace it with effici	ent public safety	facility.		
LR 5	Fire Station #3 Demo and Replacement	7,239,977							7,239,977
The propo	sed construction project will include the appropriate d	emolition and ren	noval of fire station	on (1954) and rep	lace it with effici	ent public safety	facility.		
LR 6	Police Substation Calallen Area	237,000	2,294,250						2,531,250
Project is t	to obtain a cinder block building to house a Police sub	station in the Cala	allen area; staion	wil only be used f	for muster.				
LR 7	MetroCon Emergency Operations Center			23,437,000					23,437,000
Emergency	v shelter similar to the Del Mar College dome at 20,00	00 sf.							
LR 8	Breakwater Renovation	8,202,000							8,202,000
Marina bre	akwater is designed to reduce wave energies to marin	na facilities and v	essels stored and	I navigating within	marina channels	5.			
LR 9	Continued Salt Flats Levee Improvements tem is an integral component of the downtown flood p	rataction system	The leves requi	rac improvamento	(maintananca ta	oncura custom u	2,000,000	arby	2,000,000
		Solution system	. The levee requi	res improvements,				eny.	
LR 10 Marina bre	Phase 2 Breakwater Repairs (McGee Beach) akwater is designed to reduce wave energies to mari	na facilities and v	essels stored and	navigating within	marina channels	3,750,000			3,750,000
	Continued Kinney & Power Street Pump Station								
LR 11 Pump Stat	Improvements ions built in 1947, is downtown flood protection syste	m; these two pun	np stations to rer	nove all water from	m the area during	2,000,000 g a significant st	orm event.		2,000,000
LR 12	Continued McGee Beach Nourishment / Boat Basin								
	Dredging nsists of dredging marina area; the material will be us	ed to re-nourish I	McGee Beach. A	wider beach helps	s the seawall surv	200,000 vive a storm of lo	1,000,000		1,200,000
LR 13	Breakwater Repairs- Sunfish (Phase II)		500.000	E 000 000					5,500,000
	akwater is designed to reduce wave energies to marin	na facilities and v	500,000 essels stored and	5,000,000 I navigating within	marina channels	5.			5,500,000
LR 14	Barge Dock Improvements			250,000	1,000,000				1,250,000
Project wil	l consist of improvements to the current dock used fo	r the marina barg	e.	,			<u>.</u>	<u>.</u>	
LR 15	Continued Seawall Capital Repairs	200,000	1,000,000	200,000	1,000,000	200,000	1,000,000	1,000,000	4,600,000
Marina bre	akwater is designed to reduce wave energies to marin	na facilities and v	essels stored and	l navigating within	marina channels	5.			
LR 16	Museum of Science and History Parking Lot	500,000							500,000
This projec	t will repair the Museum of Science and History parki	ng lot.							
PUBLIC	HEALTH & SAFETY LONG-RANGE CIP TOTAL:	27,508,328	3,794,250	28,887,000	2,000,000	6,150,000	4,000,000	1,000,000	73,339,578



City of Corpus Christi, Texas

STREETS CIP

Obligation to the Future





CITY OF CORPUS CHRISTI STREETS PROGRAM

Street quality has an impact on every resident, business and visitor to our City. It affects property values, accessibility to businesses, schools, and residential areas and impacts the quality of life of our citizens. The FY 2020–2021 Street Capital Improvement Program contains projects that maintain or improve roadway infrastructure, ensure adequate street lighting, comply with the Americans with Disability Act (ADA) requirements and promotes safe and efficient traffic flow.

The Street Improvement Plan (SIP) is a strategy addressing maintenance and repair of the City's entire street system. Residential Street improvements are the final element of the SIP for program development, funding, and execution. Residential Street Rebuild Program (RSRP) was authorized as part of the 2016 and 2018 General Obligation Bond package. Over 50% of the City's residential streets are in poor condition, and the RSRP is the first step towards addressing the situation. Finalization of street selection criteria, evaluation matrix and process steps ("RSRP Guiding Principles") are complete and the Work Plan was approved by City Council. Additional funding was also approved by voters in 2018 which authorized up to 6 cents in additional Property Tax Levy for these purposes.

The FY 2020-2021 Street Capital Improvement Program focuses heavily on construction of the remaining projects approved in prior bond elections and proposes multiple plans for groups of residential street projects. These costs are incorporated in the street bid packages and utility costs are included in the street CIP section.

The City of Corpus Christi continues to maximize project funding by actively seeking joint participation with other governmental entities to complete street projects with a maximum benefit for citizens. Significant financial participation has been secured through the Metropolitan Planning Organization (MPO) from Federal Highway Administration and Texas Department of Transportation (TxDOT) funding.

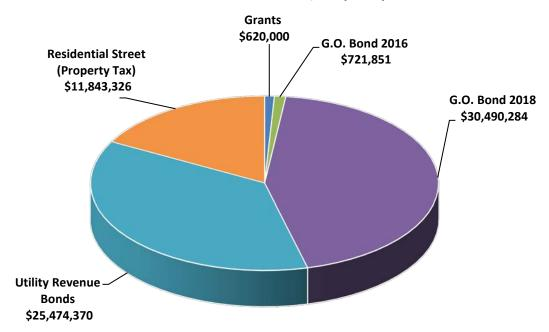
Bond 2020 proposed street projects are not part of the FY 2020-2021 short-range budget because the Bond election will occur past the approval date of the Capital Budget. If approved by voters an amendment to the budget will be brought to City Council.

Included in the long-range Street Program are proposed streets for the future General Obligation Street Bond. The proposed streets were selected based primarily due to their conditions; all city streets' conditions are periodically reviewed and this list maybe updated at the time of the reassessments.

STREETS

	YEAR ONE (2020 -2021	YEAR TWO 2021- 2022	-	2022- 2023
TOTAL PROGRAMMED EXPENDITURES	\$ 69,149,831	\$ 33,316,428	\$	23,454,566
FUNDING				
Grants	\$ 620,000			
G.O. Bond Prior			\$	49,100
G.O. Bond 2016	\$ 721,851	\$ 1,443,703		
G.O. Bond 2018	\$ 30,490,284	\$ 8,320,000	\$	4,234,751
Utility Revenue Bonds	\$ 25,474,370	\$ 11,552,725	\$	7,170,715
Residential Street (Property Tax)	\$ 11,843,326	\$ 12,000,000	\$	12,000,000
	\$ 69,149,831	\$ 33,316,428	\$	23,454,566
Streets	\$ 43,675,461	\$ 21,763,703	\$	16,283,851
Water Infrastructure	\$ 5,508,031	\$ 2,886,948	\$	1,423,848
Wastewater Infrastructure	\$ 4,807,613	\$ 2,914,620	\$	1,324,420
Storm Water Infrastructure	\$ 14,644,826	\$ 5,167,828	\$	4,304,428
Gas Infrastructure	\$ 513,900	\$ 583,329	\$	118,019
TOTAL PROGRAMMED FUNDS:	\$ 69,149,831	\$ 33,316,428	\$	23,454,566

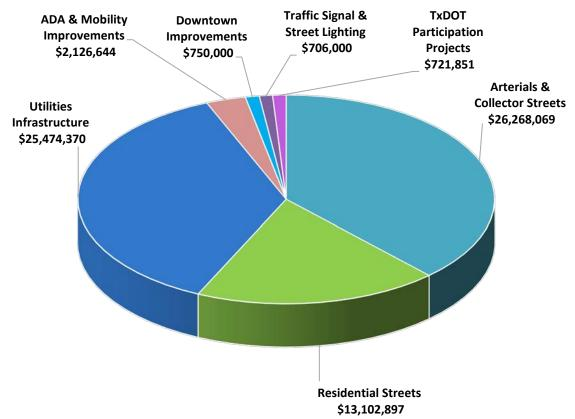
Streets FY 2021 CIP: \$69,149,831



STREETS

FY 2021 CIP EXPENDITURES BY PROJECT TYPE

Arterials & Collector Streets Residential Streets Utilities Infrastructure ADA & Mobility Improvements Downtown Improvements Traffic Signal & Street Lighting TxDOT Participation Projects	\$ \$ \$ \$ \$ \$ \$	26,268,069 13,102,897 25,474,370 2,126,644 750,000 706,000 721,851 69,149,831
Streets Water Infrastructure Wastewater Infrastructure Storm Water Infrastructure Gas Infrastructure	\$ \$ \$ \$ \$	43,675,461 5,508,031 4,807,613 14,644,826 513,900
TOTAL PROGRAMMED FUNDS:	\$	69,149,831



Streets FY 2021 CIP: \$69,149,831

STREET DEPARTMENT SHORT-RANGE CIP

	STREETS SHORT-RANGE CIP	As of April 2020	Funding Programed for FY 20-21	Funding Programed for FY 21-22	Funding Programed for FY 22-23	Short-Range FY21-23
Project #	Project Name	Encumbrances & Remaining Budget	Year 1	Year 2	Year 3	TOTALS
E17037	ADA Improvements	2,176,690				-
18002A	ADA Improvements (Bond 2018)	1,093,247	1,256,644			1,256,644
18004A	Airline Rd - (SPID to McArdle Rd)		4,912,069			4,912,069
18005A	Alameda St - (Louisiana St to Chamberlain St)	358,700	3,720,750	1,104,750		4,825,500
18006A	Alternative Mobility Improvements		870,000			870,000
E15106	Ayers Street - Pedestrian Improvements / Turn Lane	12,579,100				-
18007A	Beach Ave - (DE- Gulfbreeze to Causeway Blvd)				2,184,400	2,184,400
18008A	Brawner Pkwy - (Kostoryz Rd to Carroll Ln)		2,950,000			2,950,000
18009A	Calallen Dr - (Red Bird Ln to Burning Tree Ln)			1,200,000	852,500	2,052,500
18010A	Callicoatte Rd - (Up River Rd to IH 37)		2,160,000			2,160,000
18011A	Castenon St - (Trojan Dr to Delgado St)				1,078,001	1,078,001
19001	Developer Participation Projects	5,160,805				-
18165A	Downtown Lighting Improvements		650,000			650,000
18012A	Downtown Pedestrian Safety Improvements		100,000	750,000		850,000
18014A	Everhart Road - (SPID to Holly Rd)	12,949,707				-
18015A	Everhart Road - (SPID to McArdle Rd)		1,188,000	1,204,700		2,392,700
E15110	Flato Road - (Agnes St to Bates Rd)	3,145,183				-
18019A	Frio St /Hacala St/ Dorado St Corridor	2,973,601				-
18020A	Gollihar Rd - (Crosstown Expwy to Greenwood Dr)	4,334,850	2,884,400			2,884,400
170371	Holly Road - (Crosstown Fwy to Greenwood Dr)	380,017				-
18021A	Holly Road - (Rodd Field Rd to Ennis Joslin Rd)	4,496,437				-
18034A	JFK Causeway Access Road Improvements			3,250,000		3,250,000
18023A	Junior Beck Dr - (Bear Ln to Dead End)		1,821,000	1,315,910		3,136,910
18024A	Laguna Shores Rd - (Hustlin Hornet to Caribbean)	4,860,600				-
18025A	Laguna Shores Rd - (Mediterranean Dr to Wyndale St)	5,643,717				-
18026A	Laguna Shores Rd - (SPID to Graham Dr)	5,799,600				-
E12103	Leopard St - (Crosstown Expressway to Palm Dr)	6,829,611				-
18027A	Leopard St - (Palm Dr to Nueces Bay Blvd)	181,397	3,620,000	2,485,000		6,105,000
18029A	Lipes Blvd - (Yorktown Blvd to Sun Wood Dr)	2,824,000	3,116,000			3,116,000
18030A	Long Medow Dr - (St Andrews Dr to Hunt Dr)			1,496,500	1,846,800	3,343,300
18031A	McArdle Road - (Carroll Ln to Kostoryz Rd)			2,749,800		2,749,800
E12101	Morgan Ave - (S.Staples St to Crosstown)	5,922,307				-
18028A	N. Lexington Blvd - (Leopard St to Hopkins Rd)	2,537,100	2,400,000			2,400,000
18033A	North Beach Area Primary Access				2,626,800	2,626,800
18163A	North Beach Coastal Protection	67,863				-
18162A	North Beach Gulfspray Ave Ped/Bike Access				300,000	300,000
20271	Ocean Drive (Louisiana Ave to Ennis Joslin Rd)	14,500,000				
170062	Park Road 22 Bridge	15,506,990				-
21036	Poth Lane Sidewalk Improvements, Phase 1	371,300				-
21037	Poth Lane Sidewalk Improvements, Phase 2	371,300				-
E17019	Residential Street Rebuild Program Bond 2016	1,234,585				-
18164A	Residential Streets	14,952,959	15,904,804	14,566,065	14,566,065	45,036,934
E15112	Rodd Field Road Expansion - (Saratoga to Yorktown)	5,467,614				-
18041A	S. Staples St - (Kostoryz Rd to Baldwin Blvd)	799,000	12,480,746			12,480,746
E17036	Six Points Intersection Improvements	3,418,370				-
18042A	Slough Road (Rodd Field Rd to Amethyst Dr)	1,245,000				-

	STREETS SHORT-RANGE CIP	As of April 2020	Funding Programed for FY 20-21	Funding Programed for FY 21-22	Funding Programed for FY 22-23	Short-Range FY21-23
Project #	Project Name	Encumbrances & Remaining Budget	Year 1	Year 2	Year 3	TOTALS
18040A	South Oso Parkway - (S. Staples St to S. Oso Pkwy)		926,000			926,000
18044A	Strasboug Dr - (Riom St to Greoble Dr)		3,238,567			3,238,567
18045A	Street Lighting Improvements			500,000		500,000
18153A	Sunnybrook Road Sidewalk Improvements, Phase 1	521,000				-
18153B	Sunnybrook Road Sidewalk Improvements, Phase 2	521,000				-
18046A	Swantner Dr - (Texan Tr to Indiana Ave)	4,872,850				-
E15113	Traffic Signal and Lighting Improvements	36,696				-
18047A	Traffic Signal Improvements	294,000	706,000			706,000
18048A	TxDOT Participation /Traffic Mgmt			1,250,000		1,250,000
E17038	TxDOT Participation Projects		721,851	1,443,703		2,165,554
18049A	Wooldridge Rd - (Everhart Rd to Cascade Dr)		3,523,000			3,523,000
	STREETS SHORT-RANGE CIP TOTAL:	148,427,196	69,149,831	33,316,428	23,454,566	125,920,825

STREET AVAILABLE FUNDING	As of April 2020	Funding Programed for FY 20-21	Funding Programed for FY 21-22	Funding Programed for FY 22-23	Short-Range FY21-23
Revenue Source	Encumbrances & Remaining Budget	Year 1	Year 2	Year 3	TOTALS
Grants	1,334,400	620,000			620,000
General Fund	8,500,000				
G.O. Bond Prior	12,137,104			49,100	49,100
G.O. Bond 2012	7,329,750				-
G.O. Bond 2014	10,053,849				-
G.O. Bond 2016	9,438,542	721,851	1,443,703		2,165,554
G.O. Bond 2018	27,326,158	30,490,284	8,320,000	4,234,751	43,045,035
Revenue Bonds	51,641,460	25,474,370	11,552,725	7,170,715	44,197,810
Residential Street (Property Tax)	3,028,307	11,843,326	12,000,000	12,000,000	35,843,326
Tax Increment Financing District	6,766,816				-
Type A/B Sales Tax	10,870,810				-
STREET FUNDING TOTAL:	148,427,196	69,149,831	33,316,428	23,454,566	125,920,825

Г

City of Corpus Christi, Texas

Project #]	E17037		
Project Name	ADA Improvemen	ıts	
• •	e Reconditioning-Asset		
Useful Life	e 25 years	Contact Director of Public Work	
Category	y Street-Rehabilation	Priority 2 Critical- Asset Condition\longe Status Active	
Description			
Street Preventat remaining funds with Disabilities	ive Maintenance Progr s (\$200K) are planned t	of City-wide ADA Accessibility improvements. The prin am (SPMP) project to maximize resources and the City's for individual projects that will be prioritized in a workpla- me individual projects are also planned as City match to b	overall Street Improvement Plan (SIP). The an and coordinated with Committee for Persons
Justification		1	
Consistency wit all street constru	-	Plan; Policy Statements pp. 25-32; Transportation Master	Plan. ADA improvements are a requirement for

Expenditures		2019	2020	2021	2022	2023	Total
Construction/Rehab			2,176,690				2,176,690
	Total		2,176,690				2,176,690
Funding Sources		2019	2020	2021	2022	2023	Total
G.O. Bond 2016			2,176,690				2,176,690
	Total		2,176,690				2,176,690

Budget Impact/Other

There is no direct operational budget impact. ADA improvements are required for all street construction projects.

City of Corpus Christi, Texas

Type Improvement/Add	tions	Denai	rtment Street Dep	partment			
eful Life 25 years	10113	Contact Director of Public Works				A Company	
ategory Street-Rehabilation	1	Priority 1 Critical-Health & Safety				and the	
		Stat	us Active				
otion		Stat			1.2		
Street Preventative Mainte ation associated improven umber will be added for ea	ents from th	ne 2003 ADA		n and coordinat	ion with Comm	nittee for Perso	ns with Disa
ation associated improven	nents from th ach years SP	ne 2003 ADA MP program	1			nittee for Perso	ns with Disa
ation associated improven umber will be added for ea eation	nents from th ach years SP	ne 2003 ADA MP program	1			2023	ns with Disa
ation associated improven umber will be added for ea eation ncy with the Comprehensi	nents from th ach years SP	ne 2003 ADA	n nts pp. 25-32; Ti	ansportation M	aster Plan		
ation associated improven umber will be added for ea ation ncy with the Comprehensi Expenditures	nents from th ach years SP	ne 2003 ADA	nts pp. 25-32; Ti 2020	ansportation M	aster Plan		Total
ation associated improven umber will be added for ea eation ncy with the Comprehensi Expenditures Construction/Rehab	nents from th ach years SP ve Plan; Pol	ne 2003 ADA MP program licy Statemen 2019	nts pp. 25-32; Tr 2020 1,093,247 1,093,247	ansportation M 2021 1,256,644 1,256,644	aster Plan 2022	2023	Total 2,349,891 2,349,891
ation associated improven umber will be added for ea eation ncy with the Comprehensi Expenditures Construction/Rehab Funding Sources	nents from th ach years SP ve Plan; Pol	ne 2003 ADA	nts pp. 25-32; Tr 2020 1,093,247 1,093,247 2020	ansportation M 2021 1,256,644 1,256,644 2021	aster Plan		Total 2,349,891 2,349,891 Total
ation associated improven umber will be added for ea eation ncy with the Comprehensi Expenditures Construction/Rehab	nents from th ach years SP ve Plan; Pol	ne 2003 ADA MP program licy Statemen 2019	nts pp. 25-32; Tr 2020 1,093,247 1,093,247	ansportation M 2021 1,256,644 1,256,644	aster Plan 2022	2023	Total 2,349,891 2,349,891

City of Corpus Christi, Texas

Project # 18004A Project Name Airline Rd (SPID to McArdle Rd) Department Street Department Type Reconditioning-Asset Longevit Useful Life 25 years Contact Director of Public Works Category Street-Rehabilation Priority 2 Critical- Asset Condition\longe Status Active Description This project consists of reconstruction of existing roadway with new pavement, curb & gutter, sidewalk, ADA compliant curb ramps, signage, pavement markings, traffic signalization improvements, and concrete bus pads. Consideration will be given for improvements to bike mobility per the adopted MPO bicycle mobility plan. Justification Consistency with the Comprehensive Plan; Policy Statements pp. 25-32; Transportation Master Plan This project will replace aging utilities where applicable, improve the road to accommodate heavier traffic flows and provide a safer driving experience. **Expenditures** 2019 2020 2021 2022 2023 Total Construction/Rehab 1,812,069 1,812,069 Storm Water-St. 1,245,000 1,245,000 WasteWater-St 875,000 875,000 Water-St. 875,000 875,000 Gas-St. 105,000 105,000 4,912,069 4,912,069 Total **Funding Sources** 2019 2020 2021 2022 2023 Total G.O. Bond 2018 1,812,069 1,812,069 **Revenue Bonds** 3,100,000 3,100,000 4,912,069 4,912,069 Total

Budget Impact/Other

City of Corpus Christi, Texas

Project # 18005A Project Name Alameda Street (Louisianna St to Chamberlain St) Department Street Department Type Reconditioning-Asset Longevit Useful Life 25 years Contact Director of Public Works Category Street-Rehabilation Priority 2 Critical- Asset Condition\longe Status Active Description This project consists of reconstruction of existing roadway with new pavement, curb & gutter, sidewalk, ADA compliant curb ramps, signage, pavement markings, traffic signalization improvements, and concrete bus pads. Consideration will be given for improvements to bike mobility per the adopted MPO bicycle mobility plan. Justification Consistency with the Comprehensive Plan; Policy Statements pp. 25-32; Transportation Master Plan This project will replace aging utilities where applicable, improve the road to accommodate heavier traffic flows and provide a safer driving experience. **Expenditures** 2019 2020 2021 2022 2023 Total Construction/Rehab 358,700 2,580,000 2,938,700 Storm Water-St. 1,140,750 1,140,750 WasteWater-St 505,000 505,000 Water-St. 458,000 458,000 Gas-St. 141,750 141,750 358,700 3,720,750 1,104,750 5,184,200 Total **Funding Sources** 2019 2020 2021 2022 2023 Total G.O. Bond 2018 2,580,000 2,580,000 G.O. Bond Prior 358,700 358,700 **Revenue Bonds** 1,140,750 1,104,750 2,245,500 3,720,750 Total 1,104,750 5,184,200 358,700

Budget Impact/Other

City of Corpus Christi, Texas

Project # 18006A Project Name Alternative Mobility Improvements Type Improvement/Additions Department Street Department Useful Life 25 years Contact Director of Public Works Category Street-Rehabilation Priority 1 Critical-Health & Safety

Description

Implementation of signage, pavement markings, and other infrastructure elementss as part of the implementation of the Strategic Plan for Active Mobility to improve the safety and functionality of the Bicycle Mobility Network

Justification

Consistency with the Comprehensive Plan; Policy Statements pp. 25-32; Transportation Master Plan. This project will replace aging utilities where applicable, improve the road to accommodate heavier traffic flows and provide a safer driving experience.

Expenditures		2019	2020	2021	2022	2023	Total
Construction/Rehab				802,000			802,000
Testing				4,100			4,100
Inspection				7,100			7,100
Design				20,000			20,000
Contingency				22,600			22,600
Engineering Svc				7,100			7,100
Admin Reimbursement				6,100			6,100
Misc (Ad, Print,Etc)				1,000			1,000
T	Fotal			870,000			870,000
Funding Sources		2019	2020	2021	2022	2023	Total
G.O. Bond 2018				250,000			250,000
Metropolitan Planning Organization				620,000			620,000
	Total			870,000			870,000

Budget Impact/Other

City of Corpus Christi, Texas

Project # E15106

Project Name Ayers Street (Pedestrian Improvements & Turn Lane)

TypeReconditioning-Asset LongevitUseful Life25 yearsCategoryStreet-Rehabilation

 Department
 Street Department

 Contact
 Director
 of
 Public
 Works

 Priority
 2 Critical- Asset Condition\longe



Description

This project addresses pedestrian and vehicular safety along Ayers Corridor from SPID to Gollihar Road. Roadway improvements include new center turn lane with designated turn lanes at intersections of Ayers Street & Mansheim Blvd. and Ayers Street & Sunnybrook Road. Pedestrian improvements include crosswalks, new sidewalks, curb & gutter, ADA ramps, and storm water lines. Through an Interlocal Agreement with RTA, pedestrian improvements will be extended from Gollihar Road to bus transfer station at intersection of Ayers Street & Port Avenue. Traffic signal upgrades are planned under a separate joint City/TxDOT Highway Safety Improvement Program. (HSIP)

Status Active

Justification

Consistency with the Comprehensive Plan; Policy Statements pp. 25-32; Transportation Master Plan. This project will replace aging utilities where applicable, improve the road to accommodate heavier traffic flows and provide a safer driving experience.

Expenditures		2019	2020	2021	2022	2023	Total
Construction/Rehab		5,476,864					5,476,864
Storm Water-St.		4,965,054					4,965,054
WasteWater-St		336,141					336,141
Water-St.		1,781,591					1,781,591
Gas-St.		19,450					19,450
	Total	12,579,100					12,579,100
Funding Sources		2019	2020	2021	2022	2023	Total
G.O. Bond 2014		5,476,864					5,476,864
Revenue Bonds		7,102,236					7,102,236
	Total	12,579,100					12,579,100

Budget Impact/Other

There is no direct operational budget impact.

City of Corpus Christi, Texas

Project #18007AProject NameBeach Ave (DE- Gulfbreeze to Causeway Blvd)

TypeReconditioning-Asset LongevitUseful Life25 yearsCategoryStreet-Rehabilation

 Department
 Street Department

 Contact
 Director
 of
 Public
 Works

 Priority
 2 Critical- Asset Condition\longe

Status Active



Description

Beach Avenue is the northern most interchange road onto U.S. HWY 181. It is a two-way, two lane road bounded by E. Causeway Boulevard and the dead end beyond Gulf Breeze Boulevard. It is recommended this project include reconstruction of an existing two-lane roadway including storm water drainage, wastewater, and water utilities be updated, and curb & gutter, sidewalk, and roadway be reconstructed. The improvements to Beach Avenue will need to be coordinated with the improvements planned by the City under the North Beach Access Management Initiative Project. The proposed improvements for this project will include a three-lane roadway from E. Causeway Boulevard to Timon Boulevard and a two-lane roadway extending from Timon to the existing park at the eastern end of Beach Avenue. The project includes 5' ADA sidewalks, consistent with the C-1 Collector designation in the Urban Transportation Plan. The project includes pavement restoration, upgraded signage, pavement markings, ADA ramps, water, wastewater, and gas utility improvements, and storm water improvements as necessary. Due to the new TXDOT Harbor Bridge future increases to the traffic flow should be taken into consideration by performing a detailed traffic analysis during the preliminary design to forecast the proposed traffic increase.

Justification

Consistency with the Comprehensive Plan; Policy Statements pp. 25-32; Transportation Master Plan. This project will replace aging utilities where applicable, improve the road to accommodate heavier traffic flows and provide a safer driving experience.

Expenditures		2019	2020	2021	2022	2023	Total
Construction/Rehab						1,000,000	1,000,000
Design						49,100	49,100
Storm Water-St.						607,500	607,500
WasteWater-St						273,000	273,000
Water-St.						254,800	254,800
	Total					2,184,400	2,184,400
Funding Sources		2019	2020	2021	2022	2023	Total
G.O. Bond 2018						1,000,000	1,000,000
G.O. Bond Prior						49,100	49,100
Revenue Bonds						1,135,300	1,135,300
	Total					2,184,400	2,184,400

Budget Impact/Other

City of Corpus Christi, Texas

Project # 18008A Project Name Brawner Pkwy (Kostoryz Rd to Carroll Ln) Department Street Department **Type** Reconditioning-Asset Longevit Useful Life 25 years Contact Director of Public Works Category Street-Rehabilation Priority 2 Critical- Asset Condition\longe Status Active Description Reconstruction of existing 4-lane roadway (North Brawner and South Brawner, divided by wide ditch median) with new pavement, curb & gutter, sidewalks, ADA compliant curb ramps, signage, pavement markings, traffic signalization improvements, and illumination improvements. Justification Consistency with the Comprehensive Plan; Policy Statements pp. 25-32; Transportation Master Plan. This project will replace aging utilities where applicable, improve the road to accommodate heavier traffic flows and provide a safer driving experience. **Expenditures** 2019 2020 2021 2022 2023 Total Construction/Rehab 1,500,000 1,500,000 Storm Water-St. 750,000 750,000 WasteWater-St 300,000 300,000 Water-St. 200,000 200,000 Gas-St. 200,000 200,000 2,950,000 2,950,000 Total **Funding Sources** 2019 2020 2021 2022 2023 Total G.O. Bond 2018 1,500,000 1,500,000 **Revenue Bonds** 1,450,000 1,450,000 2,950,000 2,950,000 Total

Budget Impact/Other

City of Corpus Christi, Texas

Project # 18009A Project Name Calallen Dr (Red Bird Ln to Burning Tree Ln) Department Street Department Type Reconditioning-Asset Longevit Useful Life 25 years Contact Director of Public Works Category Street-Rehabilation Priority 2 Critical- Asset Condition\longe Status Active Description This project consists of reconstruction of existing roadway with new pavement, curb & gutter, sidewalk, ADA compliant curb ramps, signage, pavement markings, traffic signalization improvements, and concrete bus pads. Consideration will be given for improvements to bike mobility per the adopted MPO bicycle mobility plan. Justification Consistency with the Comprehensive Plan; Policy Statements pp. 25-32; Transportation Master Plan. This project will replace aging utilities where applicable, improve the road to accommodate heavier traffic flows and provide a safer driving experience. **Expenditures** 2019 2020 2021 2022 2023 Total Construction/Rehab 725,000 275,000 1,000,000 Storm Water-St. 475,000 475,000 WasteWater-St 262,500 262,500 Water-St. 262,500 262,500 Gas-St. 52,500 52,500 1,200,000 852,500 2,052,500 Total **Funding Sources** 2019 2020 2021 2022 2023 Total G.O. Bond 2018 725,000 275,000 1,000,000 **Revenue Bonds** 475,000 577,500 1,052,500 1,200,000 852,500 2,052,500 Total **Budget Impact/Other**

City of Corpus Christi, Texas

Project #18010AProject NameCallicoatte Rd (Up River Rd to IH 37)

TypeReconditioning-Asset LongevitUseful Life25 yearsCategoryStreet-Rehabilation

 Department
 Street Department

 Contact
 Director
 of
 Public
 Works

 Priority
 2 Critical- Asset Condition\longe



Status Active

Description

This project consists of reconstruction of existing roadway with new pavement, curb & gutter, sidewalk, ADA compliant curb ramps, signage, pavement markings, traffic signalization improvements, and concrete bus pads. Consideration will be given for improvements to bike mobility per the adopted MPO bicycle mobility plan.

Justification

Consistency with the Comprehensive Plan; Policy Statements pp. 25-32; Transportation Master Plan. This project will improve the road and accommodate heavier traffic flows and provide a safer driving experience.

Expenditures		2019	2020	2021	2022	2023	Total
Construction/Rehab				900,000			900,000
Storm Water-St.				546,750			546,750
WasteWater-St				337,500			337,500
Water-St.				315,000			315,000
Gas-St.				60,750			60,750
	Total			2,160,000			2,160,000
Funding Sources		2019	2020	2021	2022	2023	Total
G.O. Bond 2018				900,000			900,000
Revenue Bonds				1,260,000			1,260,000
	Total			2,160,000			2,160,000

Budget Impact/Other

Г

٦

City of Corpus Christi, Texas

Reconstruction of existing 2-lane roadway with 2 lane nproved signage, pavement markings, and ADA ram Justification Consistency with the Comprehensive Plan; Policy Statecommodate heavier traffic flows and provide a safe Expenditures 2019 Construction/Rehab Storm Water-St. Funding Sources 2011 G.O. Bond 2018 Revenue Bonds Total	elgedo St)		1 Line		interests .
improved signage, pavement markings, and ADA ram Justification Consistency with the Comprehensive Plan; Policy Sta accommodate heavier traffic flows and provide a safe Expenditures 2019 Construction/Rehab Storm Water-St. Total G.O. Bond 2018 Revenue Bonds	Department Street Do Contact Directo Priority 2 Critica	1 1 1 1 1 1 1 1 1 1 1 1 1 1 1 1 1 1 1			
Reconstruction of existing 2-lane roadway with 2 lane improved signage, pavement markings, and ADA ram Justification Consistency with the Comprehensive Plan; Policy Sta accommodate heavier traffic flows and provide a safe Expenditures 2019 Construction/Rehab Storm Water-St. Funding Sources 201 G.O. Bond 2018 Revenue Bonds Total	Status Active		1.2		m
Consistency with the Comprehensive Plan; Policy Sta accommodate heavier traffic flows and provide a safe Expenditures 2019 Construction/Rehab Storm Water-St. Total 2017 G.O. Bond 2018 Revenue Bonds Total					
Consistency with the Comprehensive Plan; Policy Sta accommodate heavier traffic flows and provide a safe Expenditures 2019 Construction/Rehab Storm Water-St. Total 2017 G.O. Bond 2018 Revenue Bonds Total					
Expenditures 2019 Construction/Rehab Storm Water-St. Total					
Construction/Rehab Storm Water-St. Total Funding Sources 201 G.O. Bond 2018 Revenue Bonds Total	9 2020	2021	2022	2023	Total
Funding Sources 201 G.O. Bond 2018				409,751	409,751
Funding Sources 201 G.O. Bond 2018 Revenue Bonds Total				668,250	668,250
G.O. Bond 2018 Revenue Bonds Total				1,078,001	1,078,001
Revenue Bonds Total	19 2020	2021	2022	2023	Total
Total				409,751	409,751
				668,250	668,250
				1,078,001	1,078,001
Dudget Import/Other					
Budget Impact/Other There is no projected operational impact with this pro-					

Г

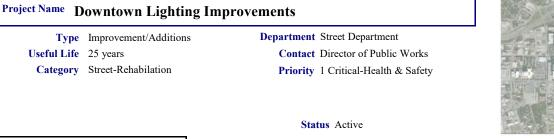
1

City of Corpus Christi, Texas

roject # roject Name	19001 Developer Part	icipation]	Projects			the arts of		-	Nº20#
Ту	pe Reconditioning-As	set Longevit	Depa	rtment Street Dep	partment			4	ALC: NO
Useful L	ife 25 years		C	ontact Director	of Public	Works	No and an		
Catego	ory Street-Rehabilation	1	Р	riority 2 Critical-	Asset Condition	n\longe		1.5.9	Tor \$
			Stat	tus Active		4	and a la	TAL	B
Description	L								790887
	acture within new dev new project number w					2. i ununi 15 u		. e.i.d 155005 III	2012,2
Consistency v	n with the Comprehensi arger projects.	ve Plan; Poli	cy Statemer	nts pp. 25-32; Tr	ansportation N	faster Plan. Bo	nd issues will l	everage City	funding
Consistency v to construct la	with the Comprehensi arger projects.	ve Plan; Poli			•				funding
Consistency v o construct la	with the Comprehensi arger projects. E xpenditures	ve Plan; Poli	cy Statemer 2019	2020	ansportation N	faster Plan. Bo 2022	nd issues will 1 2023	Total	funding
Consistency v o construct la	with the Comprehensi arger projects.	ve Plan; Poli			•				funding
Consistency v o construct la	with the Comprehensi arger projects. E xpenditures	ve Plan; Poli		2020	•			Total	funding
Consistency v o construct la 	with the Comprehensi arger projects. Expenditures Construction/Rehab			2020 5,160,805	•			Total 5,160,805	funding
Consistency v o construct la E C	with the Comprehensi arger projects. E xpenditures		2019	2020 5,160,805 5,160,805	2021	2022	2023	Total 5,160,805 5,160,805	funding -
Consistency v o construct la <u>F</u> C	with the Comprehensi arger projects. Expenditures Construction/Rehab		2019	2020 5,160,805 5,160,805 2020	2021	2022	2023	Total 5,160,805 5,160,805 Total	funding -
to construct la <u>F</u> C	with the Comprehensi arger projects. Expenditures Construction/Rehab Funding Sources G.O. Bond 2012	Total	2019	2020 5,160,805 5,160,805 2020 2,638,685	2021	2022	2023	Total 5,160,805 5,160,805 Total 2,638,685	funding - -
Consistency v to construct la <u>F</u> C	with the Comprehensi arger projects. Expenditures Construction/Rehab Funding Sources G.O. Bond 2012 G.O. Bond 2016		2019	2020 5,160,805 5,160,805 2020 2,638,685 2,522,120	2021	2022	2023	Total 5,160,805 5,160,805 5,160,805 2,638,685 2,522,120	funding

City of Corpus Christi, Texas

Project # 18165A





Description

This project consists of prioritized lighting improvements along the north/south corridors to the downtown streets.

Justification

Consistency with the Comprehensive Plan; Policy Statements pp. 25-32; Transportation Master Plan. This project will improve the road and accommodate heavier traffic flows and provide a safer driving experience.

Expenditures	2019	2020	2021	2022	2023	Total
Construction/Rehab				473,000		473,000
Testing				11,000		11,000
Inspection				18,400		18,400
Design				42,100		42,100
Contingency				69,700		69,700
Engineering Svc				18,400		18,400
Admin Reimbursement				16,000		16,000
Misc (Ad, Print,Etc)				1,400		1,400
Tot	al			650,000		650,000
Funding Sources	2019	2020	2021	2022	2023	Total
G.O. Bond 2018				650,000		650,000
То	tal			650,000		650,000

Budget Impact/Other

City of Corpus Christi, Texas

Project # 18012A Project Name Downtown Pedestrain Safety Improvements Type Improvement/Additions Department Useful Life 25 years Contact Director of Public Works Category Street-Rehabilation Priority 1 Critical-Health & Safety



Description

This project consists of pedestrian safety improvements including new crosswalks, signage, pedestrian signals, and traffic signals at select cross streets in the downtown area. Additionally, the project continues initiatives from previous bond projects to reduce traffic congestion while improving public safety and access in the downtown area.

Justification

Consistency with the Comprehensive Plan; Policy Statements pp. 25-32; Transportation Master Plan. This project will improve the road and accommodate heavier traffic flows and provide a safer driving experience.

Expenditures	2019	2020	2021	2022	2023	Total
Construction/Rehab			100,000	540,000		640,000
Testing				14,314		14,314
Inspection				24,040		24,040
Design				55,000		55,000
Contingency				70,000		70,000
Engineering Svc				24,040		24,040
Admin Reimbursement				20,606		20,606
Misc (Ad, Print,Etc)				2,000		2,000
Tot	al		100,000	750,000		850,000
Funding Sources	2019	2020	2021	2022	2023	Total
G.O. Bond 2018			100,000	750,000		850,000
То	tal		100,000	750,000		850,000

Budget Impact/Other

City of Corpus Christi, Texas

Useful Life 25 years Category Street-Rehabilation	partment Street Dep Contact Director Priority 2 Critical-	of Public		Contraction and	RHAD
Category Street-Rehabilation					P
s	Priority 2 Critical-	Asset Condition			SVERMART RO
			longe		and a second
	tatus Active				
Description					De la parcin desair (53)
nage, pavement markings, traffic signalization improve	ements, and concre	te sus paus.			
istification					
Expenditures 2019	2020	2021	2022	2023	Total
Construction/Rehab	4,908,076	2021	2022	2023	4,908,076
Construction/Rehab Storm Water-St.	4,908,076 897,484	2021	2022	2023	4,908,076 897,484
Construction/Rehab Storm Water-St. WasteWater-St	4,908,076 897,484 2,949,464	2021	2022	2023	4,908,076 897,484 2,949,464
Construction/Rehab Storm Water-St. WasteWater-St Water-St.	4,908,076 897,484 2,949,464 4,019,875	2021	2022	2023	4,908,076 897,484 2,949,464 4,019,875
Construction/Rehab Storm Water-St. WasteWater-St Water-St. Gas-St.	4,908,076 897,484 2,949,464 4,019,875 174,808	2021	2022	2023	4,908,076 897,484 2,949,464 4,019,875 174,808
Construction/Rehab Storm Water-St. WasteWater-St Water-St.	4,908,076 897,484 2,949,464 4,019,875	2021	2022	2023	4,908,076 897,484 2,949,464 4,019,875
Construction/Rehab Storm Water-St. WasteWater-St Water-St. Gas-St.	4,908,076 897,484 2,949,464 4,019,875 174,808	2021 2021	2022 2022	2023	4,908,076 897,484 2,949,464 4,019,875 174,808
Construction/Rehab Storm Water-St. WasteWater-St Water-St. Gas-St. Total	4,908,076 897,484 2,949,464 4,019,875 174,808 12,949,707				4,908,076 897,484 2,949,464 4,019,875 174,808 12,949,707
Construction/Rehab Storm Water-St. WasteWater-St Water-St. Gas-St. Total Funding Sources 2019	4,908,076 897,484 2,949,464 4,019,875 174,808 12,949,707 2020				4,908,076 897,484 2,949,464 4,019,875 174,808 12,949,707 Total

City of Corpus Christi, Texas

Project # 18015A Project Name Everhart Road (SPID to McArdle Rd) Department Street Department Type Reconditioning-Asset Longevit Useful Life 25 years Contact Director of Public Works Category Street-Rehabilation Priority 2 Critical- Asset Condition\longe Status Active Description This project consists of reconstruction of existing roadway with new pavement, curb & gutter, sidewalk, ADA compliant curb ramps, signage, pavement markings, traffic signalization improvements, and concrete bus pads. Consideration will be given for improvements to bike mobility per the adopted MPO bicycle mobility plan. Justification Consistency with the Comprehensive Plan; Policy Statements pp. 25-32; Transportation Master Plan. This project will improve the road and accommodate heavier traffic flows and provide a safer driving experience. **Expenditures** 2019 2020 2021 2022 2023 Total Construction/Rehab 500,000 670.000 1,170,000 688,000 Storm Water-St. 688,000 WasteWater-St 278,700 278,700 Water-St. 243,000 243,000 Gas-St. 13,000 13,000 1,188,000 1,204,700 2,392,700 Total **Funding Sources** 2019 2020 2021 2022 2023 Total 670,000 G.O. Bond 2018 500,000 1,170,000 **Revenue Bonds** 1,222,700 688,000 1,209,700 1,188,000 1,204,700 2,392,700 Total

Budget Impact/Other

City of Corpus Christi, Texas

Project # Project Na	E15110 me Flato Road (Ag	nes St to) Bates Rd)				·	
	Type Reconditioning-As	, 	,	tment Street Do	epartment			
Usefu	ul Life 25 years	C		ontact Directo	or of Public	Works	~ 1	
Cat	tegory Street-Rehabilatior	ı	Pr	iority 2 Critica	l- Asset Condition	n\longe	AN AL	
			Statu	s Active				
Descripti	ion							
vasiewalei	r, and storm water. Storm	n water will	l be conveyed	to outfall at B	ates Road and in	nto a new unde	erground storm j	sipe to Enterprize
Justifica Consistenc		ve Plan; Po	blicy Statemen	ts pp. 25-32; 7	Fransportation N	Master Plan. 7	This project will	
Justifica Consistenc	tion cy with the Comprehensi licable, improve the road	ve Plan; Po	blicy Statemen nodate heavier	ts pp. 25-32; 7	Fransportation N and provide a sa	Master Plan. 7 afer driving ex	This project will perience.	replace aging util
Justifica Consistenc	tion cy with the Comprehensi licable, improve the road Expenditures	ve Plan; Po	olicy Statemen nodate heavier 2019	ts pp. 25-32; 7	Fransportation N	Master Plan. 7	This project will	replace aging util
Justifica Consistenc	tion cy with the Comprehensi licable, improve the road Expenditures Construction/Rehab	ve Plan; Po	blicy Statemen nodate heavier 2019 1,662,950	ts pp. 25-32; 7	Fransportation N and provide a sa	Master Plan. 7 afer driving ex	This project will perience.	replace aging util Total 1,662,950
Justifica Consistenc	tion cy with the Comprehensi licable, improve the road <u>Expenditures</u> Construction/Rehab Storm Water-St.	ve Plan; Po	Dicy Statemen nodate heavier 2019 1,662,950 1,229,502	ts pp. 25-32; 7	Fransportation N and provide a sa	Master Plan. 7 afer driving ex	This project will perience.	replace aging util Total 1,662,950 1,229,502
Justifica Consistenc	tion cy with the Comprehensi licable, improve the road Expenditures Construction/Rehab Storm Water-St. WasteWater-St	ve Plan; Po	2019 1,662,950 1,229,502 130,560	ts pp. 25-32; 7	Fransportation N and provide a sa	Master Plan. 7 afer driving ex	This project will perience.	replace aging util Total 1,662,950 1,229,502 130,560
Justifica Consistenc	tion cy with the Comprehensi licable, improve the road <u>Expenditures</u> Construction/Rehab Storm Water-St.	ve Plan; Po	Dicy Statemen nodate heavier 2019 1,662,950 1,229,502	ts pp. 25-32; 7	Fransportation N and provide a sa	Master Plan. 7 afer driving ex	This project will perience.	replace aging util Total 1,662,950 1,229,502
Justifica Consistenc	tion cy with the Comprehensi licable, improve the road Expenditures Construction/Rehab Storm Water-St. WasteWater-St Water-St.	ve Plan; Po I to accomn	2019 1,662,950 1,229,502 130,560 122,171 3,145,183	ts pp. 25-32; 7 • traffic flows : 2020	Fransportation N and provide a sa 2021	Master Plan. 7 afer driving ex 2022	This project will perience.	Total 1,662,950 1,229,502 130,560 122,171 3,145,183
Justifica Consistenc	tion cy with the Comprehensi licable, improve the road Expenditures Construction/Rehab Storm Water-St. WasteWater-St Water-St. Eunding Sources	ve Plan; Po I to accomn	2019 1,662,950 1,229,502 130,560 122,171 3,145,183 2019	ts pp. 25-32; 7	Fransportation N and provide a sa	Master Plan. 7 afer driving ex	This project will perience.	Total 1,662,950 1,229,502 130,560 122,171 3,145,183 Total
Justifica Consistenc	tion cy with the Comprehensi licable, improve the road Expenditures Construction/Rehab Storm Water-St. WasteWater-St Water-St.	ve Plan; Po I to accomn	2019 1,662,950 1,229,502 130,560 122,171 3,145,183 2019 1,662,950	ts pp. 25-32; 7 • traffic flows : 2020	Fransportation N and provide a sa 2021	Master Plan. 7 afer driving ex 2022	This project will perience.	Total 1,662,950 1,229,502 130,560 122,171 3,145,183 Total 1,662,950
Justifica Consistenc	tion cy with the Comprehensi licable, improve the road Expenditures Construction/Rehab Storm Water-St. WasteWater-St Water-St. Eunding Sources	ve Plan; Po I to accomn	2019 1,662,950 1,229,502 130,560 122,171 3,145,183 2019	ts pp. 25-32; 7 • traffic flows : 2020	Fransportation N and provide a sa 2021	Master Plan. 7 afer driving ex 2022	This project will perience.	Total 1,662,950 1,229,502 130,560 122,171 3,145,183 Total

City of Corpus Christi, Texas

Project # 18019A Project Name Frio St /Hacala St/ Dorado St Corridor Type Reconditioning-Asset Longevit Department Street Department Useful Life 25 years Contact Director of Public Works Category Street-Rehabilation Status Active

Description

Rehabilitation of the existing 2-lane corridor, with new pavement, sidewalks, ADA compliant curb ramps, signage, pavement markings, and illumination improvements. Consideration will be given to better align the pavement widths of Frio, Dorado and Hacala with increased widths to both Dorado and Hacala.

Justification

Consistency with the Comprehensive Plan; Policy Statements pp. 25-32; Transportation Master Plan. This project will improve the road and accommodate heavier traffic flows and provide a safer driving experience.

Expenditures		2019	2020	2021	2022	2023	Total
Construction/Rehab			1,120,422				1,120,422
Storm Water-St.			1,235,308				1,235,308
WasteWater-St			346,543				346,543
Water-St.			267,636				267,636
Gas-St.			3,692				3,692
	Total		2,973,601				2,973,601
Funding Sources		2019	2020	2021	2022	2023	Total
G.O. Bond 2018			1,122,464				1,122,464
Revenue Bonds			1,851,137				1,851,137
	Total		2,973,601				2,973,601

Budget Impact/Other

City of Corpus Christi, Texas

Project # 18020A Project Name Gollihar Rd (Crosstown Expwy to Greenwood) Type Reconditioning-Asset Longevit Department Street Department Useful Life 25 years Contact Director of Public Works Category Street-Rehabilation Priority 2 Critical- Asset Condition\longe



Description

This project consists of reconstruction of existing roadway with new pavement, curb & gutter, sidewalk, ADA compliant curb ramps, signage, pavement markings, traffic signalization improvements, and concrete bus pads. Consideration will be given for improvements to bike mobility per the adopted MPO bicycle mobility plan.

Status Active

Justification

Consistency with the Comprehensive Plan; Policy Statements pp. 25-32; Transportation Master Plan. This project will improve the road and accommodate heavier traffic flows and provide a safer driving experience.

Expenditures		2019	2020	2021	2022	2023	Total
Construction/Rehab			2,700,000	1,000,000			3,700,000
Design		191,800					191,800
Storm Water-St.			1,634,850				1,634,850
WasteWater-St				942,200			942,200
Water-St.				942,200			942,200
	Total	191,800	4,334,850	2,884,400			7,411,050
Funding Sources		2019	2020	2021	2022	2023	Total
G.O. Bond 2018			2,700,000	1,000,000			3,700,000
G.O. Bond Prior		191,800					191,800
Revenue Bonds			1,634,850	1,884,400			3,519,250
	Total	191,800	4,334,850	2,884,400			7,411,050

Budget Impact/Other

City of Corpus Christi, Texas

Project # Project Nam	170371 ^{ne} Holly Road (Ct	wn Free [,]	way to Gre	enwood)					
,	Type Reconditioning-As	set Longevit	Depart	tment Street De	epartment				
	Life 25 years	-		ontact Directo	or of Public	Works	a state		
Cate	egory Street-Rehabilation		Pri	iority 2 Critical	l- Asset Conditior	ı\longe			al Track
Descriptio	on			Status rica,	C				The second second
lane roadwa and has been	riginally a joint City/TxE ay. Based on state fundi on re-designed with full r planned for 2023. Utility	ing limitatic	ons, this projection and wideni	et has been rev ing as a 3-lane	vised and now h roadway with	as two phases. planning for Ph	Phase 1 will be	fully funded by th	he City
Justificati	ion								
	y with the Comprehensiv ate heavier traffic flows					1aster Plan. Thi	s project will in	nprove the road an	ıd
	Expenditures		2019	2020	2021	2022	2023	Total	
-	Construction/Rehab		380,017					380,017	
-		Total	380,017					380,017	
	Funding Sources		2019	2020	2021	2022	2023	Total	
	G.O. Bond 2012		380,017					380,017	
		Total	380,017					380,017	
	mpact/Other								

City of Corpus Christi, Texas

Project # 18021A Project Name Holly Road (Rodd Field Rd to Ennis Joslin Rd) HOLLY ROAD dd Field Rd to Ennis Jor Department Street Department Type Improvement/Additions Useful Life 25 years Contact Director of Public Works Category Street-Rehabilation Priority 2 Critical- Asset Condition\longe Status Active Description Reconstruction and widening of existing 2-lane roadway with roadside ditches to a 3-lane roadway with new pavement, curb & gutter, sidewalk, ADA compliant curb ramps, signage, and pavement markings. Consideration will be given for improvements to bike mobility per the adopted MPO bicycle mobility plan. Justification Consistency with the Comprehensive Plan; Policy Statements pp. 25-32; Transportation Master Plan. This project will improve the road and accommodate heavier traffic flows and provide a safer driving experience. **Expenditures** 2019 2020 2021 2022 2023 Total Construction/Rehab 2,212,734 2,212,734 Storm Water-St. 921,514 921,514 WasteWater-St 12,832 12,832 Water-St. 1,276,117 1,276,117 Gas-St. 73,240 73,240 4,496,437 4,496,437 Total **Funding Sources** 2019 2020 2021 2022 2023 Total **Revenue Bonds** 2,283,703 2,283,703 Type A/B Sales Tax 2,212,734 2,212,734 4,496,437 4,496,437 Total

Budget Impact/Other

There is no direct operational budget impact.

City of Corpus Christi, Texas

Project # 18034A Project Name JFK Causeway Access Road Improvements Department Street Department Type Reconditioning-Asset Longevit Useful Life 25 years Contact Director of Public Works Category Street-Rehabilation Priority 2 Critical- Asset Condition\longe Status Active Description This project consists of access road public safety enhancements and improvements at eastern approach of the JFK bridge including pavement rehab, widening, illumination/lighting, new markings and signage. This project may inculde additonal traffic congestion and safety improvements along the Park Road 22 corridor within the available funding. Justification Consistency with the Comprehensive Plan; Policy Statements pp. 25-32; Transportation Master Plan. This project will improve the road and accommodate heavier traffic flows and provide a safer driving experience.

Expenditures		2019	2020	2021	2022	2023	Total
Construction/Rehab					1,500,000		1,500,000
Storm Water-St.					783,000		783,000
WasteWater-St					403,000		403,000
Water-St.					403,000		403,000
Gas-St.					161,000		161,000
	Total				3,250,000		3,250,000
Funding Sources		2019	2020	2021	2022	2023	Total
G.O. Bond 2018					1,500,000		1,500,000
Revenue Bonds					1,750,000		1,750,000
	Total				3,250,000		3,250,000

Budget Impact/Other

City of Corpus Christi, Texas

Project # 18023A Project Name Junior Beck Dr (Bear Ln to Dead End) Department Street Department Type Reconditioning-Asset Longevit Useful Life 25 years Contact Director of Public Works Category Street-Rehabilation Priority 2 Critical- Asset Condition\longe Status Active Description This project consists of reconstruction of existing roadway with new pavement, curb & gutter, sidewalk, ADA compliant curb ramps, signage, pavement markings, traffic signalization improvements, and concrete bus pads. Consideration will be given for improvements to bike mobility per the adopted MPO bicycle mobility plan. Justification Consistency with the Comprehensive Plan; Policy Statements pp. 25-32; Transportation Master Plan. This project will improve the road and accommodate heavier traffic flows and provide a safer driving experience. **Expenditures** 2019 2020 2021 2022 2023 Total Construction/Rehab 1,000,000 400,000 1,400,000 Storm Water-St. 821,000 821,000 WasteWater-St 382,500 382,500 Water-St. 357,000 357,000 Gas-St. 176,410 176,410 1,821,000 1,315,910 3,136,910 Total **Funding Sources** 2019 2020 2021 2022 2023 Total G.O. Bond 2018 1,000,000 400,000 1,400,000 **Revenue Bonds** 821,000 915,910 1,736,910 1,821,000 1,315,910 3,136,910 Total

Budget Impact/Other

City of Corpus Christi, Texas

Project # 18024A Project Name Laguna Shores Rd (Hustlin' Hornet to Caribbean) Department Street Department Type Reconditioning-Asset Longevit Useful Life 25 years Contact Director of Public Works Category Street-Rehabilation Priority 2 Critical- Asset Condition\longe Status Active Description Reconstruction of existing 2-lane roadway. New roadway will be elevated 5 feet above mean sea level and will have a retaining wall placed where needed to protect against wave action. Project will incorporate a pilot wetland mitigation plan developed with Federal grants. Justification Consistency with the Comprehensive Plan; Policy Statements pp. 25-32; Transportation Master Plan. This project will improve the road and accommodate heavier traffic flows and provide a safer driving experience. **Expenditures** 2019 2020 2021 2022 2023 Total Construction/Rehab 2,800,000 2,800,000 Storm Water-St. 1,000,000 1,000,000 WasteWater-St 530,300 530,300 Water-St. 530,300 530,300 4,860,600 4,860,600 Total 2019 2020 2021 2022 2023 **Funding Sources** Total G.O. Bond 2018 2,800,000 2,800,000 **Revenue Bonds** 2,060,600 2,060,600

Budget Impact/Other

There is no projected operational impact with this project at this time. A reassessment will be done upon completion of project to determine ongoing or maintenance costs.

4,860,600

4,860,600

Total

City of Corpus Christi, Texas

Project # 18025A Project Name Laguna Shores Rd (Mediterranean Dr to Wyndale St) Type Reconditioning-Asset Longevit Department Street Department Useful Life 25 years Contact Director of Public Works Category Street-Rehabilation Priority 2 Critical- Asset Condition\longe Status Active Description This project consists of reconstruction of 2-lane existing roadway. The new roadway will be elevated 5'feet above mean sea level and will have a retaining wall placed where needed to protect against wave action. Justification Consistency with the Comprehensive Plan; Policy Statements pp. 25-32; Transportation Master Plan. This project will improve the road and

Consistency with the Comprehensive Plan; Policy Statements pp. 25-32; Transportation Master Plan. This project will improve the road and accommodate heavier traffic flows and provide a safer driving experience.

Expenditures		2019	2020	2021	2022	2023	Total
Construction/Rehab			2,874,667				2,874,667
Storm Water-St.			1,252,350				1,252,350
WasteWater-St			784,500				784,500
Water-St.			732,200				732,200
	Total		5,643,717				5,643,717
Funding Sources		2019	2020	2021	2022	2023	Total
G.O. Bond 2018			2,874,667				2,874,667
Revenue Bonds			2,769,050				2,769,050
	Total		5,643,717				5,643,717

Budget Impact/Other

City of Corpus Christi, Texas

Project # 18026A Project Name Laguna Shores Rd (SPID to Graham Dr) Department Street Department Type Reconditioning-Asset Longevit Useful Life 25 years Contact Director of Public Works Category Street-Rehabilation Priority 2 Critical- Asset Condition\longe Status Active Description Reconstruction of existing 2-lane roadway. New roadway will be elevated 5 feet above mean sea level and will have a retaining wall placed where needed to protect against wave action. Justification Consistency with the Comprehensive Plan; Policy Statements pp. 25-32; Transportation Master Plan. This project will improve the road and accommodate heavier traffic flows and provide a safer driving experience. Evnandituras 2010 2020 2021 2022 2023 Total

Expenditures		2019	2020	2021	2022	2023	Total
Construction/Rehab			2,800,000				2,800,000
Storm Water-St.			1,405,850				1,405,850
WasteWater-St			759,500				759,500
Water-St.			722,200				722,200
Gas-St.			112,050				112,050
	Total		5,799,600				5,799,600
Funding Sources		2019	2020	2021	2022	2023	Total
G.O. Bond 2018			2,800,000				2,800,000
Revenue Bonds			2,999,600				2,999,600
	Total		5,799,600				5,799,600

Budget Impact/Other

City of Corpus Christi, Texas

Project # E12103

Туре	Reconditioning-Asset Longevit	Department Street Department	
Useful Life	25 years	Contact Director of Public Works	PERCENTER OF AN AND AND AND AND AND AND AND AND AND
Category	Street-Rehabilation	Priority 2 Critical- Asset Condition\longe	
		Status Active	A A A A A A A A A A A A A A A A A A A
scription			

Project includes full depth reconstruction and widening of existing 4-lane roadway with medians. Median will be replaced with a 5-lane section to match the adjacent roadway sections. Improvements include new sidewalks, curb and gutter, ADA ramps, pavement markings, signage and landscaping. Utility improvements include water, wastewater, storm water and gas.

Note: Project was deferred until finalization of Harbor Bridge design. Design of the bridge is complete, but this project is still waiting for further information from the Harbor Bridge design team before moving forward.

Justification Consistency with the Comprehensive Plan; Policy Statements pp. 25-32; Transportation Master Plan This project will replace aging utilities

where applicable, improve the road to accommodate heavier traffic flows and provide a safer driving experience.

Expenditures		2019	2020	2021	2022	2023	Total
Construction/Rehab		3,772,611					3,772,611
Storm Water-St.		1,443,000					1,443,000
WasteWater-St		705,000					705,000
Water-St.		786,000					786,000
Gas-St.		123,000					123,000
	Total	6,829,611					6,829,611
Funding Sources		2019	2020	2021	2022	2023	Total
G.O. Bond 2012		3,772,611					3,772,611
Revenue Bonds		3,057,000					3,057,000
	Total	6,829,611					6,829,611

Budget Impact/Other

There is no direct operational budget impact.

City of Corpus Christi, Texas

Project # 18027A Project Name Leopard St (Palm Dr to Nueces Bay Blvd) Department Street Department Type Reconditioning-Asset Longevit Useful Life 25 years Contact Director of Public Works Category Street-Rehabilation Priority 2 Critical- Asset Condition\longe Status Active Description Reconstruction of existing 4-lane roadway, with new pavement, curb & gutter, sidewalks, ADA compliant curb ramps, signage, pavement markings, traffic signalization improvements, and illumination improvements. Proposed section will match the Bond 2012 program alignment and lane configurations. Justification Consistency with the Comprehensive Plan; Policy Statements pp. 25-32; Transportation Master Plan. This project will improve the road and accommodate heavier traffic flows and provide a safer driving experience.

Expenditures		2019	2020	2021	2022	2023	Total
Construction/Rehab			181,397	2,000,000	600,000		2,781,397
Storm Water-St.				1,620,000			1,620,000
WasteWater-St					975,000		975,000
Water-St.					910,000		910,000
	Total		181,397	3,620,000	2,485,000		6,286,397
Funding Sources		2019	2020	2021	2022	2023	Total
G.O. Bond 2018			181,397	2,000,000	600,000		2,781,397
Revenue Bonds				1,620,000	1,885,000		3,505,000
	Total		181,397	3,620,000	2,485,000		6,286,397

Budget Impact/Other

City of Corpus Christi, Texas

Project # 18029A Project Name Lipes Blvd (Yorktown Blvd to Sun Wood Dr) Type Reconditioning-Asset Longevit Department Street Depa

Useful Life 25 years Category Street-Rehabilation
 Department
 Street Department

 Contact
 Director
 of
 Public
 Works

 Priority
 2 Critical- Asset Condition\longe

Status Active



Description

This project consists of reconstruction of existing roadway with new pavement, curb & gutter, sidewalk, ADA compliant curb ramps, signage, pavement markings, traffic signalization improvements, and concrete bus pads. Consideration will be given for improvements to bike mobility per the adopted MPO bicycle mobility plan.

Justification

Consistency with the Comprehensive Plan; Policy Statements pp. 25-32; Transportation Master Plan. This project will improve the road and accommodate heavier traffic flows and provide a safer driving experience.

Expenditures		2019	2020	2021	2022	2023	Total
Construction/Rehab			374,000	2,276,000			2,650,000
Design			92,000				92,000
Storm Water-St.			1,458,000				1,458,000
WasteWater-St			900,000				900,000
Water-St.				840,000			840,000
	Total		2,824,000	3,116,000			5,940,000
Funding Sources		2019	2020	2021	2022	2023	Total
G.O. Bond 2018			374,000	2,276,000			2,650,000
G.O. Bond Prior			92,000				92,000
Revenue Bonds			2,358,000	840,000			3,198,000
	Total		2,824,000	3,116,000			5,940,000

Budget Impact/Other

City of Corpus Christi, Texas

Project # 18030A Project Name Long Meadow Dr (St Andrews Dr to Hunt Dr) **Department** Street Department Type Reconditioning-Asset Longevit Useful Life 25 years Contact Director of Public Works Category Street-Rehabilation Priority 2 Critical- Asset Condition\longe Status Active Description This project consists of reconstruction of existing roadway with new pavement, curb & gutter, sidewalk, ADA compliant curb ramps, signage, pavement markings, traffic signalization improvements, and concrete bus pads. Consideration will be given for improvements to bike mobility per the adopted MPO bicycle mobility plan. Justification Consistency with the Comprehensive Plan; Policy Statements pp. 25-32; Transportation Master Plan. This project will improve the road and accommodate heavier traffic flows and provide a safer driving experience. **Expenditures** 2019 2020 2021 2022 2023 Total Construction/Rehab 600,000 1,000,000 1,600,000 Storm Water-St. 808,750 808,750 WasteWater-St 438,000 438,000 Water-St. 408,800 408,800 Gas-St. 87,750 87,750 1,496,500 1,846,800 3,343,300 Total 2019 2020 2021 2022 2023 Total **Funding Sources** G.O. Bond 2018 600,000 1,000,000 1,600,000 **Revenue Bonds** 896,500 1,743,300 846,800 1,496,500 1,846,800 3,343,300 Total **Budget Impact/Other**

City of Corpus Christi, Texas

Project # 18031A Project Name McArdle Road (Carroll Ln to Kostoryz Rd) Department Street Department Type Reconditioning-Asset Longevit Useful Life 25 years Contact Director of Public Works Category Street-Rehabilation Priority 2 Critical- Asset Condition\longe Status Active Description This project consists of reconstruction of existing roadway with new pavement, curb & gutter, sidewalk, ADA compliant curb ramps, signage, pavement markings, traffic signalization improvements, and concrete bus pads. Consideration will be given for improvements to bike mobility per the adopted MPO bicycle mobility plan. Justification Consistency with the Comprehensive Plan; Policy Statements pp. 25-32; Transportation Master Plan. This project will replace aging utilities where applicable, improve the road to accommodate heavier traffic flows and provide a safer driving experience. **Expenditures** 2019 2020 2021 2022 2023 Total Construction/Rehab 1,325,000 1,325,000 Storm Water-St. 725,900 725,900 WasteWater-St 361,500 361,500 Water-St. 337,400 337,400 2,749,800 2,749,800 Total 2019 2020 2021 2022 2023 **Funding Sources** Total G.O. Bond 2018 1,325,000 1,325,000 **Revenue Bonds** 1,424,800 1,424,800 Total 2,749,800 2,749,800

Budget Impact/Other

City of Corpus Christi, Texas

Project # E12101

Project Name Morgan Ave (S.Staples St to Crosstown Expressway)

Туре	Reconditioning-Asset Longevit
Useful Life	25 years
Category	Street-Rehabilation

 Department
 Street Department

 Contact
 Director
 of
 Public
 Works

 Priority
 2 Critical- Asset Condition\longe



Status Active

Description

This project consists of reconstruction of existing roadway with new pavement, curb & gutter, sidewalk, ADA compliant curb ramps, signage, pavement markings, traffic signalization improvements, and concrete bus pads. Consideration will be given for improvements to bike mobility per the adopted MPO bicycle mobility plan. Reconstruction of existing traffic signalization to meet the latest Texas Department of Transportation (TxDOT) standards to include concrete foundations, galvanized steel mast arm poles to meet coastline wind load standards, controller cabinet assembly and illumination improvements.

Justification

Consistency with the Comprehensive Plan; Policy Statements pp. 25-32; Transportation Master Plan. This project will improve the road and accommodate heavier traffic flows and provide a safer driving experience.

Expenditures		2019	2020	2021	2022	2023	Total
Construction/Rehab		1,368,140					1,368,140
Testing		50,000					50,000
Inspection		50,000					50,000
Design		150,263					150,263
Contingency		300,607					300,607
Engineering Svc		43,080					43,080
Admin Reimbursement		12,000					12,000
Storm Water-St.		2,525,296					2,525,296
WasteWater-St		50,460					50,460
Water-St.		1,352,937					1,352,937
Gas-St.		15,524					15,524
Misc (Ad, Print,Etc)		4,000					4,000
	Total	5,922,307					5,922,307
Funding Sources		2019	2020	2021	2022	2023	Total
G.O. Bond 2012		1,978,090					1,978,090
Revenue Bonds		3,944,217					3,944,217
	Total	5,922,307					5,922,307

Budget Impact/Other

City of Corpus Christi, Texas

Project # 18028A Project Name N. Lexington Blvd (Leopard Street to Hopkins Rd) Type Reconditioning-Asset Longevit Department Useful Life 25 years Contact Director Of Public Works Category Street-Rehabilation Priority 2 Critical- Asset Condition\longe

Status Active



Description

This project consists of reconstruction of existing roadway with new pavement, curb & gutter, sidewalk, ADA compliant curb ramps, signage, pavement markings, traffic signalization improvements, and concrete bus pads. Consideration will be given for improvements to bike mobility per the adopted MPO bicycle mobility plan.

Justification

Consistency with the Comprehensive Plan; Policy Statements pp. 25-32; Transportation Master Plan. This project will improve the road and accommodate heavier traffic flows and provide a safer driving experience.

Expenditures		2019	2020	2021	2022	2023	Total
Construction/Rehab				2,400,000			2,400,000
Storm Water-St.			1,261,100				1,261,100
WasteWater-St			660,000				660,000
Water-St.			616,000				616,000
	Total		2,537,100	2,400,000			4,937,100
Funding Sources		2019	2020	2021	2022	2023	Total
G.O. Bond 2018				2,400,000			2,400,000
Revenue Bonds			2,537,100				2,537,100
	Total		2,537,100	2,400,000			4,937,100

Budget Impact/Other

City of Corpus Christi, Texas

Project # 18033A Project Name North Beach Area Primary Access Department Street Department Type Reconditioning-Asset Longevit Useful Life 25 years Contact Director of Public Works Category Street-Rehabilation Priority 2 Critical- Asset Condition\longe Status Active Description This project consists of design and construcion of a new curved access road from E. causeway Blvd. onto Timon Blvd. with a new traffic circle at intersection of Timon / Surfside and Beach roads. Provides a new route for the single access road into North Beach from the new Harbor Bridge. Traffic circle connects Timon/Surfside and Beach and converts Beach Avenue to one-way from Surfside to E Causeway Blvd. The new traffic circle also allows development of new gateway feature for the entry into North Beach approved in the North Beach Area Plan. Justification Consistency with the Comprehensive Plan; Policy Statements pp. 25-32; Transportation Master Plan. This project will improve the road and accommodate heavier traffic flows and provide a safer driving experience. **Expenditures** 2019 2020 2021 2022 2023 Total Construction/Rehab 1,250,000 1,250,000 Storm Water-St. 653,500 653,500 WasteWater-St 342,000 342,000 Water-St. 319,200 319,200 Gas-St. 62,100 62,100 2,626,800 2,626,800 Total 2019 2020 2021 2022 2023 Total **Funding Sources** G.O. Bond 2018 1,250,000 1,250,000 **Revenue Bonds** 1,376,800 1,376,800 2,626,800 2,626,800 Total **Budget Impact/Other** There is no projected operational impact with this project at this time. A reassessment will be done upon completion of project to determine on-

going or maintenance costs.

City of Corpus Christi, Texas

Project # 18163A Project Name North Beach Coastal Protection Department Street Department Type Reconditioning-Asset Longevit Useful Life 25 years Contact Director of Public Works Category Street-Rehabilation Priority 2 Critical- Asset Condition\longe Status Active Description This project consists of preliminary engineering and permitting with U.S Army Corp of Engineers (USACE), General Land Office (GLO), Port of Corpus Christi and other agencies for the design and construction of new breawkwater barriers to mitigate beach erosion and coastal flooding as approved in the North Beach Area Plan. Justification Consistency with the Comprehensive Plan; Policy Statements pp. 25-32; Transportation Master Plan. **Expenditures** 2019 2020 2021 2022 2023 Total Design 23,200 23,200 Engineering Svc 67,863 67,863 23,200 67,863 91,063 Total 2019 2020 2021 2022 2023 **Funding Sources** Total G.O. Bond 2018 67,863 67,863 G.O. Bond Prior 23,200 23,200 23,200 67,863 91,063 Total

Budget Impact/Other

City of Corpus Christi, Texas

TypeReconditioning-AssUseful Life25 yearsCategoryStreet-Rehabilation	C	Department Street De	partment			
•	L		partment			123
Category Street-Rehabilation	L	Contact Directo	or of Public	Works	BCAS AL	North Beach
		Priority 2 Critical	- Asset Condition	n\longe		
		Status Activ	e			
cription						K.
	va Dlam, Daliar, Stat	amanta na 15 22. T	honon outotion N	laatan Dlan		
	ve Plan; Policy Stat	ements pp. 25-32; T	ransportation N	faster Plan.		
Expenditures	ve Plan; Policy Stat	ements pp. 25-32; T	ransportation N	faster Plan.	2023	Total
· ·					2023 300,000	Total 300,000
Expenditures						
Expenditures Construction/Rehab	2019	2020			300,000	300,000
Expenditures	2019 Total	2020	2021	2022	300,000 300,000	300,000 300,000

City of Corpus Christi, Texas

TypeRehabilitationUseful Life25 yearsCategoryStreet-Rehabilation		(rtment Street Dep Contact Director Priority 2 Critical-	of Public			
morintion	-	Sta	atus Active				
escription s roadway work will consist of m	uill and ove	erlay minor	navement renair	and strining T	he Public Worl	s Engineering	Team is develo
ns, specification and estimates in-			parement repair	ana surping. I		a Dignicollig	
stification	_						
nsistency with the Comprehensiv	a Dlan: Do	liou Statoma	nta nn 25 22. Ti	onenartation N	factor Dlan		
y 1	,	5	11 /	1			
Expenditures		2019	2020	2021	2022	2023	Total
Expenditures Construction/Rehab		2019	2020 14,000,000	2021	2022	2023	Total 14,000,000
		2019		2021	2022	2023	
Construction/Rehab		2019	14,000,000	2021	2022	2023	14,000,000
Construction/Rehab Testing		2019	14,000,000 220,000	2021	2022	2023	14,000,000 220,000
Construction/Rehab Testing Inspection		2019	14,000,000 220,000 10,000	2021	2022	2023	14,000,000 220,000 10,000
Construction/Rehab Testing Inspection Engineering Svc	Total	2019	14,000,000 220,000 10,000 250,000	2021	2022	2023	14,000,000 220,000 10,000 250,000
Construction/Rehab Testing Inspection Engineering Svc Admin Reimbursement	Total		14,000,000 220,000 10,000 250,000 20,000 14,500,000				14,000,000 220,000 10,000 250,000 20,000 14,500,000
Construction/Rehab Testing Inspection Engineering Svc Admin Reimbursement Funding Sources	Total _	2019 2019	14,000,000 220,000 10,000 250,000 20,000 14,500,000 2020	2021 2021	2022 2022	2023	14,000,000 220,000 10,000 250,000 20,000 14,500,000 Total
Construction/Rehab Testing Inspection Engineering Svc Admin Reimbursement Funding Sources G.O. Bond Prior	Total		14,000,000 220,000 10,000 250,000 20,000 14,500,000 2020 3,000,000				14,000,000 220,000 10,000 250,000 20,000 14,500,000 Total 3,000,000
Construction/Rehab Testing Inspection Engineering Svc Admin Reimbursement Funding Sources G.O. Bond Prior General Fund	Total		14,000,000 220,000 10,000 250,000 20,000 14,500,000 2020				14,000,000 220,000 10,000 250,000 20,000 14,500,000 Total
Construction/Rehab Testing Inspection Engineering Svc Admin Reimbursement Funding Sources G.O. Bond Prior			14,000,000 220,000 10,000 250,000 20,000 14,500,000 2020 3,000,000 8,500,000				14,000,000 220,000 250,000 20,000 14,500,000 Total 3,000,000 8,500,000
Construction/Rehab Testing Inspection Engineering Svc Admin Reimbursement Funding Sources G.O. Bond Prior General Fund	Total		14,000,000 220,000 250,000 20,000 14,500,000 2020 3,000,000 8,500,000 3,000,000				14,000,000 220,000 250,000 20,000 14,500,000 14,500,000 8,500,000 3,000,000
Construction/Rehab Testing Inspection Engineering Svc Admin Reimbursement Funding Sources G.O. Bond Prior General Fund			14,000,000 220,000 250,000 20,000 14,500,000 2020 3,000,000 8,500,000 3,000,000				14,000,000 220,000 250,000 20,000 14,500,000 Total 3,000,000 8,500,000 3,000,000

City of Corpus Christi, Texas

roject # 170062 roject Name Park Road 22 Bridg	ge	
Type Improvement/Additions	Department Street Department	ZA DALLY
Useful Life 40 years	Contact Director of Public Works	Million States
Category Bridges	Priority 2 Critical- Asset Condition\longe	1 Callera
escription	Status Active	

2004 project provides for a new bridge over a new water exchange between canal systems located on east and west side of Park Road 22. New bridge allows for pedestrians, golf carts and small boats to travel beneath the new bridge. Water exchange is required by Developer under a United States Army Corps of Engineers permit and construction is being coordinated with the Developer. This project requires Texas Department of Transportation coordination and approval. This is a City Council priority project and construction will use remaining savings from Bond 2008 Street Bond Funds.

Justification	
Consistency with the Comprehensive P	n: Policy Statements nn. 25-32

This project will impact the area with benefits to economic development and tourism.

Expenditures	2019	2020	2021	2022	2023	Total
Construction/Rehab	14,654,220					14,654,220
Storm Water-St.	178,644					178,644
WasteWater-St	49,084					49,084
Water-St.	625,042					625,042
Total	15,506,990					15,506,990
Funding Sources	2019	2020	2021	2022	2023	Total
G.O. Bond Prior	7,887,404					7,887,404
Revenue Bonds	852,770					852,770
Tax Increment Finance District	6,766,816					6,766,816

Budget Impact/Other

An operational budget impact cannot be determined until a final project scope has been developed.

City of Corpus Christi, Texas

Project # 21036

Type Improvement/ Useful Life	Additions		ment Street De ntact Director	epartment of Public Works			/××
Category Street-Rehabit	ation	Pr	ority 1 Critica	l-Health & Safety	r		n E
			Status Activ	ze			
Description his project will provide appro							
onstruction of new ADA compassy roadside ditches typical	y used by pede	strians and bic					
Community Development B							
* *		<u> </u>					
Justification Consistency with the Compreh	ensive Plan; Po	•		e and provide a	safer environm	ent.	
Fustification Consistency with the Compreh his project will provide ADA	ensive Plan; Po	ewalks and imp	roved drainag				Total
Fustification Consistency with the Compreh his project will provide ADA	ensive Plan; Po compliant side	ewalks and imp 2019		ge and provide a 2021	safer environm 2022	ent. 2023	Total
Fustification Consistency with the Compreh his project will provide ADA	ensive Plan; Po compliant side	ewalks and imp	roved drainag				Total 268,700 102,600
Fustification Consistency with the Compreh This project will provide ADA <u>Expenditures</u> Construction/Reha	ensive Plan; Po compliant side	ewalks and imp 2019 268,700	roved drainag				268,700
Fustification Consistency with the Compreh his project will provide ADA <u>Expenditures</u> Construction/Reha Storm Water-St.	ensive Plan; Pc compliant side b Total	ewalks and imp 2019 268,700 102,600	roved drainag				268,700 102,600
Fustification Consistency with the Compreh This project will provide ADA <u>Expenditures</u> Construction/Reha	ensive Plan; Pc compliant side b Total	2019 268,700 102,600 371,300	2020	2021	2022	2023	268,700 102,600 371,300
Funding Source	ensive Plan; Pc compliant side b Total	2019 268,700 102,600 371,300 2019	2020	2021	2022	2023	268,700 102,600 371,300

City of Corpus Christi, Texas

n

Type Improvement/Addi	tions	-	ment Street De	-		STATISTIC D	
Useful Life 25 years				of Public Works			
Category Street-Rehabilation	1	Pri	ority 1 Critica	l-Health & Safety	·		11/1
scription	_		Status Activ	e			
s project will provide approximation	1 750 1				1 0	- C 1	11' 1
struction of new ADA complian sy roadside ditches typically us	ed by pedes	trians and bic	velists leading	onto the unpro	tected roadway		
sy roadside ditches typically us community Development Block			yclists leading	; onto the unpro	tected roadway	. This project is	scontingent
sy roadside ditches typically us	Grant Fund ve Plan; Po	ling. licy Statement	ts pp. 25-32.				
sy roadside ditches typically us community Development Block stification nsistency with the Comprehensi s project will provide ADA con	Grant Fund ve Plan; Po	ling. licy Statement walks and imp	ts pp. 25-32. proved drainag	e and provide a	safer environm	ent.	
sy roadside ditches typically us community Development Block stification asistency with the Comprehensi	Grant Fund ve Plan; Po	ling. licy Statement	ts pp. 25-32.				Total 268,700
sy roadside ditches typically us community Development Block stification sistency with the Comprehensi s project will provide ADA con Expenditures	Grant Fund ve Plan; Po	ling. licy Statement walks and imp 2019	ts pp. 25-32. proved drainag	e and provide a	safer environm	ent.	Total
sy roadside ditches typically us community Development Block stification isistency with the Comprehensi s project will provide ADA con <u>Expenditures</u> Construction/Rehab	Grant Fund ve Plan; Po	ling. licy Statement walks and imp 2019 268,700	ts pp. 25-32. proved drainag	e and provide a	safer environm	ent.	Total 268,700
sy roadside ditches typically us community Development Block stification nsistency with the Comprehensi s project will provide ADA con <u>Expenditures</u> Construction/Rehab Storm Water-St.	Grant Fund ve Plan; Po npliant side	ling. licy Statement walks and imp 2019 268,700 102,600	ts pp. 25-32. proved drainag	e and provide a	safer environm	ent.	Total 268,700 102,600
sy roadside ditches typically us community Development Block stification isistency with the Comprehensi s project will provide ADA con <u>Expenditures</u> Construction/Rehab	Grant Fund ve Plan; Po npliant side	ling. licy Statement walks and imp 268,700 102,600 371,300	ts pp. 25-32. proved drainag 2020	e and provide a	safer environm	2023	Total 268,700 102,600 371,300
sy roadside ditches typically us community Development Block stification asistency with the Comprehensi s project will provide ADA con <u>Expenditures</u> Construction/Rehab Storm Water-St. <u>Funding Sources</u>	Grant Fund ve Plan; Po npliant side	ling. licy Statement walks and imp 2019 268,700 102,600 371,300 2019	ts pp. 25-32. proved drainag 2020	e and provide a	safer environm	2023	Total 268,700 102,600 371,300 Total

City of Corpus Christi, Texas

Project # E17019

Project Name Residential Street Rebuild Program (Bond 2016)

TypeReconditioning-Asset LongevitUseful Life25 yearsCategoryStreet-Rehabilation

 Department
 Street Department

 Contact
 Director
 of
 Public
 Works

 Priority
 2 Critical- Asset Condition\longe



Status Active

Description

The Street Improvement Plan (SIP) is a strategy addressing maintenance and repair of the entire street system. Residential Street improvements are the final element of the SIP for program development, funding, and execution. Staff has developed a citywide Residential Street Rebuild Program (RSRP) and Council passed a resolution approving Test Projects for better pricing information and construction sequencing data. The Bond 2016 RSRP was approved on November 8, 2016 for \$11 million. Finalization of street selection criteria, evaluation matrix and process steps ("RSRP Guiding Principles") are complete and the Work Plan was approved by City Council on October 31, 2017. Construction began Summer of 2018.

Justification

Consistency with the Comprehensive Plan; Policy Statements pp. 25-32; Transportation Master Plan. This project will improve the road and accommodate heavier traffic flows and provide a safer driving experience.

Expenditures		2019	2020	2021	2022	2023	Total
Construction/Rehab			1,234,585				1,234,585
	Total		1,234,585				1,234,585
Funding Sources		2019	2020	2021	2022	2023	Total
G.O. Bond 2016			1,234,585				1,234,58

Budget Impact/Other

There is no direct operational budget impact.

City of Corpus Christi, Texas

Project # 18164A Project Name Residential Streets Type Reconditioning-Asset Longevit Department Street Department Useful Life 25 years Contact Director of Public Works Category Street-Rehabilation Status Active Status Active Status Active

Description

Residential Street Rebuild Project will include new pavement and limited curb and gutter, sidewalk, ADA compliant curb ramps and signage. For an individual residential streets projects listing please go to https://RSRP.cctexas.com

Justification

Consistency with the Comprehensive Plan; Policy Statements pp. 25-32; Transportation Master Plan. This project will improve the road and accommodate heavier traffic flows and provide a safer driving experience.

Expenditures	2019	2020	2021	2022	2023	Total
Construction/Rehab		11,210,050	11,923,636	10,920,000	10,920,000	44,973,686
Inspection		369,562	393,087	360,000	360,000	1,482,649
Engineering Svc		369,562	393,087	360,000	360,000	1,482,649
Admin Reimbursement		369,562	393,087	360,000	360,000	1,482,649
Storm Water-St.		2,438,266	2,593,476	2,375,178	2,375,178	9,782,098
WasteWater-St		9,157	9,740	8,920	8,920	36,737
Water-St.		183,290	194,958	178,548	178,548	735,344
Gas-St.		3,510	3,733	3,419	3,419	14,081
Total		14,952,959	15,904,804	14,566,065	14,566,065	59,989,893
Funding Sources	2019	2020	2021	2022	2023	Total
G.O. Bond 2018		9,290,429	1,259,571			10,550,000
Residential St.(Property Tax)		3,028,307	11,843,326	12,000,000	12,000,000	38,871,633
Revenue Bonds		2,634,223	2,801,907	2,566,065	2,566,065	10,568,260
Total		14,952,959	15,904,804	14,566,065	14,566,065	59,989,893

Budget Impact/Other

City of Corpus Christi, Texas

Project # E15112

Project Name Rodd Field Road Expansion (Saratoga to Yorktown)

TypeReconditioning-Asset LongevitUseful Life25 yearsCategoryStreet-Rehabilation

 Department
 Street Department

 Contact
 Director
 of
 Public
 Works

 Priority
 2 Critical- Asset Condition\longe



Description

This project includes full depth reconstruction and widening of existing 2-lane roadway to a 4-lane roadway with raised grass medians. Improvements include new curb and gutter, sidewalks, ADA ramps, signage and pavement markings. Project includes buffered off-street cycle tracks on both sides in accordance with the Metropolitan Planning Organization. Project includes reconfiguration of Rodd Field/Yorktown Intersection as a "T" to replace the "Y' configuration with new traffic signals and new turn-lanes. Additional improvements include street lighting along roadway. Utility improvements include water, wastewater, storm water and gas.

Status Active

Justification

Consistency with the Comprehensive Plan; Policy Statements pp. 25-32; Transportation Master Plan. This project will replace aging utilities where applicable, improve the road to accommodate heavier traffic flows and provide a safer driving experience.

Expenditures		2019	2020	2021	2022	2023	Total
Construction/Rehab			2,166,673				2,166,673
Storm Water-St.			3,024,192				3,024,192
WasteWater-St			71,276				71,276
Water-St.			193,380				193,380
Gas-St.			12,093				12,093
	Total		5,467,614				5,467,614
Funding Sources		2019	2020	2021	2022	2023	Total
G.O. Bond 2014			2,166,673				2,166,67
Revenue Bonds			3,300,941				3,300,94
	Total		5,467,614				5,467,614

Budget Impact/Other

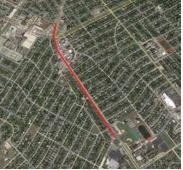
There is no direct operational budget impact.

City of Corpus Christi, Texas

Project # 18041A

oject Name S	. Staples St (Kostoryz Rd	to Baldwin Blvd)
Туре	Reconditioning-Asset Longevit	Department Street Department
Useful Life	25 years	Contact Director of Public Works
Category	Street-Rehabilation	Priority 2 Critical- Asset Condition\longe





Description

This project consists of reconstruction of existing roadway with new pavement, curb & gutter, sidewalk, ADA compliant curb ramps, signage, pavement markings, traffic signalization improvements, and concrete bus pads. Consideration will be given for improvements to bike mobility per the adopted MPO bicycle mobility plan.

Justification

Consistency with the Comprehensive Plan; Policy Statements pp. 25-32; Transportation Master Plan. This project will improve the road and accommodate heavier traffic flows and provide a safer driving experience.

Expenditures	2019	2020	2021	2022	2023	Total
Construction/Rehab			6,650,000			6,650,000
Design		799,000				799,000
Storm Water-St.			3,375,000			3,375,000
WasteWater-St			1,294,673			1,294,673
Water-St.			1,161,073			1,161,073
נ	Fotal	799,000	12,480,746			13,279,746
Funding Sources	2019	2020	2021	2022	2023	Total
G.O. Bond 2018			6,650,000			6,650,000
G.O. Bond Prior		799,000				799,000
Revenue Bonds			5,830,746			5,830,746
	Total	799,000	12,480,746			13,279,746

Budget Impact/Other

City of Corpus Christi, Texas

Project # E17036

Useful Life	Reconditioning-Asset Longevit 25 years Street-Rehabilation	Department Street Department Contact Director of Public Works Priority 2 Critical- Asset Condition\longe	
escription		Status Active	S STELL

pavement markings, traffic signalization improvements, and concrete bus pads. Consideration will be given for improvements to bike mobility per the adopted MPO bicycle mobility plan. Reconstruction of existing traffic signalization to meet the latest Texas Department of Transportation (TxDOT) standards to include concrete foundations, galvanized steel mast arm poles to meet coastline wind load standards, controller cabinet assembly and illumination improvements.

Justification Consistency with the Comprehensive Plan: Policy Statements pp. 25-32: Transportation Master Plan — This project will replace aging utilities.

Consistency with the Comprehensive Plan; Policy Statements pp. 25-32; Transportation Master Plan. This project will replace aging utilities where applicable, improve the road to accommodate heavier traffic flows and provide a safer driving experience.

Expenditures		2019	2020	2021	2022	2023	Total
Construction/Rehab		3,418,370					3,418,370
	Total	3,418,370					3,418,370
Funding Sources		2019	2020	2021	2022	2023	Total
G.O. Bond 2016		3,418,370					3,418,370
	Total	3,418,370					3,418,370

Budget Impact/Other	
There is no direct operational budget i	impact.

City of Corpus Christi, Texas

Project # 18042A Project Name Slough Road (Rodd Field Rd to Amethyst Dr) SLOUGH ROAD Department Street Department Type Reconditioning-Asset Longevit Useful Life 25 years Contact Director of Public Works Category Street-Rehabilation Priority 2 Critical- Asset Condition\longe Status Active Description Reconstruction and widening of existing 2-lane roadway with roadside ditches to a 3-lane roadway with new HMAC, curb & gutter, sidewalk, ADA compliant curb ramps, signage, pavement markings, and illumination improvements. Consideration will be given for improvements to bike mobility per the adopted MPO bicycle mobility plan. Project will include extension of County Road 7B with Developer Participation funds to improve temporary access (detour) during construction of Slough Road.

Justification

Consistency with the Comprehensive Plan; Policy Statements pp. 25-32; Transportation Master Plan. This project will improve the road and increase vehicular capacity and transportation safety.

Expenditures	2019	2020	2021	2022	2023	Total
Construction/Rehab		750,000				750,000
Storm Water-St.		495,000				495,000
	Total	1,245,000				1,245,000

Funding Sources		2019	2020	2021	2022	2023	Total
Revenue Bonds			495,000				495,000
Type A/B Sales Tax			750,000				750,000
	Total		1,245,000				1,245,000

Budget Impact/Other

There is no direct operational budget impact.

City of Corpus Christi, Texas

Project # 18040A Project Name South Oso Parkway (S. Staples St to S. Oso Pkwy) Department Street Department Type Reconditioning-Asset Longevit Useful Life 25 years Contact Director of Public Works Category Street-Rehabilation Priority 2 Critical- Asset Condition\longe Status Active Description Construction of a 2-lane roadway with new pavement, curb & gutter, sidewalks, ADA compliant curb ramps, signage, pavement markings, and illumination improvements. Justification Consistency with the Comprehensive Plan; Policy Statements pp. 25-32; Transportation Master Plan. This project will improve the road and accommodate heavier traffic flows and provide a safer driving experience. **Expenditures** 2019 2020 2021 2022 2023 Total Construction/Rehab 450,000 450,000 Storm Water-St. 248,000 248,000 WasteWater-St 108,000 108,000 Water-St. 102,000 102,000 Gas-St. 18,000 18,000 926,000 926,000 Total **Funding Sources** 2019 2020 2021 2022 2023 Total G.O. Bond 2018 450,000 450,000 **Revenue Bonds** 476,000 476,000 926,000 926,000 Total

Budget Impact/Other

City of Corpus Christi, Texas

Project # 18044A Project Name Strasboug Dr (Riom to Grenoble Dr Type Reconditioning-Asset Longevit Department Street Department Useful Life 25 years Contact Director Of Public Works Category Street-Rehabilation Priority 2 Critical- Asset Condition\longe



Status Active

Description

This project consists of reconstruction of existing roadway with new pavement, curb & gutter, sidewalk, ADA compliant curb ramps, signage, pavement markings, traffic signalization improvements, and concrete bus pads. Consideration will be given for improvements to bike mobility per the adopted MPO bicycle mobility plan.

Justification

Consistency with the Comprehensive Plan; Policy Statements pp. 25-32; Transportation Master Plan. This project will improve the road and accommodate heavier traffic flows and provide a safer driving experience.

Expenditures	2019	2020	2021	2022	2023	Total
Construction/Rehab			1,300,000			1,300,000
Design			200,000			200,000
Storm Water-St.			692,850			692,850
WasteWater-St			475,500			475,500
Water-St.			443,800			443,800
Gas-St.			126,417			126,417
T	otal		3,238,567			3,238,567
Funding Sources	2019	2020	2021	2022	2023	Total
G.O. Bond 2018			1,500,000			1,500,000
Revenue Bonds			1,738,567			1,738,567
Т	otal		3,238,567			3,238,567

Budget Impact/Other

City of Corpus Christi, Texas

Project # 18045A Project Name Street Lighting Improvements Department Street Department Type Reconditioning-Asset Longevit Contact Director of Public Works Useful Life 25 years Category Street-Rehabilation Priority 2 Critical- Asset Condition\longe Status Active Description This project consists of street area lighting improvements for various existing streets and locations. Individual projects will be developed and prioritized to improve public safety for vehicular, pedestrian and bicycle traffic. Justification Consistency with the Comprehensive Plan; Policy Statements pp. 25-32; Transportation Master Plan. This project will improve the road and accommodate heavier traffic flows and provide a safer driving experience. **Expenditures** 2019 2020 2021 2022 2023 Total Construction/Rehab 423,200 423,200 Inspection 14,200 14,200 Design 36,200 36,200 Engineering Svc 14,200 14,200 Admin Reimbursement 12,200 12,200 500,000 500,000 Total

Funding Sources	2019	2020	2021	2022	2023	Total
G.O. Bond 2018				500,000		500,000
Тс	otal			500,000		500,000

Budget Impact/Other

City of Corpus Christi, Texas

Project # 18153A Project Name Sunnybrook Road Sidewalk Improvements Phase 1 Department Street Department Type Improvement/Additions Useful Life 25 years Contact Director of Public Works Category Street-Rehabilation Priority 1 Critical-Health & Safety Status Active Description This project will provide approximately 2,150 LF of new sidewalk and drainage to improve access and safety for pedestrians and bicyclists with construction of new ADA compliant sidewalk and curb ramps and underground drainage on one side of the street. The existing roadway has grassy roadside ditches typically used by pedestrians and bicyclists leading onto the unprotected roadway. This project is contingent upon receipt of Community Development Block Grant Funding. Justification Consistency with the Comprehensive Plan; Policy Statements pp. 25-32 This project will provide ADA compliant sidewalks and improved drainage and provide a safer environment. **Expenditures** 2019 2020 2021 2022 2023 Total Construction/Rehab 398,500 398,500 Storm Water-St. 122,500 122,500 521,000 521,000 Total 2019 2020 2021 2022 2023 **Funding Sources** Total Grant - Other 398,500 398,500 **Revenue Bonds** 122,500 122,500 521,000 521,000 Total **Budget Impact/Other** There is no direct operational budget impact

Г

City of Corpus Christi, Texas

Type Improvement/Add	itions	Depart	tment Street De	epartment	-	DENSET OF	737272
seful Life 25 years	mone	-		or of Public	Works	A. [7] []	
Category Street-Rehabilatio	n	Pr	iority 2 Critica	l- Asset Condition	\longe	D D D D	A
						TAP	HAL.
			Status Activ	e			N/
iption							
munity Development Block	: Grant Fund	ding.					
ication tency with the Comprehens oject will provide ADA con	ive Plan; Po	licy Statement		e and provide a	safer environn	ent.	
ication tency with the Comprehens roject will provide ADA con	ive Plan; Po	licy Statemen walks and imp	proved drainag	-			Tetel
ication tency with the Comprehens oject will provide ADA con Expenditures	ive Plan; Po	blicy Statemen walks and imp 2019		e and provide a	safer environm 2022	nent. 2023	Total
ication tency with the Comprehens roject will provide ADA con <u>Expenditures</u> Construction/Rehab	ive Plan; Po	blicy Statemen walks and imp 2019 398,500	proved drainag	-			398,500
ication tency with the Comprehens oject will provide ADA con Expenditures	ive Plan; Po npliant side	blicy Statemen walks and imp 2019 398,500 122,500	proved drainag	-			398,500 122,500
ication tency with the Comprehens roject will provide ADA con <u>Expenditures</u> Construction/Rehab	ive Plan; Po	blicy Statemen walks and imp 2019 398,500	proved drainag	-			398,500
ication tency with the Comprehens roject will provide ADA con <u>Expenditures</u> Construction/Rehab	ive Plan; Po npliant side	blicy Statemen walks and imp 2019 398,500 122,500	proved drainag	-			398,500 122,500
ication tency with the Comprehens roject will provide ADA con Expenditures Construction/Rehab Storm Water-St.	ive Plan; Po npliant side	blicy Statemen walks and imp 2019 398,500 122,500 521,000	2020	2021	2022	2023	398,500 122,500 521,000
ication tency with the Comprehens oject will provide ADA con Expenditures Construction/Rehab Storm Water-St. Funding Sources	ive Plan; Po npliant side	2019 398,500 122,500 521,000 2019	2020	2021	2022	2023	398,500 122,500 521,000 Total

City of Corpus Christi, Texas

Project # 18046A Project Name Swantner Dr (Texan Tr to Indiana Ave) Department Street Department Type Reconditioning-Asset Longevit Useful Life 25 years Contact Director of Public Works Category Street-Rehabilation Priority 2 Critical- Asset Condition\longe Status Active

Description

This project consists of reconstruction of existing roadway with new pavement, curb & gutter, sidewalk, ADA compliant curb ramps, signage, pavement markings, traffic signalization improvements, and concrete bus pads. Consideration will be given for improvements to bike mobility per the adopted MPO bicycle mobility plan.

Justification

Consistency with the Comprehensive Plan; Policy Statements pp. 25-32; Transportation Master Plan. This project will improve the road and accommodate heavier traffic flows and provide a safer driving experience.

Expenditures		2019	2020	2021	2022	2023	Total
Construction/Rehab			2,200,000				2,200,000
Storm Water-St.			1,472,850				1,472,850
WasteWater-St			600,000				600,000
Water-St.			600,000				600,000
	Total		4,872,850				4,872,850
Funding Sources		2019	2020	2021	2022	2023	Total
G.O. Bond 2018			2,200,000				2,200,000
Revenue Bonds			2,672,850				2,672,850
	Total		4,872,850				4,872,850

Budget Impact/Other

City of Corpus Christi, Texas

Project # E15113

 Project Name
 Traffic Signals & Lighting Improvements

 Type
 Improvement/Additions
 Department
 Street

 Useful Life
 25 years
 Contact
 Direc

 Category
 Street-Rehabilation
 Priority
 1 Cr

 Department
 Street Department

 Contact
 Director of Public Works

 Priority
 1 Critical-Health & Safety



Description

This project includes new traffic signals and traffic signal replacements/upgrades at prioritized intersections to improve safety for pedestrians, bicyclists, and vehicular traffic. New signals are provided where required by increased traffic demands and approved warrants. The work varies by signal and includes poles, foundations, mast arms, signal heads, controllers, pedestrian buttons, signage, markings and other miscellaneous improvements. A portion of these funds are planned as matching funds to leverage additional dollars through a City/TxDOT joint project. New signals include Flour Bluff/Purdue and two on Ennis Joslin at McArdle & Islander Way. Upgraded signals include Commodore/Park Road 22 intersection and multiple intersections along Ocean Drive.

Justification

Consistency with the Comprehensive Plan; Policy Statements pp. 25-32; Transportation Master Plan. These projects will improve safety conditions and provide a safer driving experience.

Status Active

Expenditures		2019	2020	2021	2022	2023	Total
Construction/Rehab			36,696				36,696
	Total		36,696				36,696
Funding Sources		2019	2020	2021	2022	2023	Total
G.O. Bond 2014			36,696				36,69

Budget Impact/Other

There is no direct operational budget impact.

City of Corpus Christi, Texas

Project # 18047A Project Name Traffic Signal Improvements Type Improvement/Additions Department Street Department Useful Life 25 years Contact Director of Public

Useful Life 25 years Category Street-Rehabilation Contact Director of Public Works Priority 1 Critical-Health & Safety



Status Active

Description

This project consists of various city wide traffic operations improvements, for new and improved traffic signals that include span wire traffic signal replacements, traffic signal wireless communications, and other signal hardware improvements. Project will leverage State and Federal funding.

Justification

Consistency with the Comprehensive Plan; Policy Statements pp. 25-32; Transportation Master Plan. This project will improve the road and accommodate heavier traffic flows and provide a safer driving experience.

Expenditures	2019	2020	2021	2022	2023	Total
Construction/Rehab		294,000	557,500			851,500
Testing			16,200			16,200
Inspection			29,000			29,000
Design			50,000			50,000
Engineering Svc			29,000			29,000
Admin Reimbursement			24,300			24,300
Tot	al	294,000	706,000			1,000,000
Funding Sources	2019	2020	2021	2022	2023	Total
G.O. Bond 2018		294,000	706,000			1,000,000
То	tal	294,000	706,000			1,000,000

Budget Impact/Other

City of Corpus Christi, Texas

Project # 18048A Project Name TxDOT Participation /Traffic Mgmt Type Improvement/Additions Department Street Department Useful Life 25 years Contact Director of Public Works Category Street-Rehabilation Priority 1 Critical-Health & Safety Status Active

Justification

Consistency with the Comprehensive Plan; Policy Statements pp. 25-32; Transportation Master Plan. This project will improve the road and accommodate heavier traffic flows and provide a safer driving experience.

Expenditures	2019	2020	2021	2022	2023	Total
Construction/Rehab				910,000		910,000
Testing				20,200		20,200
Inspection				35,400		35,400
Design				81,000		81,000
Contingency				135,000		135,000
Engineering Svc				35,400		35,400
Admin Reimbursement				30,000		30,000
Misc (Ad, Print,Etc)				3,000		3,000
Tot	al			1,250,000		1,250,000
Funding Sources	2019	2020	2021	2022	2023	Total
G.O. Bond 2018				1,250,000		1,250,000
To	tal			1,250,000		1,250,000

Budget Impact/Other

City of Corpus Christi, Texas

There is no direct operational budget impact.

Project Nai	E17038 me TxDOT Particips	ation Projects				Les De		No de
	Type Reconditioning-Asse	Longevit De	partment Street D	epartment				and a
Usefu	al Life 25 years		Contact Director of Public Works					
Cat	tegory Street-Rehabilation		Priority 2 Critica	l- Asset Condition	longe	1 Series	a fact too	
		s	tatus Active					
Descripti	ion							
mproveme and pedestr	ects provide continuation of intersection at PR 22 and A ent Program (HSIP) and im- rian infrastructure improve ing walkable and/or bikeab	Aquarius, MPO Reg frastructure transpo ments will be in acc	rtation related pro cordance with Str	jects including i ategic Plan for A	new bicycle and active Mobility t	pedestrian in to create mobi	nprovements. T ility options by	The bicy
improveme and pedestr strengtheni Justificat Consistenc	intersection at PR 22 and A ent Program (HSIP) and im- rian infrastructure improve ing walkable and/or bikeab	Aquarius, MPO Reg frastructure transpo ments will be in acc le connections to ke	rtation related pro- cordance with Str ey destinations. Fr	jects including i ategic Plan for A unding is availab	new bicycle and cetive Mobility t ole from Bond Is	pedestrian im to create mobi ssues in 2012,	nprovements. T ility options by , 2014 and 2010	The bicy 6.
Improveme and pedestr strengtheni Justificat Consistenc	intersection at PR 22 and A ent Program (HSIP) and in- rian infrastructure improve ing walkable and/or bikeab tion cy with the Comprehensive arger projects.	Aquarius, MPO Reg frastructure transpo ments will be in acc le connections to ko Plan; Policy Stater	rtation related pro- cordance with Str by destinations. For ments pp. 25-32;	ojects including i ategic Plan for A unding is availab Fransportation M	new bicycle and Active Mobility to ble from Bond Is faster Plan. Bon	pedestrian im to create mobi ssues in 2012, nd issues will	provements. T ility options by 2014 and 2010 leverage city fi	The bicy 6.
improveme and pedestr strengtheni Justificat Consistenc	intersection at PR 22 and A ent Program (HSIP) and in- rian infrastructure improve ing walkable and/or bikeab tion cy with the Comprehensive	Aquarius, MPO Reg frastructure transpo ments will be in acc le connections to ke	rtation related pro- cordance with Str ey destinations. Fr	jects including i ategic Plan for A unding is availab	new bicycle and cetive Mobility t ole from Bond Is	pedestrian im to create mobi ssues in 2012,	nprovements. T ility options by , 2014 and 2010	The bicy 6.
Improveme and pedestr strengtheni Justificat Consistenc	intersection at PR 22 and A ent Program (HSIP) and im- rian infrastructure improve ing walkable and/or bikeab tion cy with the Comprehensive arger projects. Expenditures	Aquarius, MPO Reg frastructure transpo ments will be in acc le connections to ko Plan; Policy Stater	rtation related pro- cordance with Str by destinations. For ments pp. 25-32;	vjects including i ategic Plan for A unding is availab Fransportation M 2021	new bicycle and active Mobility to ble from Bond Is faster Plan. Bon 2022	pedestrian im to create mobi ssues in 2012, nd issues will	provements. T ility options by 2014 and 2010 leverage city fi Total	The bicy 6.
Improveme and pedestr strengtheni Justificat Consistenc	intersection at PR 22 and A ent Program (HSIP) and in- rian infrastructure improve ing walkable and/or bikeab tion cy with the Comprehensive arger projects. Expenditures Construction/Rehab	Aquarius, MPO Reg frastructure transpo ments will be in acc le connections to ke Plan; Policy Stater 2019 Total	rtation related pro- cordance with Streey destinations. For ments pp. 25-32; 7 2020	vjects including i ategic Plan for A unding is availab Fransportation M 2021 721,851 721,851	new bicycle and Active Mobility to ble from Bond Is faster Plan. Bon 2022 1,443,703 1,443,703	pedestrian im to create mobi ssues in 2012, nd issues will 2023	provements. T ility options by 2014 and 2010 leverage city fi 2,165,554 2,165,554	The bicy 6.
Improveme and pedestr strengtheni Justificat Consistenc	intersection at PR 22 and A ent Program (HSIP) and im- rian infrastructure improve ing walkable and/or bikeab tion cy with the Comprehensive arger projects. Expenditures	Aquarius, MPO Reg frastructure transpo ments will be in acc le connections to ke Plan; Policy Stater 2019	rtation related pro- cordance with Str by destinations. For ments pp. 25-32;	vjects including i ategic Plan for A unding is availab Fransportation M 2021 721,851	new bicycle and Active Mobility to ble from Bond Is faster Plan. Bon 2022 1,443,703	pedestrian im to create mobi ssues in 2012, nd issues will	provements. T ility options by 2014 and 2010 leverage city fr Total 2,165,554	The bicy 6.

City of Corpus Christi, Texas

Project # 18049A Project Name Wooldridge Rd (Everhart Rd to Cascade Dr) Department Street Department Type Reconditioning-Asset Longevit Useful Life 25 years Contact Director of Public Works Category Street-Rehabilation Priority 2 Critical- Asset Condition\longe Status Active Description This project consists of reconstruction of existing roadway with new pavement, curb & gutter, sidewalk, ADA compliant curb ramps, signage, pavement markings, traffic signalization improvements, and concrete bus pads. Consideration will be given for improvements to bike mobility per the adopted MPO bicycle mobility plan. Justification Consistency with the Comprehensive Plan; Policy Statements pp. 25-32; Transportation Master Plan. This project will improve the road and accommodate heavier traffic flows and provide a safer driving experience. **Expenditures** 2019 2020 2021 2022 2023 Total Construction/Rehab 1,700,000 1,700,000 Storm Water-St. 924,000 924,000 WasteWater-St 465,000 465,000 Water-St. 434,000 434,000 3,523,000 3,523,000 Total

2019 2020 2021 2022 2023 **Funding Sources** Total G.O. Bond 2018 1,700,000 1,700,000 **Revenue Bonds** 1,823,000 1,823,000 Total 3,523,000 3,523,000

Budget Impact/Other

									Long Down
	STREET DEPARTMENT LONG-RANGE CIP	FY 23-24	FY 24-25	FY 25-26	FY 26-27	FY 27-28	FY 28-29	FY 29-30	Long-Range FY 24-30
SEQ	Project Name	Year 4	Year 5	Year 6	Year 7	Year 8	Year 9	Year 10	TOTALS
	projects consists of reconstruction of existing roadway with us pads. Consideration will be given for improvements to bi				nt curb ramps, si	gnage, pavement	: markings, traffic	signalization imp	rovements, and
LR 1	Aaron Dr (Saratoga Blvd to Summer Winds)	3,494,160							3,494,1
LR 2	Acushnet (Weber Road to Saratoga)			3,588,000					3,588,0
LR 3	Agnes Street (19th to McBride)			4,104,000					4,104,0
LR 4	Airport Road (Morgan to Horne Road)		1,481,667						1,481,6
LR 5	Alameda St (Texan Trail to Chamerlain)		5,928,000						5,928,0
LR 6	Alameda (Airline Road to Everhart Road)		1,976,000						1,976,0
LR 7	Alameda (Parade to Airline Rd)		1,372,333						1,372,3
LR 8	Ayers Street (Fern St to Alameda St)			2,736,000					2,736,0
LR 9	Brawner Pkwy (Alameda to Carroll Ln)		1,842,000						1,842,0
LR 10	Brownlee (Staples to Morgan)	4,772,820							4,772,8
LR 11	Carancahua St (HWY 181 to Third St)	2,736,000							2,736,0
LR 12	Carroll Ln (Dead End to Dead End)	2,773,440							2,773,4
LR 13	Carroll Lane (McArdle Rd to Gollihar Rd)		6,840,000						6,840,0
LR 14	Chamberlain St (Reid Dr to Lawnview)	1,023,331							1,023,3
LR 15	Cheyenne (Baldwin to Tarlton)	2,831,620							2,831,6
LR 16	Comanche (Carancahua to Alameda)		3,072,160						3,072,1
LR 17	Corn Products (Interstate 37 to Hopkins Rd)		1,379,000						1,379,0
LR 18	Dalmation Road H (Pyrenees to Safety Steel)				1,286,356				1,286,3
LR 19	Don Patricio (Waldron Rd to Flour Bluff Dr)				2,236,000				2,236,0
LR 20	Everhart Road (Alameda S. to Staples S.)	6,277,250							6,277,2
LR 21	Everhart Road (Staples to McArdle)		1,258,000						1,258,0
LR 22	Flato Rd (Bates Rd to Bear Lane)		1,070,000						1,070,0
LR 23	Graham Road (Flour Bluff Drive to Waldron)				1,221,733				1,221,7
LR 24	Grand Junction (Cedar Pass Dr. to Wapentate Dr.)	2,943,450							2,943,4
LR 25	Grenoble (Strasbourg to Cimarron)	1,221,733							1,221,7
LR 26	Hearn Road (Dead End to Callicoatte)	1,761,000							1,761,0
LR 27	Holly Road (Paul Jones to Ennis Joslin)	4,002,670							4,002,6
LR 28	Hopkins Road (Lexington Blvd to State Hwy 44)	,,	1,091,333						1,091,3
LR 29	Jack Fish (200ft West of Goldfish St to PR22)	820,000	,						820,0
LR 30	Laredo St (Tancahua St to Agnes St)				6,840,000				6,840,0
LR 31	Leopard (N /S- Lexington to Southern Minerals)		3,846,687		0,010,000				3,846,6
LR 32	Leopard Street (McBride to NPID)		5,610,667	3,420,000					3,420,0
LR 33	Lipes Blvd - (Sun Wood Dr to Staples St)	3,338,020		.,,000			1	1	3,338,0
LR 34	Louisiana Ave (S.Staples St to Ocean Dr)	5,550,020		2,736,000		ļ			2,736,0
LR 35	Mesquite Street (Coppers Alley to Twigg St)			2,7 50,000	6,156,000	ļ			6,156,0
LR 36	Middlecoff (Everhart Dr. to Long Meadow)				1,533,300				1,533,3
LR 37	Mountain Trail (IH 37 Frontage to Calallen)	2,506,000			1,555,500				2,506,0
LR 38	Norton (Kostoryz to Ramsey)	2,500,000	4,293,850						4,293,8
LR 39	Old Brownsville Road (Saratoga Blvd to Seascape Dr)		7,233,030		684,000				4,293,8
LR 40	Port Avenue (Ruth to Leopard St)	2,736,000			007,000	L			2,736,0
LR 41	Safety Steel (Dalmation to Sir Greg)	2,750,000			886,356				886,3
LR 42	Schanen Blvd (Everhart Road to Weber Road)		1 200 667		000,000				
LR 43	Shea Pkway East & West (Everhart to Saratoga)		1,209,667						1,209,6
LR 44	Spohn Dr. (South Staples to Esplandade Dr.)		2,138,000		2 402 000	ļ			2,138,0
LR 44	Staples Street (Moore Plaza to Weber Rd)			4 10 4 000	2,403,000	[2,403,0
LR 45	Staples Street (Moore Plaza to weber Rd) Starlite lane (Violet Road to Leopard)	1 00		4,104,000					4,104,0
LR 46	Starlite lane (Violet Road to Leopard) Strasbourg Drive (Grenoble Dr. to Marseille Dr.)	1,832,000							1,832,0
LR 4/	Tanacahua Street (Buffalo to Lipan)	3,238,567						ļ	3,238,5

	STREET DEPARTMENT LONG-RANGE CIP	FY 23-24	FY 24-25	FY 25-26	FY 26-27	FY 27-28	FY 28-29	FY 29-30	Long-Range FY 24-30		
SEQ	Project Name	Year 4	Year 5	Year 6	Year 7	Year 8	Year 9	Year 10	TOTALS		
The below projects consists of reconstruction of existing roadway with new pavement, curb & gutter, sidewalk, ADA compliant curb ramps, signage, pavement markings, traffic signalization improvements, and concrete bus pads. Consideration will be given for improvements to bike mobility per the adopted MPO bicycle mobility											
LR 49	Tarlton (Greenwood to Cheyenne)	2,027,710							2,027,710		
LR 50	Timergate Drive (Staples St. to Snowgoose Rd)		3,403,430						3,403,430		
LR 51	Trinity River (FM 624 to Wood River Dr)	2,359,000							2,359,000		
LR 52	Waldron (Padre Island Dr. to Purdue)			849,333					849,333		
LR 53	Wapentate (Aaron Dr. to Grand Junction)	1,972,850							1,972,850		
LR 54	Wickersham (Dead end to Weber Road)			1,882,000					1,882,000		
	-										
LR Res	Residential Streets	12,000,000	12,000,000	12,000,000	12,000,000	12,000,000	12,000,000	12,000,000	84,000,000		
This projec	t constist of reconstruction/rehabilitation of City wide Residenti-	al Streets									
									1		
ST	REET DEPARTMENT LONG-RANGE CIP TOTAL:	66,667,621	54,202,127	38,155,333	35,246,745	12,000,000	12,000,000	12,000,000	230,271,826		


5	7	8
-	'	0

City of Corpus Christi, Texas

MARINA CIP

Obligation to the Future





CITY OF CORPUS CHRISTI MARINA PROGRAM

This year's Corpus Christi Municipal Marina Capital Improvement Program represents an investment for the City's most iconic destination for tourists, locals, and tenants. The quality of Marina amenities greatly impacts every person who uses the facilities and strolls through the landmasses.

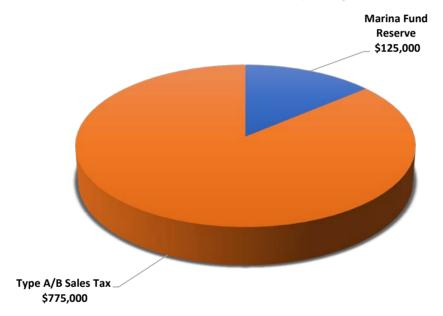
This year's Capital Improvement Program contains projects which include new facilities, the replacement of an aging roof, and improvement projects to the entire Marina. Other projects in the short-range include the new Haul-Out/ Office/ Retail facility which will relocate the office to the best logistical location on Coopers Alley and return the Lawrence Street Boaters Facility completely to the tenants. This also allows the Marina the ability to reinvent itself as a modern facility. Another important short-range project is the new and larger Coopers Alley Boater Facility. The existing facility design is too small for the additional 119 slips which were added a few years ago.

The Corpus Christi Marina Department is committed to providing quality amenities and great customer service. These projects address future growth especially due to the completion of the New Harbor Bridge and growing development of North Beach.

MARINA

	 AR ONE 020 -2021	YEAR TWO (2021- 2022	-	'EAR THREE (2022- 2023
TOTAL PROGRAMMED EXPENDITURES	\$ 900,000	\$ 13,511,000	\$	16,878,250
FUNDING				
Marina Fund Reserve	\$ 125,000	\$ 4,000	\$	277,250
Type A/B Sales Tax	\$ 775,000	\$ 13,507,000	\$	16,601,000
TOTAL PROGRAMMED FUNDS:	\$ 900,000	\$ 13,511,000	\$	16,878,250

Marina FY 2021 CIP: \$900,000

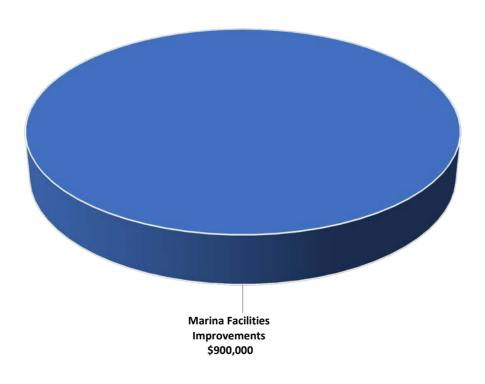


MARINA

FY 2021 CIP EXPENDITURES BY PROJECT TYPE

Marina Facilities Improvements	\$ 900,000
TOTAL PROGRAMMED FUNDS:	\$ 900,000

Marina FY 2021 CIP: \$ 900,000



MARINA FISCAL YEAR 2021 CIP PROGRAM SHORT-RANGE

	MARINA SHORT-RANGE CIP	As of April 2020	Funding Programed for FY 20-21	Funding Programed for FY 21-22	Funding Programed for FY 22-23	Short-Range FY21-23
Project #	Project Name	Encumbrances & Remaining Budget	Year 1	Year 2	Year 3	TOTALS
21028	Boat Haul Out/Office/Retail Facility		500,000	8,305,000		8,805,000
21032	Landscaping and Irrigation Rehab			4,000	58,500	62,500
21025	New Coopers Boaters Facility		275,000	3,978,000		4,253,000
21027	New Peoples Boardwalk			264,000	2,561,000	2,825,000
21021	Replace Peoples Boater Facility Roof		125,000			125,000
21026	Replace Piers ABCDL			960,000	14,040,000	15,000,000
21024	Upgrade Marina WIFI				218,750	218,750
	MARINA SHORT-RANGE TOTAL	-	900,000	13,511,000	16,878,250	31,289,250

MARINA AVAILABLE FUNDING	As of April 2020	Funding Programed for FY 20-21	Funding Programed for FY 21-22	Funding Programed for FY 22-23	Short-Range FY21-23
Revenue Source	Encumbrances & Remaining Budget	Year 1	Year 2	Year 3	TOTALS
Marina Fund Reserve		125,000	4,000	277,250	406,250
Type A/B Sales Tax		775,000	13,507,000	16,601,000	30,883,000
MARINA FUNDING TOTAL:	-	900,000	13,511,000	16,878,250	31,289,250

City of Corpus Christi, Texas

Project # 21028

 Project Name
 Boat HaulOut /Office/ Retail Facility

 Type
 Improvement/Additions
 Department Marina

 Useful Life
 35 years
 Contact Marina Superintendent

 Category
 Site Improvements
 Priority
 2 Critical- Asset Condition\longe

 Status
 Active

Description

This project will provide a more adequate facility given the increased volume of both Marina tenants, the boating public and general public gathering in this centralized location. Creating a new Haulout / Marina Office / Retail Facility with additional retail space will enable the Marina to become more profitable and provide better services to our exiting and future customers

Justification

HAUL OUT (Coopers Alley L-Head) The Haul-Out and existing retail space was constructed in the 1950's. The existing facility is literally rusting away, the walls and main sliding door are crumbling with erosion and need urgent replacement. With the addition of 119 slips to the Marina, the volume of use has increased tremendously for haul out services. This facility is a place where tenants can purchase repair services, obtain a new paint job, and boat haul out services. It is also the maintenance shop for the Marina with limited square footage for a small boat yard. OFFICE (Lawrence Street T-Head) The Marina was promised an office over 26 years ago. For 20 years, the Marina office was located on Lawrence Street T-Head in a rented portable building. Eight years ago it moved into the Lawrence Street Boaters Facility. This Boaters Facility was designed and funded by the state for the sole purpose of providing a facility for tenants and the general public. The office takes up all the conference space which would otherwise be a gathering place for tenants to lounge, play cards, use a computer, watch TV, or assemble. It currently houses four open offices and a work area for field staff.

RETAIL SPACE (Coopers Alley L-Head) Currently the Marina only has a small square footage of retail space available to rent, approximately 425 square feet. It limits the Marina's ability to increase revenue. The current facilities are inadequate and undersized, and will impair our ability to be a premier municipal marina. The current facility is not able to support the more than doubled growth to the Cooper's landmass.

Expenditures		2019	2020	2021	2022	2023	Total
Construction/Rehab					7,200,000		7,200,000
Testing					260,000		260,000
Design				500,000			500,000
Contingency					650,000		650,000
Engineering Svc					195,000		195,000
	Total			500,000	8,305,000		8,805,000
Funding Sources		2019	2020	2021	2022	2023	Total
Type A/B Sales Tax				500,000	8,305,000		8,805,000
	Total			500,000	8,305,000		8,805,000

Budget Impact/Other	
Additional Revenue is possible from	these improvements; estimated at \$250,000 to \$750,000 over the three years after completion

City of Corpus Christi, Texas

ject Name I Januaria 0	Irrigation Reha	b				
^{ject Name} Landscaping &	in gation itema					
Type Reconditioning-Ass	set Longevit Dep	partment Marina				
Useful Life 25 years		Contact Marina	Superintendent	the second second		-
Category Site Improvements		Priority 4 Import	tant- Community I	ıvest		
		Status Active	•	1	Ne	
escription				A.S.	1 1	
s project would replace the virtu Lawrence T-Heads.	ally non-functioning i	rrigation systems	s needed to suppo	ort landscaping	plants on all th	e landmasses, l
Lawrence 1-ficaus.						
stification						
nsistant with Mission Element 1	22- To provide moder	n, clean, and ser	viceable amenitie	es to support do	ckage and area.	
	22- To provide moder 2019	rn, clean, and serr 2020	viceable amenitie	es to support do 2022	ckage and area. 2023	Total
nsistant with Mission Element 1 <u>Expenditures</u> Construction/Rehab						
Expenditures					2023	Total
Expenditures Construction/Rehab					2023 50,000	Total 50,000
Expenditures Construction/Rehab Testing				2022	2023 50,000	Total 50,000 2,000
Expenditures Construction/Rehab Testing Design				2022	2023 50,000 2,000	Total 50,000 2,000 4,000
Expenditures Construction/Rehab Testing Design Contingency				2022	2023 50,000 2,000 5,000	Total 50,000 2,000 4,000 5,000
Expenditures Construction/Rehab Testing Design Contingency Engineering Svc	2019 Total	2020	2021	2022 4,000 4,000	2023 50,000 2,000 5,000 1,500 58,500	Total 50,000 2,000 4,000 5,000 1,500 62,500
Expenditures Construction/Rehab Testing Design Contingency Engineering Svc Funding Sources	2019			2022 4,000 4,000 2022	2023 50,000 2,000 5,000 1,500 58,500 2023	Total 50,000 2,000 4,000 5,000 1,500 62,500 Total
Expenditures Construction/Rehab Testing Design Contingency Engineering Svc	2019 Total 2019	2020	2021	2022 4,000 4,000 2022 4,000	2023 50,000 2,000 5,000 1,500 58,500 2023 58,500	Total 50,000 2,000 4,000 5,000 1,500 62,500 Total 62,500
Expenditures Construction/Rehab Testing Design Contingency Engineering Svc Funding Sources	2019 Total	2020	2021	2022 4,000 4,000 2022	2023 50,000 2,000 5,000 1,500 58,500 2023	Total 50,000 2,000 4,000 5,000 1,500 62,500 Total
Expenditures Construction/Rehab Testing Design Contingency Engineering Svc Funding Sources	2019 Total 2019	2020	2021	2022 4,000 4,000 2022 4,000	2023 50,000 2,000 5,000 1,500 58,500 2023 58,500	Total 50,000 2,000 4,000 5,000 1,500 62,500 Total 62,500

City of Corpus Christi, Texas

Project # 21025

 Project Name
 New Coopers Boat Facility

 Type
 Improvement/Additions

 Useful Life
 35 years

 Category
 Site Improvements

 Priority
 4 Important- Community Invest

Description

This project will provide an adequate facility for the increased volume of both tenants and the general public. Creating a new Boater's Facility with additional restrooms/showers, increasing the number of washers and dryers, upgrading the secured door access to be uniform with the other facilities and modernizing the public restrooms would increase customer satisfaction.

Justification

he existing facility only has two restrooms and one washer and dryer. With the addition of 119 slips, the volume of use has increased tremendously to the building. On the other two landmasses (Peoples and Lawrence Streets), tenants have access to multiple restrooms and multiple washers/dryers. This landmass houses the only three-lane public boat ramp, multi-unit outdoor dry-dock storage, Jane's Seafood & Bait Stand, Haulout Facility & Marina Maintenance along with Gulf Stream Marine and the Corpus Christi Yacht Club. It is also the staging area for World Class Regattas, which are scheduled for the next three years. It is a busy location. Plus, the security access is not uniform with the other Boater's Facilities. It has a key-pad access rather than the fob-key access, creating an inconvenience to tenants and staff and the code is easily compromised.

Expenditures		2019	2020	2021	2022	2023	Total
Construction/Rehab					3,400,000		3,400,000
Inspection					136,000		136,000
Design				275,000			275,000
Contingency					340,000		340,000
Engineering Svc					102,000		102,000
	Total			275,000	3,978,000		4,253,000
Funding Sources		2019	2020	2021	2022	2023	Total
Type A/B Sales Tax				275,000	3,978,000		4,253,000
	Total			275,000	3,978,000		4,253,000

Budget Impact/Other

City of Corpus Christi, Texas

Project # 21027 Project Name New Peoples Boardwalk **Department** Marina Type Improvement/Additions Useful Life 25 years Contact Marina Superintendent Category Site Improvements Priority 2 Critical- Asset Condition\longe Status Active

Description

This project will provide a new Boardwalk for tourists, tenants and the general public. Creating a new Boardwalk with a sustainable base, such as cement pilings, that will be more durable long term. Electrical and water utilities would need to be upgraded. This would increase pedestrian safety, increase customer satisfaction and reduce maintenance.

Justification

The existing Boardwalk and support pilings are made entirely of wood. With the consistently wet environment, the wooden pilings deteriorate quickly. The lifespan is less than ten years and replacing is timely and costly. Plus, Marina Staff is constantly monitoring the area for safety hazards. In addition, every year there is an increase in the volume of events, walks and festivals along the Seawall. This creates more pedestrian traffic along the Peoples Street T-Head Boardwalk.

Expenditures		2019	2020	2021	2022	2023	Total
Construction/Rehab						2,000,000	2,000,000
Testing						132,000	132,000
Design					264,000		264,000
Contingency						330,000	330,000
Engineering Svc						99,000	99,000
	Total				264,000	2,561,000	2,825,000
Funding Sources		2019	2020	2021	2022	2023	Total
Type A/B Sales Tax					264,000	2,561,000	2,825,000
	Total				264,000	2,561,000	2,825,000

Budget Impact/Other

City of Corpus Christi, Texas

Project # 21021

ect Name R	eplace Peoples Boaters F	acility Roof	
Туре	Reconditioning-Asset Longevit	Department Marina	
Useful Life	15 years	Contact Marina Superintendent	
Category	Site Improvements	Priority 2 Critical- Asset Condition\longe	-



Description

This project will provide a new roof for the Peoples Street T-Head Boater's Facility utilized by the general public, tourists and Marina Tenants. Replacing the existing flat, metal roof with new materials, installing gutters over both doorways into the Boater's Facility and removing and covering the existing skylight with new materials.

Status Active

Justification

The flat metal roof on the Peoples Street T-Head Boater's Facility needs replacing. Marina Staff has been patching it as it is rapidly approaching the end of its lifespan; however, patches last for only so long. The Marina's caustic, salty environment takes a toll on buildings and equipment and the roof is no exception. The building is currently experiencing some minor leaks.

Expenditures	2019	2020	2021	2022	2023	Total
Construction/Rehab			100,000			100,000
Testing			4,000			4,000
Design			8,000			8,000
Contingency			10,000			10,000
Engineering Svc			3,000			3,000
Tot	al		125,000			125,000
Funding Sources	2019	2020	2021	2022	2023	Total
Marina Fund Reserve			125,000			125,000
To	tal		125,000			125,000

Budget Impact/Other

The completion of this project will maintain the current and potentially increase future revenues. Marina Tenants appreciate a well-maintained facility and share the word with others in the boating community.

City of Corpus Christi, Texas

Project # 21026 Project Name Replace Piers ABCDL Type Improvement/Additions Department Marina Useful Life 25 years Contact Zategory Site Improvements Priority Status Active Project Marina Tenant and visiting vessel traffic to the Marina. Replacing Piers A, B, C, D & L with new materials and making upgrades to the infrastructure makes the Marina more marketable. This results in the Marina being more profitable as well as providing better amenities to our existing and future customers.

Justification

PIERS A, B, C, D (Lawrence Street T-Head)

These floating piers have been in operation since the 1980's. They have approached the end of their life cycle. The floating piers were some of the first ones of its type installed in the Marina. Pilings are shorter than the newest additions by several feet. They will need to be upgraded to taller pilings. Now the floating piers are at the end of their life cycle and need to be replaced. In addition, there are no pump-outs located on these piers. Tenants must travel to the nearest pump-out located at Coopers L-Head. In order to remain competitive, individual pump-outs are vital to the new piers. PIER L (Coopers Alley L-Head) This is one of the last remaining large fixed piers in the Marina. With annual high tides, there have been multiple electrical shortages over the past few years as much of the dock becomes submerged. The pilings would need to be upgraded as well as a electrical and install individual pumps too. The piers will continue to deteriorate, become a safety hazard and then become unleasable effecting the Marina's ability to be profitable and self sustaining.

Expenditures		2019	2020	2021	2022	2023	Total
Construction/Rehab						12,000,000	12,000,000
Testing						480,000	480,000
Design					960,000		960,000
Contingency						1,200,000	1,200,000
Engineering Svc						360,000	360,000
	Total				960,000	14,040,000	15,000,000
Funding Sources		2019	2020	2021	2022	2023	Total
Type A/B Sales Tax					960,000	14,040,000	15,000,000
	Total				960,000	14,040,000	15,000,000

Budget Impact/Other

2019 thru 2023

City of Corpus Christi, Texas

roject # 21024						
roject Name Upgrade Marina	a WiFi					
Type Equipment	D	epartment Marina				
Useful Life 7 years		Contact Marina S	Superintendent			0 (
Category Capital Equipment/S	System	Priority 5 Needer	d- Deficient Servi	ces		
		Status Active				•••
Description						
Justification he existing WIFI system is 20+ yea urden on this limited system. Plus.						
he existing WIFI system is 20+ yea urden on this limited system. Plus, yeakening of the signal. Currently, t ccess the WIFI on their boats. Acco farina industry.	tenants have placed tenants use the WIF	l repeater devices of I only in the Boate	on their vessels er's Facilities wh	which has resul here the signal i	ted in additional s stronger becau	l distorting ar se they are u
he existing WIFI system is 20+ yea urden on this limited system. Plus, reakening of the signal. Currently, t ccess the WIFI on their boats. Acco	tenants have placed tenants use the WIF ess to free WIFI has	I repeater devices of I only in the Boate become the norm	on their vessels er's Facilities wh for tenants acro	which has resul here the signal is s the United S	ted in additional s stronger becau tates. It is an exp	distorting ar se they are un pected amenin
he existing WIFI system is 20+ yea urden on this limited system. Plus, reakening of the signal. Currently, t ccess the WIFI on their boats. Acco farina industry. Expenditures	tenants have placed tenants use the WIF ess to free WIFI has	I repeater devices of I only in the Boate become the norm	on their vessels er's Facilities wh for tenants acro	which has resul here the signal is s the United S	ted in additional s stronger becau tates. It is an exp 2023	distorting ar se they are un bected amenin Total
he existing WIFI system is 20+ yea urden on this limited system. Plus, reakening of the signal. Currently, t ccess the WIFI on their boats. Acce <u>farina industry.</u> <u>Expenditures</u> Construction/Rehab	tenants have placed tenants use the WIF ess to free WIFI has	I repeater devices of I only in the Boate become the norm	on their vessels er's Facilities wh for tenants acro	which has resul here the signal is s the United S	ted in additional s stronger becau tates. It is an exp 2023 175,000	distorting ar se they are un bected amenin Total 175,000
he existing WIFI system is 20+ yea urden on this limited system. Plus, yeakening of the signal. Currently, t ccess the WIFI on their boats. Acco farina industry. Expenditures Construction/Rehab Testing Design	tenants have placed tenants use the WIF ess to free WIFI has	I repeater devices of I only in the Boate become the norm	on their vessels er's Facilities wh for tenants acro	which has resul here the signal is s the United S	ted in additional s stronger becau tates. It is an exp 2023 175,000 7,000	I distorting ar se they are unpected amening Total 175,000 7,000 14,000
he existing WIFI system is 20+ yea urden on this limited system. Plus, yeakening of the signal. Currently, t ccess the WIFI on their boats. Acco <u>Marina industry.</u> <u>Expenditures</u> Construction/Rehab Testing	tenants have placed tenants use the WIF ess to free WIFI has	I repeater devices of I only in the Boate become the norm	on their vessels er's Facilities wh for tenants acro	which has resul here the signal is s the United S	ted in additional s stronger becau tates. It is an exp 2023 175,000 7,000 14,000	distorting ar se they are un bected amenin Total 175,000 7,000
he existing WIFI system is 20+ yea urden on this limited system. Plus, reakening of the signal. Currently, t ccess the WIFI on their boats. Acco farina industry. Expenditures Construction/Rehab Testing Design Contingency	tenants have placed tenants use the WIF ess to free WIFI has	I repeater devices of I only in the Boate become the norm	on their vessels er's Facilities wh for tenants acro	which has resul here the signal is s the United S	ted in additional s stronger becau tates. It is an exp 2023 175,000 7,000 14,000 17,500	I distorting ar se they are unpresented amening Total 175,000 7,000 14,000 17,500
he existing WIFI system is 20+ yea urden on this limited system. Plus, reakening of the signal. Currently, to ccess the WIFI on their boats. Acco <u>farina industry.</u>	tenants have placed tenants use the WIF ess to free WIFI has 2019	I repeater devices of I only in the Boate become the norm	on their vessels er's Facilities wh for tenants acro	which has resul here the signal is s the United S	ted in additional s stronger becau tates. It is an exp 2023 175,000 7,000 14,000 17,500 5,250	I distorting ar se they are unpected amening Total 175,000 7,000 14,000 17,500 5,250
he existing WIFI system is 20+ yea urden on this limited system. Plus, reakening of the signal. Currently, t ccess the WIFI on their boats. Acco farina industry. Expenditures Construction/Rehab Testing Design Contingency	tenants have placed tenants use the WIF ess to free WIFI has 2019 Total	I repeater devices of I only in the Boate become the norm 2020	on their vessels er's Facilities wh for tenants acro 2021	which has resultered the signal is so the United S 2022	ted in additional s stronger becau tates. It is an exp 2023 175,000 7,000 14,000 17,500 5,250 218,750	I distorting ar se they are unpected amening Total 175,000 7,000 14,000 17,500 5,250 218,750
he existing WIFI system is 20+ yea urden on this limited system. Plus, reakening of the signal. Currently, t ccess the WIFI on their boats. Acco farina industry. Expenditures Construction/Rehab Testing Design Contingency Engineering Svc Funding Sources	tenants have placed tenants use the WIF ess to free WIFI has 2019 Total	I repeater devices of I only in the Boate become the norm 2020	on their vessels er's Facilities wh for tenants acro 2021	which has resultered the signal is so the United S 2022	ted in additional s stronger becau tates. It is an exp 2023 175,000 7,000 14,000 17,500 5,250 218,750 2023	Total 175,000 7,000 14,000 17,500 5,250 218,750 Total

Budget Impact/Other

	MARINA FIS	CAL YE	AR 2021		ROGRA	AM LO	NG-RA	NGE					
	MARINA LONG-RANGE CIP FY 23-24 FY 24-25 FY 25-26 FY 26-27 FY 27-28 FY 28-29 FY 29-30 FY 24-30												
SEQ	Project Name	Year 4	Year 5	Year 6	Year 7	Year 8	Year 9	Year 10	TOTALS				
LR 1	Replace LST Finger Piers	136,000	1,989,000						2,125,000				
	oject will upgrade an existing and aging ir ce Street T-Head stem. This will provide								cated on				
LR 2	Build New L-head Pier	500,000	5,500,000						6,000,000				
	is project will upgrade all existing AEP lighting to energy efficient LED technology thus increasing lighting within the Marina Complex. This will enhance the overall perience of Marina Tenants, tourists and the general public.												
LR 3	Dredging	2,000,000							2,000,000				
This pro	pject will allow the Marina to offer deeper	depth slips with	more options to	current and fut	ure Tenants. a	and the gene	ral public.						

LR 4	Lighting Upgrades	8,800	140,700				149,500
	oject will upgrade all existing AEP lighting ence of Marina Tenants, tourists and the g	• ·			na Complex.	This will enha	nce the overall

LR 5	Park Land Upgrades		232,000	3,393,000					3,625,000
This pro	oject will upgrade park lands to enhance	tourists, tenants	and the general	public experienc	e; adding be	nches, shade	structures a	nd art to lanc	Imasses.

LR 6	Parking Lot + Sidewalk Upgrades	536,000	783,900						1,319,900
This pro	pject will replace damaged and broken sig	lewalks througho	out the Marina Co	mplex and repai	irs/resurfacin	ig asphalt, in	stallation of n	iew parking b	oumpers and

striping for all parking spaces; thus creating a safe place for tourists, tenants and the general public.

LR 7	Breakwater Study Survey Services		37,500	300,000					337,500
Corpus	oject would identify best options for the r Christi. Larger vessels mean larger and v been underwater for many years. Add	stronger wave a	tion. The last st	udy is more that	n 10 years ol	d and has Su	n Fish Island	being fortifie	d. The Island

MARINA LONG-RANGE CIP TOTAL:	3,180,800	8,683,100	3,693,000	-	-	-	-	15,556,900

City of Corpus Christi, Texas





Obligation to the Future





CITY OF CORPUS CHRISTI GAS PROGRAM

This year's Gas Department Capital Improvement Program represents an investment in the City's natural gas system to address increased growth in the area, expand market development and invest in the infrastructure needs of the system. Previous pipeline replacement and expansion projects have come together to improve service, reliability, cut costs, and adequately plan for the future of our distribution system.

Currently, the Gas Department is responsible for over 1,300 miles of distribution gas mains with more than 54,000 active residential and commercial customers. This amounts to the purchase and delivery of approximately 3,600,000 MCF (Thousand Cubic Feet) of natural gas per year.

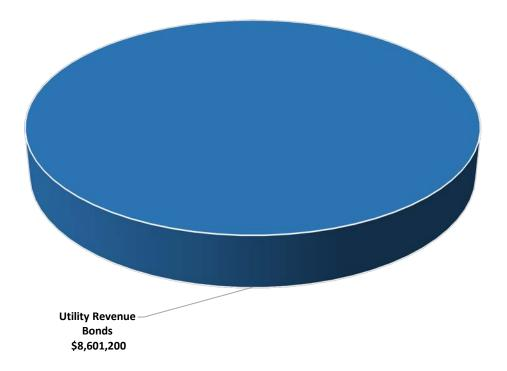
Included in this year's capital improvement program are several projects that focus on pipe replacement and pipe expansion projects. Pipe replacement project are budgeted for the replacement of aging infrastructure through-out the City in support of the Gas Department's Distribution Integrity Management Program. Expansion projects are budgeted and are going to be utilized for expansion of the system in new neighborhoods and commercial districts.

In addition to the projects listed, the FY 2020-2021 Gas Capital Improvement Program Budget includes funds to support City street projects that require upgrading or moving of gas transmission lines.

GAS PROGRAM

	-	/EAR ONE 2020 -2021	-	EAR TWO 2021- 2022	 EAR THREE 2022- 2023
TOTAL PROGRAMMED EXPENDITURES	\$	8,601,200	\$	5,378,329	\$ 3,423,019
FUNDING					
Utility Revenue Bonds	\$	8,601,200	\$	5,378,329	\$ 3,423,019
TOTAL PROGRAMMED FUNDS:	\$	8,601,200	\$	5,378,329	\$ 3,423,019

Gas FY 2021 CIP: \$8,601,200

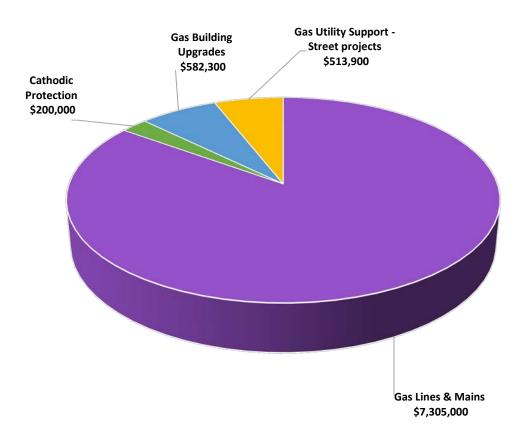


GAS PROGRAM

FY 2021 CIP EXPENDITURES BY PROJECT TYPE

Gas Utility Support - Street projects	\$ 513,900
Gas Building Upgrades	\$ 582,300
Cathodic Protection	\$ 200,000
Gas Lines & Mains	\$ 7,305,000

Gas FY 2021 CIP: \$8,601,200



GAS DEPARTMENT FISCAL YEAR 2021 CIP PROGRAM SHORT-RANGE

	GAS SHORT-RANGE CIP	As of April 2020	Funding Programed for FY 20-21	Funding Programed for FY 21-22	Funding Programed for FY 22-23	Short-Range FY21-23
Project #	Project Name	Encumbrances & Remaining Budget	Year 1	Year 2	Year 3	TOTALS
20112	Cathodic Protection Upgrades		200,000	200,000	200,000	600,000
21009	Gas Department Building Upgrades		582,300	655,000		1,237,300
E12132	Gas Lines / Regulator Stations Replacement / Extension Program	357,000	2,405,000	2,405,000	2,405,000	7,215,000
E12131	New Gas Transmission Main	17,200	700,000	700,000	700,000	2,100,000
E15162	TxDOT Gas Line Relocation (Harbor Bridge)		4,200,000	800,000		5,000,000
	GAS PROJECT TOTAL:	374,200	8,087,300	4,760,000	3,305,000	16,152,300
	Gas Utility Support - Street projects	508,009	513,900	618,329	118,019	1,250,248
	GAS SHORT-RANGE CIP TOTAL:	882,209	8,601,200	5,378,329	3,423,019	17,402,548

GAS FUNDING	As of April 2020	Funding Programed for FY 20-21	Funding Programed for FY 21-22	Funding Programed for FY 22-23	Short-Range FY21-23
Revenue Source	Encumbrances & Remaining Budget	Year 1	Year 2	Year 3	TOTALS
Pay Go	865,009				-
Utility Revenue Bonds	17,200	8,601,200	5,378,329	3,423,019	17,402,548
GAS DEPARTMENT FUNDING TOTAL:	882,209	8,601,200	5,378,329	3,423,019	17,402,548

City of Corpus Christi, Texas

et # E13022						
et Name Cathodic Protecti	on Upgrades				~	
Type Improvement/Addition	is Depa	rtment Gas			DB	mer Rectifier Unit
Useful Life 25 years	-		of Gas Operations			Groundbed Anodes
Category Gas	Р	riority 2 Critica	l- Asset Condition	longe	Set	- I I I
		Status Active			Pipoline	-ve C
ription]					
tion System to Impressed Curren external corrosion. This system a fication stency with the Comprehensive	also uses anodes that	have longer eff	ective lifespan a			
xternal corrosion. This system a	also uses anodes that	have longer eff	ective lifespan a			
sternal corrosion. This system a fication stency with the Comprehensive	also uses anodes that	have longer eff	ective lifespan a			
fication fication stency with the Comprehensive broject will decrease long term of	also uses anodes that Plan: Policy Stateme perational and mainte	have longer eff	& 6; pp. 55-57;	nd will reduce a	anode replacem	ent costs.
fication fication stency with the Comprehensive project will decrease long term of Expenditures	also uses anodes that Plan: Policy Stateme perational and mainte	have longer eff	& 6; pp. 55-57; 2021	2022	anode replacem	ent costs.
fication fication stency with the Comprehensive is project will decrease long term of Expenditures Inspection Capital Equipment	also uses anodes that Plan: Policy Stateme perational and mainte	have longer eff	& 6; pp. 55-57; 2021 20,000	nd will reduce a 2022 20,000	2023 20,000	Total 60,000
Expenditures Inspection	Plan: Policy Stateme perational and mainte 2019	have longer eff hts pp. 48: 1,3 & enance cost. 2020	2021 20,000 200,000	2022 20,000 180,000 200,000	2023 20,000 180,000 200,000	Total 60,000 600,000
fication fication stency with the Comprehensive is project will decrease long term of Expenditures Inspection Capital Equipment	Plan: Policy Stateme perational and mainto 2019	have longer eff	<pre>& 6; pp. 55-57; 2021 20,000 180,000</pre>	2022 20,000 180,000	2023 20,000 180,000	Total 60,000 540,000

This project will decrease long term operational and maintenance cost, as well as offer inspection benefits.

City of Corpus Christi, Texas

Project # 21009 Project Name Gas Department Building Upgrades Type Reconditioning-Asset Longevit Department Gas Useful Life 25 years Contact Director of Gas Operations Category Building Rehabilitation Priority 2 Critical- Asset Condition\longe Status Active

The work will consist of repaying the parking lot for employees and city vehicles, repair the fence around the equipment area, repair/replace the existing handicap ramp, upgrade the existing windows in the building, add a backup generator, ventilation duct work and general repairs to buildings interior and painting.

Justification

The implementation of this project is needed to upgrade existing building to maintain a safe and effective work environment. Consistency with the Comprehensive Plan: Policy Statements pp. 48: 1,3 & 6; pp. 55-57; Gas Master Plan

Expenditures	2019	2020	2021	2022	2023	Total
Construction/Rehab			500,000	500,000		1,000,000
Testing				10,000		10,000
Inspection				10,000		10,000
Design			80,000			80,000
Contingency				100,000		100,000
Engineering Svc			1,500	20,000		21,500
Admin Reimbursement			800	15,000		15,800
Total			582,300	655,000		1,237,300
Funding Sources	2019	2020	2021	2022	2023	Total
Revenue Bonds			582,300	655,000		1,237,300
Tota	1		582,300	655,000		1,237,300

Budget Impact/Other

This project will decrease operational and maintenance costs, as well as offer longevity to the HVAC system.

City of Corpus Christi, Texas

Project # E12132 Project Name Gas Lines/Regulator Station Replacement Program Type Reconditioning-Asset Longevit **Department** Gas Useful Life 25 years Contact Executive Director of Utilities Category Gas Priority 2 Critical- Asset Condition\longe **Status** Active Description This project involves assessment and replacement of existing City gas pipelines at or beyond their useful service life. Lines and regulator stations in the most deteriorated condition, and those creating the most severe maintenance issues, will be prioritized for replacement. This project will also extend existing lines, opening up new service opportunities and support gas line improvements to programmed street and utilities projects that arise during the year. Justification Consistency with the Comprehensive Plan: Policy Statements pg. 48: 1,3 & 6; pp. 55, 56, 60 & 61 This program allows strategic system recapitalization to prevent future line breakages and interruption of service due to aging infrastructure. **Expenditures** 2019 2020 2021 2022 2023 Total Construction/Rehab 357,000 1,850,000 1,850,000 1,850,000 5,907,000 Inspection 190,000 190,000 190,000 570,000 Design 180,000 180,000 180,000 540,000 Contingency 185,000 185,000 185,000 555,000 357,000 2,405,000 2,405,000 2,405,000 7,572,000 Total **Funding Sources** 2019 2020 2021 2022 2023 Total **Revenue Bonds** 357,000 2,405,000 2,405,000 2,405,000 7,572,000 357,000 2,405,000 2,405,000 7,572,000 2,405,000 Total

Budget Impact/Other

This program allows strategic system recapitalization to prevent future line breakages and interruption of service due to aging infrastructure and also avoids major rate fluxuations.

City of Corpus Christi, Texas

Type Improvement/Addition Useful Life 40 years Category Gas	C	rtment Gas				
•						Real
Category Gas	P	Contact Executive	e Director of Utilit	ies	MARKALISTA ALLA	ing in the second secon
		Priority 2 Critical	- Asset Condition	Vlonge	VARYIN	JECT LOCATION IS FROM 4'TO 16' Comma cleanse china ADES
Description	1				1	0 12 13
ity distribution system to the Annavi nnaville/Calallen area. This project			necting the two	system will incr	ease reliability	and capacity to
ustification	7					
Expenditures	2019	2020	2021	2022	2023	Tetal
-	2017	17,200	2021	2022	2020	LOLAT
Construction/Rehab		17,200	460 000	460 000	460 000	Total
Construction/Rehab		17,200	460,000 50,000	460,000 50,000	460,000 50.000	1,397,200
Construction/Rehab Inspection Design		17,200	460,000 50,000 150,000	460,000 50,000 150,000	460,000 50,000 150,000	
Inspection		17,200	50,000	50,000	50,000	1,397,200 150,000
Inspection Design Contingency	Total	17,200	50,000 150,000	50,000 150,000	50,000 150,000	1,397,200 150,000 450,000
Inspection Design Contingency		17,200	50,000 150,000 40,000 700,000	50,000 150,000 40,000	50,000 150,000 40,000	1,397,200 150,000 450,000 120,000 2,117,200
Inspection Design Contingency	Total 2019		50,000 150,000 40,000	50,000 150,000 40,000 700,000	50,000 150,000 40,000 700,000	1,397,200 150,000 450,000 120,000 2,117,200 Total
Inspection Design Contingency Funding Sources		17,200 2020	50,000 150,000 40,000 700,000 2021	50,000 150,000 40,000 700,000 2022	50,000 150,000 40,000 700,000 2023	1,397,200 150,000 450,000 120,000 2,117,200

City of Corpus Christi, Texas

Type Improvement/Addit	tions	Denart	ment Gas				
Useful Life 40 years	10113	Department Gas Contact Director of Gas Operations					
Category Gas		Priority 2 Critical- Asset Condition\longe					
		S	Status Active				
escription							
		1	40.10	0 (55 5()	(0, 0, <i>(</i> 1		
stification nsistency with the Comprehensiv is program allows strategic system						ē.	
nsistency with the Comprehensiv is program allows strategic system		nent of impacto	ed infrastructu				Total
nsistency with the Comprehensiv				are due to the new	v Harbor Bridg	e. 2023	Total 5,000,000
nsistency with the Comprehensiv is program allows strategic system <u>Expenditures</u>		nent of impacto	ed infrastructu	2021	v Harbor Bridge 2022		
nsistency with the Comprehensiv is program allows strategic system <u>Expenditures</u> Construction/Rehab		2019	ed infrastructu	2021	v Harbor Bridge 2022		5,000,000
nsistency with the Comprehensiv is program allows strategic system Expenditures Construction/Rehab Design	m replacem	2019 369,300 369,300	ed infrastructu	2021 4,200,000 4,200,000	v Harbor Bridge 2022 800,000 800,000	2023	5,000,000 369,300 5,369,300
nsistency with the Comprehensiv is program allows strategic system <u>Expenditures</u> Construction/Rehab	m replacem	2019 369,300	ed infrastructu	2021 4,200,000	v Harbor Bridge 2022 800,000		5,000,000 369,300

Budget Impact/Other

	GAS DEPARTMENT FISCAL YEAR 2021 CIP PROGRAM LONG-RANGE											
	GAS LONG-RANGE CIP	FY 23-24	FY 24-25	FY 25-26	FY 26-27	FY 27-28	FY 28-29	FY 29-30	Long-Range FY 24-30			
SEQ	Project Name	Year 4	Year 5	Year 6	Year 7	Year 8	Year 9	Year 10	TOTALS			
LR 1	Gas Lines / Regulator Stations Replacement / Extension Program	2,405,000	2,405,000	2,405,000	2,405,000	1,600,000	1,600,000	1,600,000	14,420,000			
This pro	oject involves assessment and replacement of e	xisting City gas p	pipelines at or be	eyond, their usef	ul service life.							
LR 2	Cathodic Protection Upgrades	200,000	200,000	200,000	200,000				800,000			
This pr	oject proposes design and construction to upgra	de current city-v	vide high pressu	e distribution sy	stem from Sacri	ficial Anode Cath	odic Protection S	System to Impre	ssed.			
LR 3	Gas Support for Street Projects	600,000	600,000	600,000	600,000	600,000	600,000	600,000	4,200,000			
This pro	oject consists of Gas support for new street pro	ects.										
	GAS LONG-RANGE CIP TOTAL:	3,205,000	3,205,000	3,205,000	3,205,000	2,200,000	2,200,000	2,200,000	19,420,000			

City of Corpus Christi, Texas

Storm Water CIP

Obligation to the Future





CITY OF CORPUS CHRISTI STORM WATER PROGRAM

FY 2020-2021 Storm Water Capital Improvement Program represents a significant investment in the City's storm water system to address increased development and critical storm water infrastructure throughout the City. Planned improvements will allocate resources for improving major and minor channels, underground main trunk lines, box culverts, collection systems, curb & gutter, inlets and outfall structures. Significant initiatives included in the Capital Improvement Program focus on ensuring compliance with state and federal regulatory requirements and planning to address the capacity limitations of existing systems. The City of Corpus Christi's Storm Water Department is currently responsible for two major drainage pump stations, over 100 miles of major ditches, 370 miles of collector ditches, 110 bridges, over 600 miles of underground storm drain pipes with 6,500 manholes, and 1,800 miles of curb & gutter with 19,000 inlets and various smaller ditches, driveway culverts and natural drainage systems.

Over the next several years, the integrity of the City's Storm Water facilities will be improved through projects planned to provide additional capacity and infrastructure lifecycle management. Additional work includes implementation of City-wide improvements to the existing major and minor ditches (concrete-lined and earthen), curb & gutter, and underground systems to increase water quality and pollution prevention as required by the City's Texas Pollutant Discharge Elimination System (TPDES) Permit.

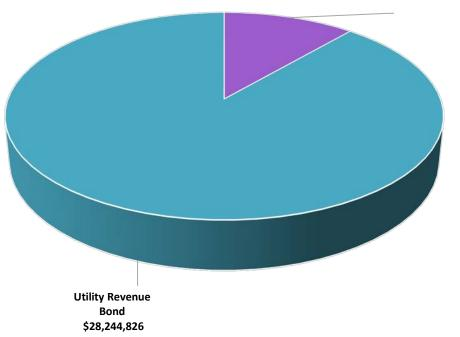
In addition to the projects listed, the FY 2020-2021 Storm Water Capital Improvement Program Budget includes funding to support street projects that require upgrading or moving storm water mains. These projects include streets listed in the Bond 2018, and prior years General Obligation Bonds.

STORM WATER

	YEAR ONE		YEAR TWO	YEAR THREE
	FY 2020 -2021		FY 2021- 2022	FY 2022- 2023
TOTAL PROGRAMMED EXPENDITURES	\$	31,862,203	\$ 22,685,206	\$ 15,204,428
FUNDING				
Grant - GLO	\$	3,617,377	\$ 3,617,378	
Utility Revenue Bond	\$	28,244,826	\$ 19,067,828	\$ 15,204,428
TOTAL PROGRAMMED FUNDS:	\$	31,862,203	\$ 22,685,206	\$ 15,204,428

Storm Water FY 2021 CIP: \$31,862,203



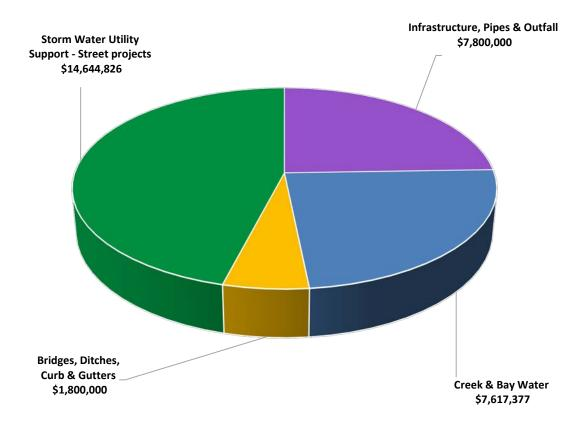


STORM WATER

FY 2021 CIP EXPENDITURES BY PROJECT TYPE

TOTAL PROGRAMMED FUNDS:	\$ 31,862,203
Storm Water Utility Support - Street projects	\$ 14,644,826
Bridges, Ditches, Curb & Gutters	\$ 1,800,000
Creek & Bay Water	\$ 7,617,377
Infrastructure, Pipes & Outfall	\$ 7,800,000
Infrastructure, Pipes & Outfall	\$ 7.800.0

Storm Water FY 2021 CIP: \$31,862,203



STORM WATER FISCAL YEAR 2021 CIP PROGRAM SHORT-RANGE

	STORM WATER SHORT-RANGE CIP	As of April 2020	Funding Programed for FY 20-21	Funding Programed for FY 21-22	Funding Programed for FY 22-23	Short-Range FY21-23
Project #	Project Name	Encumbrances & Remaining Budget	Year 1	Year 2	Year 3	TOTALS
20114	Bay Water Quality Improvement		200,000	500,000	500,000	1,200,000
E12199	Bridge Rehabilitation	45,100	600,000	600,000		1,200,000
21044	Channel Ditch Improvements	600,000	600,000	600,000	2,800,000	4,000,000
18100	Citywide Storm Water Infrastructure Rehabilitation/ Replacement	1,946,240	6,000,000	6,000,000	6,000,000	18,000,000
E10200	La Volla Creek Storm Water Modeling and Improvements	2,351,900	7,417,377	7,417,378		14,834,755
19012	Lifecycle Curb and Gutter Replacement		600,000	600,000	600,000	1,800,000
E12145	Major Outfall Assessments & Repairs	800,000	800,000	800,000		1,600,000
20277	North Beach Navigable Canal	508,988				-
21031	Storm Water Pipe Inspection		1,000,000	1,000,000	1,000,000	3,000,000
	STORM WATER PROJECT TOTAL:	6,252,228	17,217,377	17,517,378	10,900,000	45,634,755
Sto	rm Water Utility Support - Street projects	28,467,997	14,644,826	5,167,828	4,304,428	24,117,082
STO	RM WATER SHORT-RANGE CIP TOTAL:	34,720,225	31,862,203	22,685,206	15,204,428	69,751,837

STORM WATER FUNDING		Funding Programed for FY 20-21	Funding Programed for FY 21-22	Funding Programed for FY 22-23	Short-Range FY21-23
Revenue Source	Encumbrances & Remaining Budget	Year 1	Year 2	Year 3	TOTALS
Grant - GLO		3,617,377	3,617,378		7,234,755
Utility Revenue Bond	34,720,225	28,244,826	19,067,828	15,204,428	62,517,082
STORM WATER FUNDING TOTAL:	34,720,225	31,862,203	22,685,206	15,204,428	69,751,837

City of Corpus Christi, Texas

oject # 20078A							****
oject Name Bay Water Qua	ality Impr	rovement			e	And B Martin	
Type Rehabilitation		Depa	rtment Storm W	ater		Lind	3.7/
Useful Life 10 years		(Contact Executiv	e Director of Utili	ies	6	
Category Storm Drainage		P	Priority 1 Critica	l-Health & Safety	0	A CONTRACTOR	
						A MARIA	
					·		
			Status Active		1144		
escription							
his project is not engaged then S	Storm Water	lines along	Ocean Dr. will	discharge more	trashes and soli	ds to Corpus C	hristi Bay and
this project is not engaged then S e water.	Storm Water						
ustification this project is not engaged then S e water. Expenditures	Storm Water	lines along 2019	Ocean Dr. will 2020	discharge more s	2022	2023	Total
this project is not engaged then S e water. <u>Expenditures</u> Construction/Rehab	Storm Water			2021	2022 410,000	2023 410,000	Total 820,000
this project is not engaged then S e water.	Storm Water			2021 10,000	2022	2023	Total 820,000 110,000
this project is not engaged then S e water.	Storm Water			2021 10,000 160,000	2022 410,000 50,000	2023 410,000 50,000	Total 820,000 110,000 160,000
this project is not engaged then S e water. Expenditures Construction/Rehab Inspection Design Contingency	Storm Water			2021 10,000 160,000 15,000	2022 410,000 50,000 25,000	2023 410,000 50,000 25,000	Total 820,000 110,000 160,000 65,000
this project is not engaged then S e water.				2021 10,000 160,000	2022 410,000 50,000	2023 410,000 50,000	Total 820,000 110,000 160,000
this project is not engaged then S e water.				2021 10,000 160,000 15,000 10,000	2022 410,000 50,000 25,000 10,000	2023 410,000 50,000 25,000 10,000	Total 820,000 110,000 160,000 65,000 30,000
this project is not engaged then S e water.		2019	2020	2021 10,000 160,000 15,000 10,000 5,000 200,000	2022 410,000 50,000 25,000 10,000 5,000 500,000	2023 410,000 50,000 25,000 10,000 5,000 500,000	Total 820,000 110,000 160,000 65,000 30,000 15,000 1,200,000
this project is not engaged then S e water.				2021 10,000 160,000 15,000 10,000 5,000 200,000 2021	2022 410,000 50,000 25,000 10,000 5,000 500,000 2022	2023 410,000 50,000 25,000 10,000 5,000 500,000 2023	Total 820,000 110,000 160,000 65,000 30,000 15,000 1,200,000 Total
this project is not engaged then S e water.		2019	2020	2021 10,000 160,000 15,000 10,000 5,000 200,000	2022 410,000 50,000 25,000 10,000 5,000 500,000	2023 410,000 50,000 25,000 10,000 5,000 500,000	Total 820,000 110,000 160,000 65,000 30,000 15,000 1,200,000

City of Corpus Christi, Texas

et # E12199							-
^{ct Name} Bridge Rehabi	litation						-
Type Reconditioning-As	sset Longevit	Depart	t ment Storm Wa	ter			
Useful Life 25 years		Co	ntact Director of	f Water Utilities			
Category Site Improvements	3	Pri	iority 2 Critical-	Asset Condition	longe	States - July	The state of the s
		S	Status Active				
ription							
fication stency with the Comprehense inability Initiative	ive Plan: Po	licy Statement	ts pg. 48: 1,3 &	6; pp. 55, 56 &	& 58-60; 2009 S	Storm Water N	laster Plan (d
stency with the Comprehens inability Initiative	ive Plan: Po						
stency with the Comprehens	ive Plan: Po	2019	ts pg. 48: 1,3 & 2020 45.100	6; pp. 55, 56 & 2021 500.000	2022	Storm Water M	Total
inability Initiative Expenditures Construction/Rehab	ive Plan: Po		2020	2021			
stency with the Comprehense inability Initiative <u>Expenditures</u>	ive Plan: Po	2019 83,700	2020	2021 500,000	2022 500,000		Total 1,128,800
inability Initiative Expenditures Construction/Rehab Inspection	ive Plan: Po	2019 83,700 20,000	2020	2021 500,000	2022 500,000		Total 1,128,800 120,000
inability Initiative Expenditures Construction/Rehab Inspection Design	ive Plan: Po	2019 83,700 20,000	2020	2021 500,000 50,000	2022 500,000 50,000		Total 1,128,800 120,000 98,800
Expenditures Construction/Rehab Inspection Design Contingency		2019 83,700 20,000 98,800	2020 45,100	2021 500,000 50,000 50,000	2022 500,000 50,000 50,000		Total 1,128,800 120,000 98,800 100,000
inability Initiative Expenditures Construction/Rehab Inspection Design		2019 83,700 20,000 98,800 202,500	2020 45,100 45,100	2021 500,000 50,000 50,000 600,000	2022 500,000 50,000 50,000 600,000	2023	Total 1,128,800 120,000 98,800 100,000 1,447,600
Expenditures Construction/Rehab Inspection Design Contingency Funding Sources		2019 83,700 20,000 98,800 202,500 2019	2020 45,100 45,100 2020	2021 500,000 50,000 50,000 600,000 2021	2022 500,000 50,000 50,000 600,000 2022	2023	Total 1,128,800 120,000 98,800 100,000 1,447,600

Funding rehab/construction of bridges will decrease operational costs by reducing "emergency" responses and more costly maintenance actic during lifecycle of bridges.

City of Corpus Christi, Texas

Project # 21044 Project Name Channel Ditch Improvements Department Storm Water Type Improvement/Additions Useful Life 25 years Contact Category Site Improvements Priority 2 Critical- Asset Condition\longe Status Active Description

This yearly project will involve minor storm water conveyance improvements, rehab to critical concrete sections, re-contouring, excavation, clearing, upgrading culverts, scour protection and other miscellaneous best management practices throughout the City to create more positive drainage flow during low water conditions and rain events. Improvements will address critical upgrades to reduce flooding on public and private property, improve public safety, improve water quality, improve vector (pest) control, and reduce long-term maintenance costs. Improvements will take place on a routine basis to extent funding allows.

Justification

Consistency with the Comprehensive Plan: Policy Statements pg. 48: 1,3 & 6; pp. 55, 56 & 58-60; 2009 Storm Water Master Plan (draft); Sustainability Initiative

Expenditures		2019	2020	2021	2022	2023	Total
Construction/Rehab			500,000	500,000	500,000	2,215,000	3,715,000
Inspection			20,000	20,000	20,000	185,000	245,000
Design			40,000	40,000	40,000	400,000	520,000
Contingency			40,000	40,000	40,000		120,000
	Total		600,000	600,000	600,000	2,800,000	4,600,000
Funding Sources		2019	2020	2021	2022	2023	Total
Revenue Bonds			600,000	600,000	600,000	2,800,000	4,600,000
	Total		600,000	600,000	600,000	2,800,000	4,600,000

Budget Impact/Other

Restoration of channels and ditches is critical to avoid potential "washouts" that may result in encroachment, flooding and undermining of adjacent public/private structures including streets, bridges, utility lines, buildings, and homes. Additionally, fully funding rehab/construction of major channels can ultimately reduce operational cost by reducing "emergency" responses and more costly maintenance actions during lifecycle of channel. The City complies with regulatory permits by using the following measures: pollution prevention, treatment of pollution removal, storm water monitoring, and minimizing introduction of pollutants into the municipal separate storm sewer system (MS4).

City of Corpus Christi, Texas

Project # 18100

Project Name Citywide Storm Water Infrastructure Rehabilitation

TypeImprovement/AdditionsUseful Life25 yearsCategoryStorm Drainage

 Department
 Storm Water

 Contact
 Director of Water Utilities

 Priority
 2 Critical- Asset Condition\longe

Status Active



Description

This project will systematically rehabilitate and/or replace aging storm water infrastructure city-wide. Project will assess existing conditions of storm water pipe, ditches, channels, and other aging systems that have reached the end of their useful service life and correct as warranted. IDIQ (Indefinite Delivery Indefinite Quanity) contract is included in the 2019 budget.

Justification

Restoration of underground storm water systems, channels, and ditches is critical to avoid potential failures that may result in encroachment, flooding and undermining of adjacent public/private structures including streets, bridges, utility lines, buildings, and homes. Fully funding rehab/construction of storm water infrastructure can reduce operational cost by reducing "emergency" responses and more costly maintenance actions during lifecycle of infrastructure.

Expenditures	2019	2020	2021	2022	2023	Total
Construction/Rehab		1,800,000	5,050,000	5,050,000	5,050,000	16,950,000
Inspection	4,300	50,000	200,000	200,000	200,000	654,300
Design	69,314	46,240	300,000	300,000	300,000	1,015,554
Contingency		50,000	400,000	400,000	400,000	1,250,000
Engineering Svc			40,000	40,000	40,000	120,000
Admin Reimbursement			10,000	10,000	10,000	30,000
Tot	al 73,614	1,946,240	6,000,000	6,000,000	6,000,000	20,019,854
Funding Sources	2019	2020	2021	2022	2023	Total
Revenue Bonds	73,614	1,946,240	6,000,000	6,000,000	6,000,000	20,019,854
То	tal 73,614	1,946,240	6,000,000	6,000,000	6,000,000	20,019,854

Budget Impact/Other

This project will systematically rehabilitate and/or replace aging storm water infrastructure city-wide. Project will assess existing conditions of storm water pipe, ditches, channels, and other aging systems that have reached the end of their useful service life and correct as warranted.

City of Corpus Christi, Texas

Project # E10200 Project Name La Volla Creek Storm Water Modeling & Improvements Type Reconditioning-Asset Longevit Department Storm Water Useful Life 10 years Contact Executive Director of Public Wo Category Storm Drainage Priority 5 Needed- Deficient Services



Description

The City has approximately 100 miles of major ditches. As part of a programmatic approach to implement lifecycle improvements, focused on the La Volla Creek Basin, this project will identify and prioritize ditch improvements to include re-grading, slope-re-contouring and stabilization, pilot channels and concrete lining upgrades, and other best management practices. Improvements will address critical upgrades to reduce flooding to public and private property, improve public safety, improve water quality and reduce long term maintenance costs. This is a yearly program which will address problems as funding allows.

Status Active

Justification

Consistency with the Comprehensive Plan: Policy Statements pg. 48: 1,3 & 6; pp. 55, 56 & 58-60; 2009 Storm Water Master Plan (draft); Sustainability Initiative. Restoration of channels and ditches is critical to avoid potential "washouts" that may result in encroachment, flooding and undermining of adjacent public/private structures including streets, bridges, utility lines, buildings, and homes.

Expenditures	2019	2020	2021	2022	2023	Total
Construction/Rehab		1,600,000	3,627,377	5,317,378		10,544,755
Inspection		100,000	1,000,000	1,000,000		2,100,000
Design		651,900	1,200,000			1,851,900
Contingency			700,000	700,000		1,400,000
Engineering Svc			445,000	200,000		645,000
Admin Reimbursement			445,000	200,000		645,000
Tota	.1	2,351,900	7,417,377	7,417,378		17,186,655
Funding Sources	2019	2020	2021	2022	2023	Total
Grant - GLO			3,617,377	3,617,378		7,234,755
Revenue Bonds		2,351,900	3,800,000	3,800,000		9,951,900
Tot	al	2,351,900	7,417,377	7,417,378		17,186,655

Budget Impact/Other

Fully funding rehab/construction of major channels can ultimately reduce operational cost by reducing "emergency" responses and more costly maintenance actions during channel lifecycle.

City of Corpus Christi, Texas

Project # 19012 Project Name Lifecycle Curb and Gutter Replacement street gutter curb (or kerb) Department Storm Water Type Improvement/Additions Useful Life 25 years Contact Director of Water Utilities Category Storm Drainage Priority 2 Critical- Asset Condition\longe Status Active Description This is an ongoing project where damaged, rolled and failed curb and gutter is removed and replaced along with associated pavement repair throughout the City. In addition to improving drainage, areas considered hazardous to vehicular or pedestrian traffic will receive priority. This project will address problematic areas on a yearly basis as funding allows. Curb replacements shall be designed to exceed a 20-year service life. Justification Consistency with the Comprehensive Plan: Policy Statements pg. 48: 1,3 & 6; pp. 55, 56 & 58-60; 2009 Storm Water Master Plan (draft); Sustainability Initiative

Expenditures		2019	2020	2021	2022	2023	Total
Construction/Rehab		645,755		460,000	460,000	460,000	2,025,755
Inspection				40,000	40,000	40,000	120,000
Design				60,000	60,000	60,000	180,000
Contingency				40,000	40,000	40,000	120,000
	Total	645,755		600,000	600,000	600,000	2,445,755
Funding Sources		2019	2020	2021	2022	2023	Total
Revenue Bonds		645,755		600,000	600,000	600,000	2,445,755
	Total	645,755		600,000	600,000	600,000	2,445,755

Budget Impact/Other

Replacing rolled, damaged and failed curb and gutters improves area drainage by re-establishing overland drainage flow paths. Identifying isolated sections of failed curb and gutter for replacement before more extensive repairs are required extends service life and is key to minimizing future improvement costs.

City of Corpus Christi, Texas

Project # E12145 Project Name Major Outfall Assessments & Repairs Department Storm Water Type Improvement/Additions Useful Life 25 years Contact Category Storm Drainage Priority 2 Critical- Asset Condition\longe Status Active Description There are eight major storm water outfalls and more than 100 other outfalls that allow runoff to drain into Corpus Christi Bay. In 2003, 13.5

miles of these outfall structures were inspected and improvements and repairs were made to four outfalls (Alta Vista, Kinney Street, Power Street, and Louisiana). The purpose of this project is to provide an updated assessment, which may include Brawner/Proctor and Morgan outfalls, and provide recommendations for repairs, improvements and rehabilitation, as necessary. Improvements will be implemented as funding allows.

Justification

Consistency with the Comprehensive Plan: Policy Statements pg. 48: 1,3 & 6; pp. 55, 56 & 58-60; 2009 Storm Water Master Plan (draft); Sustainability Initiative

Expenditures		2019	2020	2021	2022	2023	Total
Construction/Rehab		13,258,400	800,000	650,000	650,000		15,358,400
Inspection		480,000		30,000	30,000		540,000
Design		860,600		60,000	60,000		980,600
Contingency		301,000		60,000	60,000		421,000
	Total	14,900,000	800,000	800,000	800,000		17,300,000
Funding Sources		2019	2020	2021	2022	2023	Total
Revenue Bonds		14,900,000	800,000	800,000	800,000		17,300,000
	Total	14,900,000	800,000	800,000	800,000		17,300,000

Budget Impact/Other

Restoration of underground storm water systems, channels, and ditches is critical to avoid potential failures that may result in encroachment, flooding and undermining of adjacent public/private structures including streets, bridges, utility lines, buildings, and homes. Additionally, fully funding rehab/construction of storm water infrastructure can reduce operational cost by reducing "emergency" responses and more costly maintenance actions during lifecycle of infrastructure.

City of Corpus Christi, Texas

Project # Project Nam	20277 ^{Re} North Beach Na	avigable	Canal			R AVE.		PROJECT LOCATI
Useful	TypeImprovement/AdditLife25 yearsgorySite Improvements	tions	Ċ		ater e Director of Public W l- Asset Condition\lon			
Descriptio		_		Status Active			CORPU	IS CHRISTI BAY
avigable ca	er 17, 2019, the City of anal on North Beach in (mining if the payigable	Corpus Chr	isti, Texas. T	his budget is fo	or the pre-design of	the navigab	le canal's scop	
n the findin	ngs of Phase I, a design							
n the findin Justificati o meet bot	ngs of Phase I, a design	contract wi	ll be presente s referenced i	ed to City Coun	dplains documentati	ion. Consis	stency with the	
n the findin Justification To meet bot olicy State	ngs of Phase I, a design on h drainage and flood m	contract wi	ll be presente s referenced i	ed to City Coun	dplains documentati	ion. Consis	stency with the	
n the findin Justification To meet bot Policy State	ngs of Phase I, a design on th drainage and flood m ments pg. 48: 1,3 & 6; j	contract wi	Il be presente s referenced i & 58-60; 200	ed to City Coun n FEMA, Flood 9 Storm Water	dplains documentati Master Plan (draft)	ion. Consis ; Sustainab	stency with the ility Initiative	Comprehensive Plar
a the findin fustification o meet bot olicy State	ngs of Phase I, a design on th drainage and flood m ments pg. 48: 1,3 & 6; p Expenditures Design	contract wi	Il be presente s referenced i & 58-60; 200	ed to City Coun n FEMA, Floo 9 Storm Water 2020 500,000	dplains documentati Master Plan (draft)	ion. Consis ; Sustainab	stency with the ility Initiative	Comprehensive Plar Total 500,000
n the findin Justification o meet bot olicy State	ngs of Phase I, a design on th drainage and flood m ments pg. 48: 1,3 & 6; p Expenditures Design	contract wi	Il be presente s referenced i & 58-60; 200	ed to City Coun n FEMA, Flood 9 Storm Water 2020 500,000 8,988	dplains documentati Master Plan (draft)	ion. Consis ; Sustainab	stency with the ility Initiative	Comprehensive Plar Total 500,000 8,988

Budget Impact/Other

This project is in pre-design phase. As soon as project is designed, additional information will be available to estimate on-going expenses.

City of Corpus Christi, Texas

Project # 21031 Project Name Storm Water Pi	pe Inspect	tion					STOR CROSS
Type Reconditioning-Ass	set Longevit	Depa	r tment Storm W	ater	ROOF DRAM		ROOT INTRUSION INTO LATERAL
Useful Life 10 years		С	ontact Director	of Water Utilities	1	HOUSE LATERAL FAULT	
Category Storm Drainage		P	riority 2 Critica	l- Asset Condition	longe	ED CON DRAIN FAULTY MANHOLE COVER OR FRAME	
			Status Active			SANITARI	SEWER DETERIORATED
Description	7						
ipe line upgrade and maintenance.							
Justification The City will pay higher cost to the	design engine	eering for	them to hire su	b-contractor for	CCTV inspecti	ons.	
The City will pay higher cost to the					·		Tett
The City will pay higher cost to the Expenditures		eering for 2019	them to hire su 2020	2021	2022	2023	Total
The City will pay higher cost to the <u> Expenditures</u> Construction/Rehab				2021 826,000	2022 826,000	2023 826,000	2,478,000
The City will pay higher cost to the Expenditures Construction/Rehab Inspection				2021 826,000 70,000	2022 826,000 70,000	2023 826,000 70,000	2,478,000 210,000
The City will pay higher cost to the Expenditures Construction/Rehab Inspection Design				2021 826,000 70,000 50,000	2022 826,000 70,000 50,000	2023 826,000 70,000 50,000	2,478,000 210,000 150,000
The City will pay higher cost to the Expenditures Construction/Rehab Inspection Design Contingency				2021 826,000 70,000 50,000 40,000	2022 826,000 70,000 50,000 40,000	2023 826,000 70,000 50,000 40,000	2,478,000 210,000 150,000 120,000
Fhe City will pay higher cost to the Expenditures Construction/Rehab Inspection Design	2			2021 826,000 70,000 50,000	2022 826,000 70,000 50,000	2023 826,000 70,000 50,000	2,478,000 210,000 150,000
The City will pay higher cost to the Expenditures Construction/Rehab Inspection Design Contingency Engineering Svc	2			2021 826,000 70,000 50,000 40,000 10,000	2022 826,000 70,000 50,000 40,000 10,000	2023 826,000 70,000 50,000 40,000 10,000	2,478,000 210,000 150,000 120,000 30,000
The City will pay higher cost to the Expenditures Construction/Rehab Inspection Design Contingency Engineering Svc Admin Reimbursement	2 Total	2019	2020	2021 826,000 70,000 50,000 40,000 10,000 4,000 1,000,000	2022 826,000 70,000 50,000 40,000 10,000 4,000 1,000,000	2023 826,000 70,000 50,000 40,000 10,000 4,000 1,000,000	2,478,000 210,000 150,000 120,000 30,000 12,000 3,000,000
The City will pay higher cost to the Expenditures Construction/Rehab Inspection Design Contingency Engineering Svc Admin Reimbursement	2 Total			2021 826,000 70,000 50,000 40,000 1,000,000 2021	2022 826,000 70,000 50,000 40,000 10,000 4,000 1,000,000 2022	2023 826,000 70,000 50,000 40,000 10,000 4,000 1,000,000 2023	2,478,000 210,000 150,000 120,000 30,000 12,000 3,000,000
The City will pay higher cost to the Expenditures Construction/Rehab Inspection Design Contingency Engineering Svc Admin Reimbursement	2 Total	2019	2020	2021 826,000 70,000 50,000 40,000 10,000 4,000 1,000,000	2022 826,000 70,000 50,000 40,000 10,000 4,000 1,000,000	2023 826,000 70,000 50,000 40,000 10,000 4,000 1,000,000	2,478,000 210,000 150,000 120,000 30,000 12,000 3,000,000

STORM WATER FISCAL YEAR 2021 CIP PROGRAM LONG-RANGE

S	STORM WATER LONG-RANGE CIP	FY 23-24	FY 24-25	FY 25-26	FY 26-27	FY 27-28	FY 28-29	FY 29-30	Long-Range FY 24-30
SEQ	Project Name	Year 4	Year 5	Year 6	Year 7	Year 8	Year 9	Year 10	TOTALS
LR 1	Citywide Storm Water Infrastructure Rehabilitation/ Replacement	3,000,000	3,000,000	3,000,000	3,000,000	3,000,000	3,000,000	3,000,000	21,000,000
	ject will systematically rehabilitate and/or jing systems that have reached the end of				oject will assess e	xisting condition	s of storm water	r pipe, ditches, c	channels, and
LR 2	Lifecycle Curb and Gutter Replacement	600,000	600,000	600,000	600,000	600,000	600,000	600,000	4,200,000
This is a	in ongoing project where damaged, rolled a	and failed curb and	l gutter is removed	d and replaced ald	ong with associated	d pavement repa	ir throughout th	ne City.	
LR 3	Storm Water Utility Support - Street projects	30,991,311	26,566,064	19,077,667	17,623,373	2,500,000	2,500,000	2,500,000	101,758,413
This is a	in ongoing project where damaged, rolled a	and failed curb and	l gutter is remove	d and replaced ald	ong with associated	d pavement repa	air throughout th	ne City.	
STOP	RM WATER LONG-RANGE CIP TOTAL:	34,591,311	30,166,064	22,677,667	21,223,373	6,100,000	6,100,000	6,100,000	126,958,413

City of Corpus Christi, Texas

WATER CIP



Obligation to the Future





CITY OF CORPUS CHRISTI WATER PROGRAM

Fiscal Year 2020–2021 Water Capital Improvement Program (CIP) represents a significant investment of resources to enable delivery of a reliable source of potable water to customers, while balancing long-term needs of the City and the regional area. Through periodic updates of the City-Wide Water Distribution Master Plan, local and area needs are modeled, and this information is used in the development of a capital program that is responsive to population growth, rehabilitation/replacement of aging infrastructure, and regulatory requirements while remaining attentive to funding limitations. This year's Water CIP includes projects relating to Water Treatment, Transmission, Distribution and Infrastructure improvements.

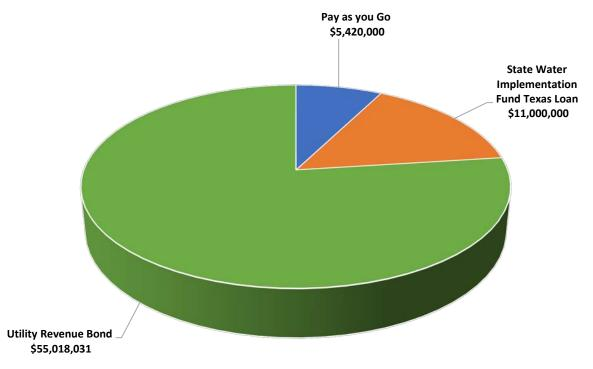
An important aspect of operating a public water system is protecting the integrity of the City's Water Treatment Plant. O.N. Stevens Water Treatment Plant (ONSWTP) was originally constructed in 1954 and has a rated capacity to produce up to 161.5 million gallons per day (MGD). On average, the plant produces approximately 60 million gallons of water per day. This year's program addresses essential improvements to the plant's chemical feed processes, infrastructure, storage, high service buildings, and treatment and distribution systems. The City's goal of exceeding Texas Commission on Environmental Quality's (TCEQ) requirements is a priority for the Water CIP program and will be achieved through both short and long-range projects.

In addition to planned water projects, the FY 2020-2021 Water Capital Improvement Program Budget includes work to support city street projects that require upgrading or moving water transmission lines. This funding will the used for street projects listed in Bond 2018 and prior General Obligation Bonds.

WATER

	YEAR ONE FY 2020 -2021	YEAR TWO FY 2021- 2022	YEAR THREE FY 2022- 2023
TOTAL PROGRAMMED EXPENDITURES	\$ 71,438,031	\$277,616,948	\$ 73,728,848
FUNDING			
Pay as you Go State Water Implementation Fund Texas Loan Utility Revenue Bond	\$ 5,420,000 \$ 11,000,000 \$ 55,018,031		\$ 73,728,848
TOTAL PROGRAMMED FUNDS:	\$ 71,438,031	\$277,616,948	\$ 73,728,848

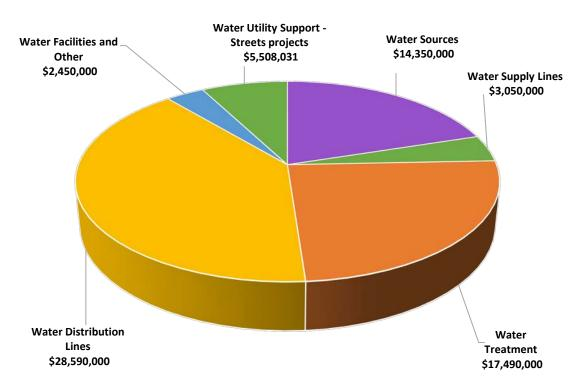
Water FY 2021 CIP: \$71,438,031





FY 2021 CIP EXPENDITURES BY PROJECT TYPE

TOTAL PROGRAMMED FUNDS:	\$ 71,438,031
Water Utility Support - Streets projects	\$ 5,508,031
Water Facilities and Other	\$ 2,450,000
Water Distribution Lines	\$ 28,590,000
Water Treatment	\$ 17,490,000
Water Supply Lines	\$ 3,050,000
Water Sources	\$ 14,350,000



Water FY 2021 CIP: \$71,438,031

	WATER SHORT-RANGE CIP	As of April 2020	Funding Programed for FY 20-21	Funding Programed for FY 21-22	Funding Programed for FY 22-23	Short-Range FY21-23
Project #	Project Name	Encumbrances & Remaining Budget	Year 1	Year 2	Year 3	TOTALS
		WATER SOU	RCES			
E13050	Choke Canyon Dam Infrastructure Improvements	300,000	1,000,000	4,650,000		5,650,000
E16265	Corpus Christi Aquifer Storage and Recovery (ASR)	300,000				
E15117	Feasibility Study Seawater Desalination	1,600,000	11,000,000	211,475,000		222,475,00
20278	Wesley Seale Dam Dewatering System	1,000,000	700,000	850,000	3,250,000	4,800,00
180548	Wesley Seale Dam Infrastructure Improvements		250,000	500,000	4,000,000	4,750,00
20258	Wesley Seale Dam Instrumentation Rehabilitation		400,000	1,125,000	1,125,000	2,650,00
21029	Wesley Seale Dam Spillway Gates Rehabilitation		1,000,000	2,000,000	2,500,000	5,500,00
	·····, ·····	WATER SUPPLY		_,,	_,,	
E13068	Mary Rhodes Pipeline Cathodic Protection Upgrade		250,000	700,000		950,00
E13037	Mary Rhodes Pipeline Phase 1 System Improvements	200,000	800,000	1,000,000	1,800,000	3,600,00
19025	Mary Rhodes Pipeline Phase 2 System Improvements		2,000,000			2,000,00
E16417	Nueces River Raw Water Pump St. Transmission Main			650,000	4,100,000	4,750,00
E11068	Nueces River Raw Water Pump Station	8,448,904				
		WATER TREAT	ſMENT			
18131	ONSWTP Clearwell No. 3	1,265,000	1,000,000		15,000,000	16,000,00
21030	ONSWTP Electrical Distribution Improvements		1,250,000	250,000		1,500,00
19032	ONSWTP Fileration System Hydraulic Improvements		1,000,000		6,000,000	7,000,00
20094A	ONSWTP Filter Building Rehabilitation - Phase 2		300,000	2,200,000		2,500,00
E10144	ONSWTP On-Site Hypochlorite Generation	3,635,454	1,800,000	1,250,000	6,000,000	9,050,00
E17047	ONSWTP Raw Water Influent and Chemical Facilities Improvements		4,500,000	10,000,000	10,000,000	24,500,00
18130	ONSWTP Sedimentation Basin Improvements	912,388	7,640,000	4,250,000		11,890,00
	- V	ATER DISTRIBUT	TION LINES			
18154	Citywide Large-Size Water Line Assessment and	113,889	350,000	350,000	1,000,000	1,700,00
19037A	Repairs Citywide Water Distribution System Indefinite Delivery (IDIQ) Program	1,112,812	6,000,000	6,000,000	6,000,000	18,000,00
E16290	Elevated Water Storage Tanks - Citywide (ACR Plan, Phase 3)	500,000	8,000,000	7,000,000		15,000,00
21038	Leopard Street & Up River Road Water Line Rep.		460,000	500,000	2,500,000	3,460,00
21039	Nueces Bay Blvd & Poth Ln Water Line		2,800,000	5,500,000	2,300,000	8,300,00
20100A	Packery Channel Water Line Improvement	400,000	2,350,000	5,555,555		2,350,00
19038	Port Avenue Water Line Replacement	50,985	1,000,000	4,000,000		5,000,00
21040	Sanddollar Pump Station Improvments	,	650,000			650,00
20101A	SH286 Water Line Replacement	200,000	-	500,000	4,000,000	4,500,00
18156	Ship Channel Water Line Relocation	584,000	1,000,000	2,800,000	2,200,000	6,000,00
E15158	TxDOT Water Line Relocation HARBOR BRIDGE		3,200,000			3,200,00
19010	Water Line Replacement Program		2,130,000	2,080,000	2,080,000	6,290,00
E13031	Water System Process Control Reliability Improvements	105,000	350,000	350,000		700,00
21041	Water Transmission Line Cathodic Protection Improvements		300,000	700,000		1,000,00
		ATER FACILITIES	AND OTHER			
E14055	Mary Rhodes Pipeline Office Building	14,215	250,000			250,00
21042	ONSWTP Construction Management	50,000	750,000	750,000	750,000	2,250,00
E15157	Utility Building Expansion	19,000	1,000,000	3,300,000		4,300,00
21043	Water Supply Master Plan		450,000			450,00
	WATER PROJECT TOTAL: Water Utility Support - Streets projects	19,811,647 13,499,718	65,930,000 5,508,031	274,730,000 2,886,948	72,305,000 1,423,848	412,965,00 9,818,82

WATER AVAILABLE FUNDING	As of April 2020	Funding Programed for FY 20-21	Funding Programed for FY 21-22	Funding Programed for FY 22-23	Short-Range FY21-23
Revenue Source	Encumbrances & Remaining Budget	Year 1	Year 2	Year 3	TOTALS
Pay Go	1,712,812	5,420,000			5,420,000
Raw Water Trust Fund	300,000				-
State Water Implementation Fund Texas Loan	1,138,000	11,000,000	211,475,000		222,475,000
Utility Revenue Bond	30,160,553	55,018,031	66,141,948	73,728,848	194,888,827
WATER FUNDING TOTAL:	33,311,365	71,438,031	277,616,948	73,728,848	422,783,827

City of Corpus Christi, Texas

Project # E13050

 Project Name
 Choke Canyon Dam Infrastructure Improvements

 Type
 Improvement/Additions
 Department
 Water Supply

 Useful Life
 40 years
 Contact
 Director of Water Utilities

 Category
 Water Supply
 Priority
 2 Critical- Asset Condition\longer

Status Active



Description

Choke Canyon Dam is located in South Texas on the Frio River, four miles west of Three Rivers, Texas, and approximately 90 miles northwest of Corpus Christi. The reservoir supplies water for municipal and industrial needs and provides recreational and environmental benefits. This project provides for various repairs and improvements identified by City and Bureau of Reclamation including, but not limited to crane repairs, soil erosion control, electrical system repairs, spillway operator motor brake repair, emergency spillway and low flow outlet controls, instrumentation repairs life safety improvements and other miscellaneous improvements required to maintain the 40-year-old structure and to comply with federal statues.

Justification

Consistency with the Comprehensive Plan: Policy Statements pp. 48: 1,3 & 6; pp. 55-57; Water Master Plan This project will ensure the normal operation and increase service life of structure.

Expenditures		2019	2020	2021	2022	2023	Total
Construction/Rehab				800,000	4,150,000		4,950,000
Inspection		31,400		100,000	250,000		381,400
Design		27,875	200,000	100,000			327,875
Contingency			100,000		250,000		350,000
	Total	59,275	300,000	1,000,000	4,650,000		6,009,275
Funding Sources		2019	2020	2021	2022	2023	Total
Revenue Bonds		59,275	300,000	1,000,000	4,650,000		6,009,275
	Total	59,275	300,000	1,000,000	4,650,000		6,009,275

Budget Impact/Other

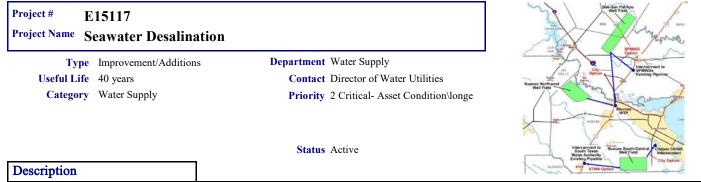
There is no projected operational impact with this project at this time. A reassessment will be done upon completion of project to determine ongoing or maintenance costs. This project is anticipated to save maintenance and operations costs by avoiding repeated spot repairs and emergency repairs. The project will also reduce liabilities to life safety.

City of Corpus Christi, Texas

	E16265					P		
roject Name	Corpus Christi A	Aquifer	Storage &	Recovery S	tudy			
Тур	e Improvement/Additi	ons	Depart	ment Water Sup	ply			
Useful Life	25 years		Co	ntact Director of	f Water Utilities	6		the state
Category	Water Supply		Pr	iority 4 Importar	nt- Community I	nvest		
ng-range wate onduct an exp ed to characte	and recovery (ASR) r planning goals. Th oratory test drilling j rize a potential ASR	e scope of program († system at	term water sup f investigation up to 3 explore the selected si	and analysis fo atory boreholes ites; Perform ge	r this ASR fea) to collect hyc ochemical ana	sibility study in lrogeological an lysis to determi	ncludes the follo nd geochemical ine the compati	owing work e l parameters t bility of treat
	, within the native aq	uifer setti	ng; Develop a					
								117 · D 1
	olicy considerations			it a technical rep	port and electr	onic presentatio	on to the Texas	Water Develo
	oolicy considerations ting the findings of D			it a technical rep	port and electr	onic presentatio	on to the Texas	Water Develo
oard summariz		District fea	sibility study.	ts pp. 48: 1,3 &	6; pp. 55-57;	Water Master F		Water Develo
oard summariz	ting the findings of E h the Comprehensiv l ensure the City foll penditures	District fea	sibility study. licy Statemen nmendations c 2019	ts pp. 48: 1,3 &	6; pp. 55-57;	Water Master F		Total
oard summariz	ting the findings of E the Comprehensive I ensure the City foll penditures Instruction/Rehab	District fea	sibility study. licy Statemen nmendations c 2019 1,010,100	ts pp. 48: 1,3 & f United States 2020	6; pp. 55-57; Bureau of Rec	Water Master F Clamation.	Plan	Total 1,010,100
ustification onsistency withis project will <u>Ex</u> Con	the findings of E the Comprehensive I ensure the City foll penditures perditures pertion/Rehab	District fea	sibility study. licy Statemen nmendations c 2019 1,010,100 46,400	ts pp. 48: 1,3 & f United States 2020 50,000	6; pp. 55-57; Bureau of Rec	Water Master F Clamation.	Plan	Total 1,010,100 96,400
ard summariz astification onsistency wir is project wil <u>Ex</u> Con Ins	ting the findings of E the Comprehensive I ensure the City foll penditures Instruction/Rehab	District fea	sibility study. Nicy Statement nmendations c 2019 1,010,100 46,400 437,400	ts pp. 48: 1,3 & f United States 2020	6; pp. 55-57; Bureau of Rec	Water Master F Clamation.	Plan	Total 1,010,100 96,400 687,400
oard summarized ustification onsistency with his project will <u>Ex</u> Con Ins	the findings of E the Comprehensive I ensure the City foll penditures perditures pertion/Rehab	District fea	sibility study. licy Statemen nmendations c 2019 1,010,100 46,400	ts pp. 48: 1,3 & f United States 2020 50,000	6; pp. 55-57; Bureau of Rec	Water Master F Clamation.	Plan	Total 1,010,100 96,400
instency with this project will be consistency with this project will be consistency with this project will be consistency be consistency with this project will be consistency be consistency with this project will be consistency be	the findings of E the Comprehensive l ensure the City foll penditures instruction/Rehab pection sign	District fea	sibility study. Nicy Statement nmendations c 2019 1,010,100 46,400 437,400	ts pp. 48: 1,3 & f United States 2020 50,000 250,000	6; pp. 55-57; Bureau of Rec	Water Master F Clamation.	Plan	Total 1,010,100 96,400 687,400
oard summariz fustification onsistency wir his project wil <u>Ex</u> Con Ins Des	the findings of E the Comprehensive I ensure the City foll penditures perditures pertion/Rehab	District fea	sibility study. blicy Statemen mmendations of 2019 1,010,100 46,400 437,400 1,493,900 2019	ts pp. 48: 1,3 & f United States 2020 50,000 250,000 300,000	6; pp. 55-57; Bureau of Rec 2021	Water Master Felamation.	Plan 2023	Total 1,010,100 96,400 687,400 1,793,900 Total
oard summariz [ustification onsistency with his project will Ex Con Ins Des Ft PA	ting the findings of D h the Comprehensive l ensure the City foll penditures hstruction/Rehab pection sign	District fea	sibility study. licy Statement mmendations c 2019 1,010,100 46,400 437,400 1,493,900	ts pp. 48: 1,3 & f United States 2020 50,000 250,000 300,000	6; pp. 55-57; Bureau of Rec 2021	Water Master Felamation.	Plan 2023	Total 1,010,100 96,400 687,400 1,793,900
oard summariz [ustification onsistency with his project will Ex Con Ins Des Ft PA	the findings of D h the Comprehensive l ensure the City foll penditures hstruction/Rehab bection sign unding Sources YGO	District fea	zibility study. alicy Statement nmendations c 2019 1,010,100 46,400 437,400 1,493,900 2019 306,900	ts pp. 48: 1,3 & f United States 2020 50,000 250,000 300,000 2020	6; pp. 55-57; Bureau of Rec 2021	Water Master Felamation.	Plan 2023	Total 1,010,100 96,400 687,400 1,793,900 Total 306,900

going or maintenance costs.

City of Corpus Christi, Texas



Project provides City with reliability, security, sustainability and availability of seawater as possible future water sources. Project provide preliminary design of seawater desalination plant. Scope of project includes governmental funds application, plant site selection, desalination technology design, water infrastructure integration plan, source water characterization, project cost analysis, design and procurement.

Justification

Consistency with the Comprehensive Plan: Policy Statements pp. 48: 1,3 & 6; pp. 55-57; Water Master Plan Program will provide sufficient increased water production capacity to support additional industries, growth, and demand. Corpus Christi will be Gulf Coast leader in desalination. Maintenance and operational costs will increase, but corresponding revenues will increase with additional water consumption.

Expenditures	2019	2020	2021	2022	2023	Total
Construction/Rehab			10,900,000	211,475,000		222,375,000
Inspection	10,100	50,000	90,000			150,100
Design	105,300	1,478,000				1,583,300
Contingency		57,000				57,000
Engineering Svc		10,000	10,000			20,000
Admin Reimbursement		5,000				5,000
Total	115,400	1,600,000	11,000,000	211,475,000		224,190,400
Funding Sources	2019	2020	2021	2022	2023	Total
PAYGO	20,400					20,400
Raw Water Trust Fund	95,000					95,000
Revenue Bonds		462,000				462,000
State Water Implementation Fund Texas Loan		1,138,000	11,000,000	211,475,000		223,613,000

Budget Impact/Other

City of Corpus Christi, Texas

Project Name Wesley Seale D	am Dewate	ring Sy	stem		a	The state	CONTRACTOR OF THE OWNER	
Type Improvement/Add	itions	Depa	rtment Water Su	ıpply			ALL	1
Useful Life 25 years		C	ontact Director	of Water Utilities			1	1 and
Category Water Supply		Р	riority 2 Critica	l- Asset Condition	longe		and the second	1
Description		Stat	us Active			Sec.		
This project provides for improven process controls and dewatering sy and updates pursuant to regulatory	stem. This proj	ect will p						
Justification								
Expenditures	2	019	2020	2021	2022	2023	Total	
Construction/Rehab	2	019	2020	2021		2023 3,000,000	3,000,000	
Construction/Rehab Testing	2	019	2020		250,000	3,000,000	3,000,000 250,000	
Construction/Rehab	2	019	2020	250,000	250,000 250,000		3,000,000 250,000 750,000	
Construction/Rehab Testing	2	019	2020		250,000	3,000,000	3,000,000 250,000	
Construction/Rehab Testing Inspection	2 Total	019	2020	250,000	250,000 250,000	3,000,000	3,000,000 250,000 750,000	
Construction/Rehab Testing Inspection	Total	2019	2020	250,000 450,000	250,000 250,000 350,000	3,000,000 250,000	3,000,000 250,000 750,000 800,000	
Construction/Rehab Testing Inspection Design	Total			250,000 450,000 700,000	250,000 250,000 350,000 850,000	3,000,000 250,000 3,250,000	3,000,000 250,000 750,000 800,000 4,800,000	
Construction/Rehab Testing Inspection Design Funding Sources	Total			250,000 450,000 700,000 2021	250,000 250,000 350,000 850,000 2022	3,000,000 250,000 3,250,000 2023	3,000,000 250,000 750,000 800,000 4,800,000	

City of Corpus Christi, Texas

Project # 180548 Project Name Wesley Seale Dam Infrastructure Improvements Department Water Supply Type Improvement/Additions Useful Life 40 years Contact Director of Water Utilities Category Water Supply Priority 2 Critical- Asset Condition\longe Status Active Description This project provides for improvements to original (1957) dam safety system including annual safety inspection, in response to previous inspection and priority investment recommendations into the system. This project will protect integrity of Wesley Seale Dam system (1957), to provide for proper inspection and updated regulatory reports per TCEQ. Justification Consistency with the Comprehensive Plan: Policy Statements pp. 48: 1,3 & 6; pp. 55-57; Water Master Plan This project will ensure City can provide reservoir supplies to its customers and other downstream rights-holders and secure structural integrity of dam through established dam safety protocols and compliance requirements from TCEQ Dam Safety Division. **Expenditures** 2019 2020 2021 2022 2023 Total Construction/Rehab 3,500,000 3,500,000 30,000 Inspection 250,000 50,000 250,000 580,000 Design 543,700 450,000 993,700 Engineering Svc 250,000 250,000 573,700 250,000 500,000 4,000,000 5,323,700 Total

Funding Sources		2019	2020	2021	2022	2023	Total
Revenue Bonds		573,700		250,000	500,000	4,000,000	5,323,700
	Total	573,700		250,000	500,000	4,000,000	5,323,700

Budget Impact/Other

Г

City of Corpus Christi, Texas

Tuma Immension out/Additi	ana Do	partment Water Su	innly			and the second
Type Improvement/Addition Useful Life 25 years	ons De	Contact Director			11-	
Category Water Distribution		Priority 2 Critica		1000		and the stand
Category water Distribution		Filority 2 Chuca	II- Asset Condition	Nonge	Come in	St.
					MAL	ST OT
	5	Status Active				and a second
Description				19	A Maria	State of
ustification						
his project will improve reliability CEQ.	,comply with state r	equirements for h	igh hazard dam o	owners and red	uce costs. This	project is rec
CEQ.		•				
	comply with state r	equirements for here the second secon	igh hazard dam o 2021	2022	2023	Total
CEQ. Expenditures		•				
CEQ. Expenditures Construction/Rehab		•	2021	2022 1,000,000	2023 1,000,000	Total 2,000,000
CEQ. Expenditures Construction/Rehab Inspection		•	2021 100,000	2022 1,000,000	2023 1,000,000	Total 2,000,000 300,000
CEQ. Expenditures Construction/Rehab Inspection Design		•	2021 100,000 286,000	2022 1,000,000 100,000	2023 1,000,000 100,000	Total 2,000,000 300,000 286,000
CEQ. Expenditures Construction/Rehab Inspection Design Engineering Svc	2019 Total	2020	2021 100,000 286,000 14,000 400,000	2022 1,000,000 100,000 25,000 1,125,000	2023 1,000,000 100,000 25,000 1,125,000	Total 2,000,000 300,000 286,000 64,000 2,650,000
CEQ. Expenditures Construction/Rehab Inspection Design Engineering Svc	2019	•	2021 100,000 286,000 14,000 400,000 2021	2022 1,000,000 100,000 25,000 1,125,000 2022	2023 1,000,000 100,000 25,000 1,125,000 2023	Total 2,000,000 300,000 286,000 64,000 2,650,000 Total
CEQ. Expenditures Construction/Rehab Inspection Design Engineering Svc	2019 Total 2019	2020	2021 100,000 286,000 14,000 400,000 2021 400,000	2022 1,000,000 100,000 25,000 1,125,000 2022 1,125,000	2023 1,000,000 100,000 25,000 1,125,000 2023 1,125,000	Total 2,000,000 300,000 286,000 64,000 2,650,000 Total 2,650,000
CEQ. Expenditures Construction/Rehab Inspection Design Engineering Svc	2019 Total	2020	2021 100,000 286,000 14,000 400,000 2021	2022 1,000,000 100,000 25,000 1,125,000 2022	2023 1,000,000 100,000 25,000 1,125,000 2023	Total 2,000,000 300,000 286,000 64,000 2,650,000 Total
CEQ. Expenditures Construction/Rehab Inspection Design Engineering Svc	2019 Total 2019	2020	2021 100,000 286,000 14,000 400,000 2021 400,000	2022 1,000,000 100,000 25,000 1,125,000 2022 1,125,000	2023 1,000,000 100,000 25,000 1,125,000 2023 1,125,000	Total 2,000,000 300,000 286,000 64,000 2,650,000 Total 2,650,000

going or maintenance costs. This project is required by TCEQ.

City of Corpus Christi, Texas

Project # 21029

i jpe n	Reconditioning-Asset Longevit	Department Water Supply	
Useful Life 4	0 years	Contact Director of Water Utilities	
Category W	Vater Supply	Priority 2 Critical- Asset Condition\longe	

Description

Wesley Seale Dam has 60 crest gates located in two separate spillways: south spillway includes 27 gates and north spillway includes 33 gates. Over the years, leakage from side seals has increased and become significant at several gates. Water flow from excessive leakage damages concrete and encourages algae and other vegetative growth. This leads to corrosion issues on gates, metal appurtenances and reinforcing steel. Project provides for necessary improvements including seal replacement, miscellaneous structural repairs, full gate reconstruction and application of a protective coating system for Dam.

Justification

Operational, maintenance, and capital cost savings will be realized as soon as these repairs are done. The current 1995 coating system is beyond its useful life and is no longer preventing degradation of critical dam safety components that are required to maintain municipal and industrial water supply and protect life safety downstream.

Expenditures	2019	2020	2021	2022	2023	Total
Construction/Rehab				1,800,000	2,500,000	4,300,000
Inspection				200,000		200,000
Design			1,000,000			1,000,000
То	tal		1,000,000	2,000,000	2,500,000	5,500,000
Funding Sources	2019	2020	2021	2022	2023	Total
Revenue Bonds			1,000,000	2,000,000	2,500,000	5,500,000
Т	otal		1,000,000	2,000,000	2.500.000	5,500,000

Budget Impact/Other	
This project will protect the dam gate	s from failure and help to prevent the sudden loss of municipal and industrial water supply, while also
enhancing life safety and reducing lia	bilities.

City of Corpus Christi, Texas

Project # E13068 Project Name Mary Rhodes Pipeline Cathodic Protection Upgrade Department Water Supply Type Improvement/Additions Useful Life 40 years Contact Director of Water Utilities Category Water Supply Priority 1 Critical-Health & Safety Status Active ce Electro Description Cathodic protection is necessary to protect buried pipeline from corrosion. The cathodic protection system for Mary Rhodes Pipeline Phase 1 was installed in 1990s, and is close to end of its service life. This project includes installation of 6 new test stations with zinc anode ground beds, installation of zinc anodes at 15 existing test stations, and removal and replacement of portions of test station components at 126 existing test stations. Justification Consistency with the Comprehensive Plan: Policy Statements pp. 48: 1,3 & 6; pp. 55-57; Water Master Plan This project will improve service life of Mary Rhodes Pipeline Phase 1 and accordingly reduce future operational and maintenance costs. **Expenditures** 2019 2020 2021 2022 2023 Total Construction/Rehab 550,700 550,000 1,100,700 Inspection 5,507 50,000 50,000 105,507 Design 162,000 200,000 362,000 Contingency 100,000 100,000 718,207 250,000 700,000 1,668,207 Total **Funding Sources** 2019 2020 2021 2022 2023 Total **Revenue Bonds** 250,000 700,000 1,668,207 718,207 250,000 700,000 718,207 1,668,207 Total **Budget Impact/Other**

This project will improve service life of Mary Rhodes Pipeline Phase 1 and accordingly reduce future operational and maintenance costs.

City of Corpus Christi, Texas

Project # E13037 Project Name Mary Rhodes Pipeline Ph.1 System Improvements Department Water Supply Type Unassigned Useful Life 40 years Contact Director of Water Utilities Category Water Supply Priority 2 Critical- Asset Condition\longe Status Active Description CORP Improvements to Mary Rhodes pipeline system are required to ensure continued reliable water from the existing Phase 1 pipeline. This project addresses replacement and upgrade of various outdated system components, including, but not limited to electrical, instrumentation, mechanical, structural, and HVAC at Woodsboro and Bloomington Pump Stations. This will assure an uninterrupted, reliable on-demand operation of pipeline system. Justification Consistency with the Comprehensive Plan: Policy Statements pp. 48: 1,3 & 6; pp. 55-57; Water Master Plan

This project will improve pipeline efficiencies, reliability, and reduce costs.

Expenditures		2019	2020	2021	2022	2023	Total
Construction/Rehab			200,000	600,000	500,000	1,800,000	3,100,000
Testing					200,000		200,000
Inspection				135,000			135,000
Design		83,484		50,000			133,484
Contingency					300,000		300,000
Engineering Svc				15,000			15,000
	Total	83,484	200,000	800,000	1,000,000	1,800,000	3,883,484
Funding Sources		2019	2020	2021	2022	2023	Total
Revenue Bonds		83,484	200,000	800,000	1,000,000	1,800,000	3,883,484
	Total	83,484	200,000	800,000	1,000,000	1,800,000	3,883,484

Budget Impact/Other

City of Corpus Christi, Texas

Type Improvement/Additions Useful Life 40 years Category Water Supply Description Description This project includes various required improven river bank stabilization due to natural erosion and stabilization due to natural erosion and stabilization	Priority 1 Critic Status Active nents to Mary Rhodes Ph	or of Water Utilities cal-Health & Safety ase 2 pumping sys	stem. Improve:	ments include,	PORT PORT DUCA REFUGO SPMWD Gene Dressn 42 Pipeline
Category Water Supply Description This project includes various required improven river bank stabilization due to natural erosion and stabilization due to natural erosion due to natural erosion due to natural erosion due to	Priority 1 Critic Status Active nents to Mary Rhodes Ph	eal-Health & Safety	stem. Improve:	Ander Ander Ander Corpus Corpus Corpus Corpus Christi Chri	PORT PORT
Description This project includes various required improven river bank stabilization due to natural erosion an	Status Active	ase 2 pumping sys	stem. Improve:	Lake Corpus Christi Christi Christi Christi Christi Christi Christi Christi	REFUGIO SAMUD Gene Division 42" Pipeline
This project includes various required improven river bank stabilization due to natural erosion an	nents to Mary Rhodes Ph			corpus christi	Gene Dressen 42 ² Pipeline GRTLAND
This project includes various required improven river bank stabilization due to natural erosion an				ments include,	but are not limited to
river bank stabilization due to natural erosion an					but are not limited to
Consistency with the Comprehensive Plan: Poli This project will improve pipeline efficiencies,			Water Master F	Plan	
Expenditures	2019 2020	2021	2022	2023	Total
Construction/Rehab		1,700,000			1,700,000
Inspection		100,000			100,000
		50,000			50,000
Design		50,000			
Design Contingency		135,000			135,000
0		,			135,000 12,000
Contingency		135,000			,
Contingency Engineering Svc		135,000 12,000			12,000
Contingency Engineering Svc Admin Reimbursement	2019 2020	135,000 12,000 3,000	2022	2023	12,000 3,000
Contingency Engineering Svc Admin Reimbursement Total	2019 2020	135,000 12,000 3,000 2,000,000	2022	2023	12,000 3,000 2,000,000

City of Corpus Christi, Texas

Type Improvement/Addi	tions	Depar	tment Water De	epartment		No. AN	THE SHESSION MARKE
Sul Life 40 years	10113	_		of Water Utilities		A Land	
tegory Water Distribution				l-Health & Safety			
		S	Status Active				ORNECT TO RAW TER RELIGENT BOX
tion							
tion							
ation bey with the Comprehensive t provides uninterrupted confidently welcome new e water shortages and a lest Expenditures	l water supj businesses	ply from Nuec . Should this	es River. The project not be	need for reliabl	e, redundant so	urces of raw wa	
cy with the Comprehensive confidently welcome new e water shortages and a lest Expenditures Construction/Rehab	l water supj businesses	ply from Nuec Should this prable public i	es River. The project not be mage.	need for reliabl realized, and Ol	e, redundant so NSWTP is faced 2022 450,000	urces of raw wa l with peak wat	er demands,
cy with the Comprehensiver provides uninterrupted confidently welcome new e water shortages and a lesser between the statement of the statemen	l water supj businesses	ply from Nueco Should this prable public i 2019	es River. The project not be mage.	need for reliabl realized, and Ol	e, redundant so NSWTP is faced 2022 450,000 200,000	urces of raw wa d with peak wat 2023 4,100,000	er demands, Total
cy with the Comprehensive confidently welcome new e water shortages and a lest Expenditures Construction/Rehab	l water supj businesses	ply from Nueco Should this prable public i 2019	es River. The project not be mage.	need for reliabl realized, and Ol	e, redundant so NSWTP is faced 2022 450,000	urces of raw wa d with peak wat 2023	er demands, Total 8,820,000
cy with the Comprehensive confidently welcome new e water shortages and a lest Expenditures Construction/Rehab	water supp businesses ss than favo	ply from Nuec Should this prable public i 2019 4,270,000	es River. The project not be mage.	need for reliabl realized, and Ol	e, redundant so NSWTP is faced 2022 450,000 200,000	urces of raw wa d with peak wat 2023 4,100,000	er demands, Total 8,820,000 200,000
ecy with the Comprehensive ect provides uninterrupted confidently welcome new e water shortages and a les Expenditures Construction/Rehab Inspection	water supp businesses ss than favo	ply from Nuec Should this porable public i 2019 4,270,000 4,270,000	res River. The project not be a mage.	need for reliabl realized, and Ol 2021	e, redundant so NSWTP is faced 2022 450,000 200,000 650,000	urces of raw wa d with peak wat 2023 4,100,000 4,100,000	er demands, Total 8,820,000 200,000 9,020,000

City of Corpus Christi, Texas

Project # E11068

Project NameNueces River Raw Water Pump StationTypeImprovement/AdditionsDepartmentWater DepartmentUseful Life40 yearsContactDirector of Water UtilitiesCategoryWater DistributionPriority1 Critical-Health & Safety



Description

This project will improve pumping capacity and reliability of Nueces River Raw Water Pump Station (NRRWPS). The pump station transfers raw water from Nueces River to O.N. Stevens Water Treatment Plant (ONSWTP). The existing station consists of two pump buildings. Pump Building No. 1 was constructed in 1954 with four vertical turbine pumps, only two of these pumps are in service now. Pump Building No. 2 was constructed in 1981 and contains four dry pit centrifugal pumps. Current pumping capacity is 140.5 MGD with all operable pumps working and firm yield is 103.0 MGD. Maximum water demand treated at ONSWTP has been 111.7 MGD and the pump station has been unable to meet peak demands. Major elements of project include refurbish Pump Building No.1 and No. 2, construct new electrical control room and new backup generator, and provide a new pump in Pump Building No.1.

Status Active

Justification

Consistency with the Comprehensive Plan: Policy Statements pp. 48: 1,3 & 6; pp. 55-57; Water Master Plan This project provides uninterrupted water supply from Nueces River. The need for reliable, redundant sources of raw water will be met and the City can confidently welcome new businesses. Should this project not be realized, and ONSWTP is faced with peak water demands, the City could face water shortages and a less than favorable public image.

Expenditures		2019	2020	2021	2022	2023	Total
Construction/Rehab		4,270,000	8,448,904				12,718,904
	Total	4,270,000	8,448,904				12,718,904
Funding Sources		2019	2020	2021	2022	2023	Total
Revenue Bonds		4,270,000	8,448,904				12,718,904
	Total	4,270,000	8,448,904				12,718,904

Budget Impact/Other

There is no projected operational impact with this project at this time. A reassessment will be done upon completion of project to determine ongoing or maintenance costs. Operational budget impact should be improved through more efficient equipment.

City of Corpus Christi, Texas

Project # 18131

Project Name ONSWTP Clearwell No. 3 Type Improvement/Additions Useful Life 40 years Category Water Treatment

 Department
 Water Department

 Contact
 Director of Water Utilities

 Priority
 1 Critical-Health & Safety



Description

Clearwell 1 at ONSWTP has a 4 MG capacity and was originally constructed in 1954. It has exceeded its design lifespan with severe deterioration. In addition, with increased treatment capacity of ONSWTP, Clearwell 1 cannot meet TCEQ requirements of providing a minimum clear well storage capacity. This project will build a new Clearwell 3 at ONSWTP to meet the requirements of treatment capacity and operations. The 10 MG Clearwell 2 at ONSWTP remains in good condition and is able to function as intended.

Status Active

Justification

Consistency with the Comprehensive Plan: Policy Statements pp. 48: 1,3 & 6; pp. 55-57; Water Master Plan This project ensures compliance with TCEQ requirements.

Expenditures		2019	2020	2021	2022	2023	Total
Construction/Rehab						15,000,000	15,000,000
Inspection				300,000			300,000
Design		1,000,000	1,241,000	50,000			2,291,000
Contingency				450,000			450,000
Engineering Svc			24,000	200,000			224,000
	Total	1,000,000	1,265,000	1,000,000		15,000,000	18,265,000
Funding Sources		2019	2020	2021	2022	2023	Total
Revenue Bonds		1,000,000	1,265,000	1,000,000		15,000,000	18,265,000
	Total	1,000,000	1,265,000	1,000,000		15,000,000	18,265,000

Budget Impact/Other

City of Corpus Christi, Texas

Project # 21030

 Project Name
 ONSWTP Electrical Distribution Improvements

 Type
 Reconditioning-Asset Longevit
 Department
 Water Department

 Useful Life
 40 years
 Contact
 Director of Water Utilities

 Category
 Water Distribution
 Priority
 2 Critical- Asset Condition\longe



Description

This project is the second phase of plant-wide electrical upgrades at ONSWTP with focus on improving reliability and resilience of Plant's electrical infrastructure, including preliminary design for a detailed condition assessment with development of construction documents, and construction phase services. Improvements include redundant power feed for the pumping complex, replacement of protection equipment that has reached end of service life, integration of power protection equipment into real-time monitoring and diagnostic network. Scope of services also includes technical assistance with troubleshooting electrical and instrumentation issues, configuration, modeling, condition assessment, and electrical system documentation management.

Status Active

Justification

Consistency with the Comprehensive Plan: Policy Statements pp. 48: 1,3 & 6; pp. 55-57; Water Master Plan This project will prevent plant shutdowns due to aged electrical equipment. Managed electrical system performance with early detection of potential causes of failure will be achieved. Power consumption monitoring for optimization will reduce operational cost.

Expenditures		2019	2020	2021	2022	2023	Total
Construction/Rehab				1,000,000			1,000,000
Inspection				25,000	25,000		50,000
Design				200,000	200,000		400,000
Contingency				25,000	25,000		50,000
	Total			1,250,000	250,000		1,500,000
Funding Sources		2019	2020	2021	2022	2023	Total
Revenue Bonds				1,250,000	250,000		1,500,000
	Total			1,250,000	250,000		1,500,000

Budget Impact/Other

Г

City of Corpus Christi, Texas

	21003 ONSWTP Filtrat	ion System H	ydraulic Impr	ovements			IP-
Тур	e Improvement/Additio	ns D	epartment Water D	Department			- long
Useful Lif	e 25 years		Contact Director	of Water Utilities			
Categor	Site Improvements		Priority 2 Critica	al- Asset Condition	n\longe		
Description		7	Status Active		20		E . In . In
=	l upgrade filtration sys	stem components	and equipment the	t has reached the	end of service	s life Addition	ally the project wil
	and channel hydraulic		system piping, rej		el gales, valves	s, and actuators,	,
fluent piping a		improvements.					-
fluent piping a	and channel hydraulic	improvements.					-
fluent piping a ustification oposed impro	nd channel hydraulic	improvements.	ack end of the pla	nt to facilitate the	e production o	f up to 200 MG	D.
fluent piping a ustification roposed impro	nd channel hydraulic ovements will fix the h penditures	improvements.	ack end of the pla	nt to facilitate the	e production o	f up to 200 MGI 2023	D. Total
Tustification roposed impro <u>Ex</u> Co	nd channel hydraulic ovements will fix the h penditures nstruction/Rehab	improvements.	ack end of the pla	nt to facilitate the	e production o	f up to 200 MGI 2023	D. <u>Total</u> 6,000,000
fluent piping a fustification roposed impro <u>Ex</u> Co De	nd channel hydraulic ovements will fix the h penditures nstruction/Rehab	improvements. ydraulics on the b 2019	ack end of the pla	nt to facilitate the 2021 1,000,000	e production o	f up to 200 MGI 2023 6,000,000	D. <u>Total</u> <u>6,000,000</u> <u>1,000,000</u>
fluent piping a fustification roposed impro Ex Co De Ft	nd channel hydraulic ovements will fix the h penditures nstruction/Rehab sign	improvements. ydraulics on the b 2019 Total	ack end of the pla	nt to facilitate the 2021 1,000,000 1,000,000	e production o	f up to 200 MG 2023 6,000,000 6,000,000	D. Total 6,000,000 1,000,000 7,000,000

Budget Impact/Other

City of Corpus Christi, Texas

Project #20094AProject NameONSWTP Filter Bldg Rehabilitation Ph#2

TypeReconditioning-Asset LongevitUseful Life40 yearsCategoryWater Treatment

Department Water Department Contact Director of Water Utilities Priority 2 Critical- Asset Condition\longe

Status Active



Description

This project will complete rehabilitation of the Filter Building at ONSWTP originally constructed in 1954. Phase 1 addressed the North wing and was completed in 2013. Under Phase 2, the South wing will be rehabilitated to house Water Quality (WQ) and Environmental Quality (EQ) staff currently located in the Chemical Building at ONSWTP. Work will consist of removing hazardous asbestos, performing structural repairs as needed, and reconfiguring available space to accommodate multiple offices, breakroom and restrooms. Currently, WQ and EQ staff are housed in a former sub-standard industrial building in close proximity to hazardous chemicals.

Justification

Consistency with the Comprehensive Plan: Policy Statements pp. 48: 1,3 & 6; pp. 55-57; Water Master Plan This project will provide safe and functional work space for Water Quality team and laboratory staff and equipment.

Expenditures		2019	2020	2021	2022	2023	Total
Construction/Rehab					1,900,000		1,900,000
Inspection					200,000		200,000
Design				200,000			200,000
Contingency				100,000	100,000		200,000
	Total			300,000	2,200,000		2,500,000
Funding Sources		2019	2020	2021	2022	2023	Total
Revenue Bonds				300,000	2,200,000		2,500,000
	Total			300,000	2,200,000		2,500,000

Budget Impact/Other

City of Corpus Christi, Texas

Project # E10144

Project Name O			
Туре	Improvement/Additions	Department Water D	
Useful Life	40 years	Contact Director	
Category	Water Treatment	Priority 1 Critic	

 Department
 Water Department

 Contact
 Director of Water Utilities

 Priority
 1 Critical-Health & Safety

Status Active



Description

The O.N. Stevens Water Treatment Plant currently uses chlorine gas to form monochloramines, the primary disinfectant in water treatment. Up to 185 tons of liquid chlorine can be stored and handled on site, in a combination of rail cars and one-ton cylinders. This project will replace existing, aging chlorine gas system with safer and more reliable on-site hypochlorite generation system. This will eliminate the health and life risk of exposure to chlorine gas to ONSWTP staff and surrounding communities. Will also include modifications to the existing chlorine dioxide system.

Justification

Consistency with the Comprehensive Plan: Policy Statements pp. 48: 1,3 & 6; pp. 55-57; Water Master Plan Proposed improvements will completely eliminate ONSWTP's dependence on hazardous liquid chlorine for water disinfection thereby reducing health and life risk of ONSWTP staff and surrounding communities.

Expenditures		2019	2020	2021	2022	2023	Total
Construction/Rehab					1,000,000	4,800,000	5,800,000
Inspection		21,600		100,000	200,000	270,000	591,600
Design		84,700	3,635,454	1,500,000	50,000	50,000	5,320,154
Contingency						880,000	880,000
Engineering Svc				200,000			200,000
	Total	106,300	3,635,454	1,800,000	1,250,000	6,000,000	12,791,754
Funding Sources		2019	2020	2021	2022	2023	Total
Revenue Bonds		106,300	3,635,454	1,800,000	1,250,000	6,000,000	12,791,754
	Total	106,300	3,635,454	1,800,000	1,250,000	6,000,000	12,791,754

Budget Impact/Other

City of Corpus Christi, Texas

Project # E17047

Project Name ONSWTP Raw Water Influ/Chem Facilities Imp

TypeImprovement/AdditionsUseful Life40 yearsCategoryWater Distribution

Department Water Department Contact Director of Water Utilities Priority 1 Critical-Health & Safety

Status Active



Description

The City initiated two separate capital projects for ONSWTP Raw Water Influent Improvements and ONSWTP Chemical Feed Facilities Improvements to solve hydraulic constraints and optimize chemical feed systems at the plant. To minimize impacts to operations and achieve cost efficiencies, construction of these two projects will be combined into one construction contract. Objectives of this combined project are to: • Eliminate all hydraulic constrictions in front end piping;

• Modernize chemical storage and chemical feed systems at ONSWTP that optimizes dosage, reliability, monitoring and control of water treatment chemicals.

These improvements are necessary to meet requirements of TCEQ Rules and Regulations 30 TAC 290.42., and support future plans to increase water treatment capacity at ONSWTP.

Justification

Consistency with the Comprehensive Plan: Policy Statements pp. 48: 1,3 & 6; pp. 55-57; Water Master Plan

This project will allow the Plant to meet upcoming demand as projected by the Texas Water Development Board, increase treatment capacity and improve treatment efficiency.

Expenditures		2019	2020	2021	2022	2023	Total
Construction/Rehab				3,600,000	8,500,000	10,000,000	22,100,000
Inspection				500,000	500,000		1,000,000
Design				100,000	100,000		200,000
Contingency				300,000	900,000		1,200,000
	Total			4,500,000	10,000,000	10,000,000	24,500,000
Funding Sources		2019	2020	2021	2022	2023	Total
Revenue Bonds				4,500,000	10,000,000	10,000,000	24,500,000
	Total			4,500,000	10,000,000	10.000.000	24,500,00

Budget Impact/Other

There is no projected operational impact with this project at this time. A reassessment will be done upon completion of project to determine ongoing or maintenance costs. The cost to treat water should be reduced due to increased plant efficiencies.

entry the

CHARTEN CO

City of Corpus Christi, Texas

Project # 18130

	NSWTP Sedimentaito	n Basin Improvements	
Useful Life	Improvement/Additions 40 years Water Treatment	Department Water Department Contact Director of Water Utilities Priority 1 Critical-Health & Safety	
Description		Status Active	and and all the

life. The existing system has a constant maintenance problem for plant operations and often fails due to lost suction or hanging up in the solids blanket. As a result, it is inefficient and ineffective at removing solids from the basins. Accumulation of solids impacts the plant's ability to reliably treat water. This project will conduct a preliminary design to determine alternatives and best option for replacing the existing system, develop detailed design and construction documents, and provide construction phase services. This project will also address one-time removal and disposal of accumulated sludge and existing vegetation in ONSWTP process lagoons.

Justification

Consistency with the Comprehensive Plan: Policy Statements pp. 48: 1,3 & 6; pp. 55-57; Water Master Plan

Expenditures		2019	2020	2021	2022	2023	Total
Construction/Rehab				6,790,000	3,990,000		10,780,000
Inspection				100,000	100,000		200,000
Design			862,388	460,000	10,000		1,332,388
Contingency			50,000	290,000	150,000		490,000
	Total		912,388	7,640,000	4,250,000		12,802,388
Funding Sources		2019	2020	2021	2022	2023	Total
PAYGO				2,990,000			2,990,000
Revenue Bonds			912,388	4,650,000	4,250,000		9,812,388
	Total		912,388	7,640,000	4,250,000		12,802,388

Budget Impact/Other

City of Corpus Christi, Texas

Project # 18154

Project Name Citywide Large-Size Water Line Assessment & Repair

TypeRehabilitationUseful Life25 yearsCategoryWater Distribution

Department Water Department Contact Director of Water Utilities Priority 2 Critical- Asset Condition\longe



Status Active

Description

A majority of the City's large diameter transmission lines have been in service many years and are made of non-plastic corrosive materials such as Cure In Place (CIP), Ductile Iron Pipe(DIP), Concrete Steel Cylinder Pressure (CSCP) and steel. In some cases, these lines were installed with cathodic protection systems to help minimize corrosion and in some cases, they weren't. This project will ensure reliable delivery of drinking water for years to come by assessing the physical condition, both external and internal, of transmission mains and associated cathodic protection systems and determining the remaining useful life of each asset. In addition, the project will also repair the most critical lines that have significant maintenance/repair history or where failure may be reasonably expected in the near future.

Justification

Consistency with the Comprehensive Plan: Policy Statements pp. 48: 1,3 & 6; pp. 55-57; Water Master Plan This project will improve the service life and water quality of City's large water lines.

Expenditures		2019	2020	2021	2022	2023	Total
Construction/Rehab					300,000	950,000	1,250,000
Inspection					50,000	50,000	100,000
Design			113,889	300,000			413,889
Contingency				50,000			50,000
	Total		113,889	350,000	350,000	1,000,000	1,813,889
Funding Sources		2019	2020	2021	2022	2023	Total
Revenue Bonds			113,889	350,000	350,000	1,000,000	1,813,889
	Total		113,889	350,000	350,000	1,000,000	1,813,889

Budget Impact/Other

City of Corpus Christi, Texas

Project # 19037A Project Name Citywide Water Distribution System IDIQ Type Reconditioning-Asset Longevit Department Water Department Useful Life 40 years Contact Director of Water Utilities Category Water Distribution Priority 2 Critical- Asset Condition\longer



Status Active

Description

This project provides a strategic lifecycle program for replacement and extension of the City's water distribution system (1,368 miles). The program is flexible and provides a systemic approach to extend service life of the system while enhancing monitoring capability and water quality. Additional benefits will include increased distribution reliability with reduced service outages, and reduced operational costs. A major priority of lifecycle improvements will maximize CIP investments increasing capacity of the system and deferring unnecessary major upgrades to pump stations and plants. This program is in response to the City's Street Preventative Maintenance Program (SPMP) and construction will be completed by Indefinite Delivery/Indefinite Quantity (IDIQ) delivery orders. Some work will be completed using in-house forces to save on costs where applicable.

Justification

Consistency with the Comprehensive Plan: Policy Statements pp. 48: 1,3 & 6; pp. 55-57; Water Master Plan Extension of service life of water mains is critical to ensuring integrity of the system. This project itself does not increase revenue or decrease expenses, but it prevents cost of maintenance from rising.

Expenditures		2019	2020	2021	2022	2023	Total
Construction/Rehab			112,812	5,000,000	5,900,000	5,000,000	16,012,812
Inspection			300,000	600,000	50,000	300,000	1,250,000
Design			200,000			200,000	400,000
Contingency			500,000	400,000	50,000	500,000	1,450,000
	Total		1,112,812	6,000,000	6,000,000	6,000,000	19,112,812
Funding Sources		2019	2020	2021	2022	2023	Total
PAYGO			1,112,812				1,112,812
Revenue Bonds				6,000,000	6,000,000	6,000,000	18,000,000
	Total		1,112,812	6,000,000	6,000,000	6,000,000	19,112,812

Budget Impact/Other

There is no projected operational impact with this project at this time. A reassessment will be done upon completion of project to determine ongoing or maintenance costs. Reference project #18094A for prior contract and projects.

City of Corpus Christi, Texas

Project # E16290 Project Name Elevated Water Storage Tanks- Citywide Type Improvement/Additions Department Water Department Useful Life 40 years Contact Director of Water Utilities Director of Water Utilities Category Water Distribution Priority 2 Critical- Asset Condition\longe Discription

The existing Elevated Storage Tanks (EST) have inadequate volume and elevation to meet minimum storage requirement as defined by Texas Commission on Environmental Quality (TCEQ). In June 2012, the TCEQ approved the City's Alternate Capacity Requirement (ACR) Implementation Plan to replace four existing elevated storage tanks (ESTs) at Pressure Zone 1 (including the O.N. Stevens Water Treatment Plant and three pump stations) with four new ESTs in four phases over a nine-year period. This Plan increases combined capacity of elevated storage for Pressure Zone 1 from current 3.5 Million Gallon (MG) to 7.5 MG. In 2016, TCEQ approved combining Phase 3 & 4 into a single project to reduce cost and accelerate ACR Implementation plan. This third phase of ACR Implementation Plan will construct 2 new EST's: a 2.5 MG EST at Division Road and a 1.25 MG EST at Nueces Bay Blvd at undetermined site. This project will demolish existing four ESTs. City is working on land acquisition and determination for these two ESTs.

Justification

Consistency with the Comprehensive Plan: Policy Statements pp. 48: 1,3 & 6; pp. 55-57; Water Master Plan This project will allow the city to meet its commitment to TCEQ as defined in the 9-year Alternative Capacity Requirement (ACR) implementation plan approved in 2012. Higher tanks will additionally provide higher pressure and better pressure stabilization in the distribution system as required. No additional costs will be incurred.

Expenditures		2019	2020	2021	2022	2023	Total
Construction/Rehab				7,350,000	7,000,000		14,350,000
Inspection		11,800		100,000			111,800
Design		292,156	500,000	50,000			842,156
Contingency		184,100		500,000			684,100
	Total	488,056	500,000	8,000,000	7,000,000		15,988,056
Funding Sources		2019	2020	2021	2022	2023	Total
Revenue Bonds		488,056	500,000	8,000,000	7,000,000		15,988,056
	Total	488.056	500.000	8.000.000	7,000,000		15,988,056

Budget Impact/Other

City of Corpus Christi, Texas

	acement	1.		E
artment Water D		4.041	Later Constant	
	of Water Utilities	-	- 7-7	
Priority 2 Critica	al- Asset Condition	\longe 📟	NO.	
Status Active				
	w PVC Pipe. This			E7/1
ed excessive rep	pair. The new line	e will serve the	community wit	thout outages and
2020	2021	2022	2023	Total
2020	2021	2022 450,000	2023 2,150,000	Total 2,600,000
2020	60,000			2,600,000 260,000
2020		450,000	2,150,000 150,000	2,600,000 260,000 400,000
2020	60,000 400,000	450,000 50,000	2,150,000 150,000 200,000	2,600,000 260,000 400,000 200,000
2020	60,000	450,000	2,150,000 150,000	2,600,000 260,000 400,000
2020	60,000 400,000	450,000 50,000	2,150,000 150,000 200,000	2,600,000 260,000 400,000 200,000
	60,000 400,000 460,000	450,000 50,000 500,000	2,150,000 150,000 200,000 2,500,000	2,600,000 260,000 400,000 200,000 3,460,000
	60,000 400,000 460,000 2021	450,000 50,000 500,000 2022	2,150,000 150,000 200,000 2,500,000 2023	2,600,000 260,000 400,000 200,000 3,460,000 Total
	60,000 400,000 460,000 2021 460,000	450,000 50,000 500,000 2022 500,000	2,150,000 150,000 200,000 2,500,000 2023 2,500,000	2,600,000 260,000 400,000 200,000 3,460,000 Total 3,460,000
		60,000 400,000 460,000 2020 2021 460,000	450,000 60,000 50,000 400,000 500,000 460,000 500,000 2020 2021 2022 460,000 500,000	450,000 2,150,000 60,000 50,000 150,000 400,000 200,000 200,000 460,000 500,000 2,500,000 2020 2021 2022 2023 460,000 500,000 2,500,000

650

City of Corpus Christi, Texas

Project # 21039 Project Name Nueces Bay Blvd & Poth Lane - Water line Department Water Department Type Improvement/Additions Useful Life 40 years Contact Director of Water Utilities Category Water Distribution Priority 2 Critical- Asset Condition\longe Status Active Description This is a new project to replace the approximately 9,000 LF of existing 16-in CIP water line along West Broadway Street and Nucces Bay Blvd. from the intersection of Nueces Bay Blvd and I-37 Frontage Rd. to the intersection of West Broadway Street and Port Ave; and 5,000 LF of existing 16-in CIP water line along Poth Lane from the intersection of Buddy Lawrence and Upriver Road. The existing 16-in CIP water line was built in 1971-1978, 1954 respectively. Justification

The existing 16-in CIP water line was built in 1954 and 1971-1978. When the new Citywide elevated storage water tanks are put into service, the increased operating pressure may result in the failure in the water distribution lines. The existing water line may break after the new elevated storage tanks are put into service, and consequently the water supply to industry area would be haulted.

Expenditures	2019	2020	2021	2022	2023	Total
Construction/Rehab			2,000,000	5,000,000		7,000,000
Inspection			250,000	250,000		500,000
Design			300,000			300,000
Contingency			250,000	250,000		500,000
Tot	al		2,800,000	5,500,000		8,300,000
Funding Sources	2019	2020	2021	2022	2023	Total
Revenue Bonds			2,800,000	5,500,000		8,300,000
То	otal		2,800,000	5,500,000		8,300,000

Budget Impact/Other

City of Corpus Christi, Texas

Project # 20100A Project Name Packery Channel Water Line Type Improvement/Additions Department Water Department Useful Life 40 years Contact Director of Water Utilities Category Water Distribution Priority 2 Critical- Asset Condition\longe Status Active

The City of Corpus Christi supplies water to Nucces County Water Improvement District No. 4 (NCWID#4) via a 24-inch line from the Flour Bluff area to the Sand Dollar Pump Station. From Sand Dollar Pump Station, water is then transmitted through a 20-inch line (consisting of twin 16-inch lines crossing the Packery Channel) to the NCWID#4 system. During the Harvey Hurricane event in August 2017, the 20-inch water line to NCWID#4 was damaged and water supply to the region from the City of Corpus Christi had to be halted. This project is to build a new water transmission line to provide redundant and reliable water supply to NCWID#4.

Justification

During the Harvey Hurricane event in August 2017, the 20-inch water line to NCWID#4 was damaged and water supply to the region from the City of Corpus Christi had to be halted. To prevent similar situation in case of future storm/severe weather events, this project is to build a new 20-in water transmission line crossing Packery Channel and provide redundant and reliable water supply to NCWID#4.

Expenditures		2019	2020	2021	2022	2023	Total
Construction/Rehab				2,150,000			2,150,000
Inspection				100,000			100,000
Design			400,000				400,000
Contingency				100,000			100,000
	Total		400,000	2,350,000			2,750,000
Funding Sources		2019	2020	2021	2022	2023	Total
PAYGO			400,000				400,000
Revenue Bonds				2,350,000			2,350,000
	Total		400,000	2,350,000			2,750,000

Budget Impact/Other

City of Corpus Christi, Texas

Project # 19038 Project Name Port Avenue Water Line Replacement Department Water Department Type Improvement/Additions Useful Life 40 years Contact Director of Water Utilities Category Water Distribution Priority 2 Critical- Asset Condition\longe Status Active Description This is a new water distribution line project to replace about 7,540 feet of existing 16-in CIP pipe along Port Ave from Horne Rd to Guadalupe Street. This pipe was built in 1954 and may fail due to higher water operating pressure after the new elevated storage tanks at Holly Road and Rand Morgan Ave are put into services. This water distribution line replace will ensure City's water distribution safety after the new elevated storage tanks at Holly Road and Rand Morgan Ave are put into service. Justification The existing 16-in CIP water line was built in 1954 and has been in service for 65 years. The existing water line may break after the new elevated storage tanks at Holly Road and Rand Morgan Ave are put into service, and consequently, the water distribution will be stopped. **Expenditures** 2019 2020 2021 2022 2023 Total Construction/Rehab 320,000 4,000,000 4,320,000 Inspection 180,000 180,000 Design 50,985 50,985 Contingency 500,000 500,000 50,985 1,000,000 4,000,000 5,050,985 Total **Funding Sources** 2019 2020 2021 2022 2023 Total **Revenue Bonds** 50,985 1,000,000 4,000,000 5,050,985 50,985 1,000,000 4,000,000 5,050,985 Total

Budget Impact/Other

City of Corpus Christi, Texas

Project # 21040 Project Name Sand Dollar Pump Station Department Water Department Type Improvement/Additions Useful Life 40 years Contact Director of Water Utilities Category Water Distribution Priority 2 Critical- Asset Condition\longe Status Active Description This project is to repair and align the motor, impeller and Supervisory Control And Data Acquisition (SCADA) systems in the sand dollar pump station. The Sand Dollar PS consists of three (3) 300 horsepower split case centrifugal pumps operated with variable frequency drives (VFD) to supply the North Padre Island distribution system. Sand Dollar presently has chlorine boosting at one of two tanks. Boosting capabilities will be added to other tank. Justification The Sand Dollar pump station has put the City into an emergency condition as the current pumping capacity available is well below the pump station's rated capacity. The Sand Dollar pump station cannot ensure normal operation and water supply to the North Padre Island distribution system. **Expenditures** 2019 2020 2021 2022 2023 Total Construction/Rehab 550,000 550,000 Inspection 50,000 50,000 Design 50,000 50,000 650,000 650,000 Total 2022 **Funding Sources** 2019 2020 2021 2023 Total **Revenue Bonds** 650,000 650,000

Total _

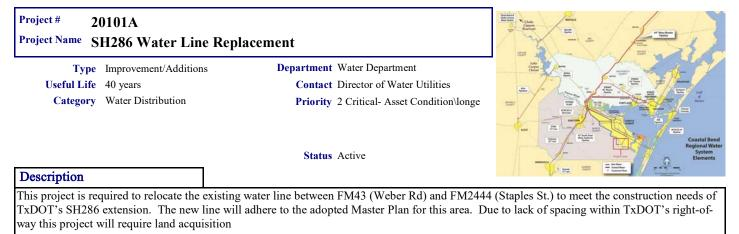
Budget Impact/Other

There is no projected operational impact with this project at this time. A reassessment will be done upon completion of project to determine ongoing or maintenance costs.

650,000

650,000

City of Corpus Christi, Texas



Justification

This project is required to relocate the existing water line between FM43 (Weber Rd) and FM2444 (Staples St.) to meet the construction needs of TxDOT's SH286 extension. If this project is not completed the TxDOT's SH286 extension project will be delayed.

Expenditures		2019	2020	2021	2022	2023	Total
Construction/Rehab						2,800,000	2,800,000
Inspection						100,000	100,000
Design			150,000		500,000	950,000	1,600,000
Contingency			50,000			150,000	200,000
	Total		200,000		500,000	4,000,000	4,700,000
Funding Sources		2019	2020	2021	2022	2023	Total
PAYGO			200,000				200,000
Revenue Bonds					500,000	4,000,000	4,500,000
	Total		200,000		500,000	4,000,000	4,700,000

Budget Impact/Other

City of Corpus Christi, Texas

Project # 18156 Project Name Ship Channel Water Line Relocation Type Improvement/Additions Department Useful Life 40 years Contact Category Water Distribution Priority Status Active

This project is to relocate the existing two 16-in water line crossing the Ship Channel at the Avery Point. The U.S Army Engineering District, Galveston (USAED) will soon commence the deepening and widening of the Corpus Christi Ship Channel. This project is to relocate the existing two 16-in water line crossing the Ship Channel at the Avery Point as required by the USAED to facilitate the construction of Ship Channel deepening. The demolition of the existing two 16-in water lines was planned by the Utilities in-house engineering. To start the water line relocation, City has requested a Consultant Engineer to evaluate the relocation options.

Justification

The Ship Channel deepening project will be delayed.

Expenditures		2019	2020	2021	2022	2023	Total
Construction/Rehab				150,000	2,250,000	1,800,000	4,200,000
Inspection				100,000	200,000	200,000	500,000
Design			584,000	550,000	50,000		1,184,000
Contingency				200,000	300,000	200,000	700,000
	Total		584,000	1,000,000	2,800,000	2,200,000	6,584,000
Funding Sources		2019	2020	2021	2022	2023	Total
Revenue Bonds			584,000	1,000,000	2,800,000	2,200,000	6,584,000
	Total		584,000	1,000,000	2,800,000	2,200,000	6,584,000

Budget Impact/Other

City of Corpus Christi, Texas

Type Improvement/Addition	one Dana	rtment Water De	nartment			
Useful Life 40 years		Contact Director	1		Carles M	
Category Water Distribution			- Asset Condition\lo	nge		
		Status Active				and the off
scription						
stification					-	
stification sistency with the Comprehensive operational impact of this projec						
sistency with the Comprehensive operational impact of this project	et is negligible, but it is	s required to fac	ilitate construction	n of the new	Harbor Bridge	
sistency with the Comprehensive						Total 3,000,000
sistency with the Comprehensive operational impact of this projec <u>Expenditures</u>	et is negligible, but it is	s required to fac	ilitate construction 2021	n of the new	Harbor Bridge	Total
sistency with the Comprehensive operational impact of this project <u>Expenditures</u> Construction/Rehab	et is negligible, but it is	s required to fac	2021 3,000,000	n of the new	Harbor Bridge	Total 3,000,000
esistency with the Comprehensive operational impact of this project Expenditures Construction/Rehab Inspection	2019 Total	2020	2021 3,000,000 200,000 3,200,000	2022	Harbor Bridge 2023	Total 3,000,000 200,000 3,200,000
sistency with the Comprehensive operational impact of this project Expenditures Construction/Rehab Inspection Funding Sources	et is negligible, but it is 2019	s required to fac	2021 3,000,000 200,000 3,200,000 2021	n of the new	Harbor Bridge	Total 3,000,000 200,000 3,200,000 Total
esistency with the Comprehensive operational impact of this project Expenditures Construction/Rehab Inspection	2019 Total	2020	2021 3,000,000 200,000 3,200,000	2022	Harbor Bridge 2023	Total 3,000,000 200,000 3,200,000

Budget Impact/Other

City of Corpus Christi, Texas

Project # 20098A

	Vater Line Replaceme	nt Program		
Type Useful Life Category	•	Department Water Departmen Contact Director of Water Priority 2 Critical- Asset (r Utilities	
Description		Status Active		

Description

Р

This project provides for a strategic lifecycle program replacement of Galvanized Water Lines within the City's water distribution system. The program is flexible and provides a systematic approach to replacing aging water lines while enhancing water quality. Additional benefits will include increased distribution reliability with reduced service outages and reduced operational costs.

Justification

Consistency with the Comprehensive Plan: Policy Statements pp. 48: 1,3 & 6; pp. 55-57; Water Master Plan The extension of service life for water mains is critical to ensuring integrity of the system. This project itself does not increase revenue or decrease expenses, but prevents cost of maintenance from rising.

Expenditures		2019	2020	2021	2022	2023	Total
Construction/Rehab				1,800,000	1,800,000	1,800,000	5,400,000
Inspection				100,000	100,000	100,000	300,000
Design				50,000			50,000
Contingency				180,000	180,000	180,000	540,000
	Total			2,130,000	2,080,000	2,080,000	6,290,000
Funding Sources		2019	2020	2021	2022	2023	Total
PAYGO				2,130,000			2,130,000
Revenue Bonds					2,080,000	2,080,000	4,160,000
	Total			2,130,000	2,080,000	2,080,000	6,290,000

Budget Impact/Other

City of Corpus Christi, Texas

Project # E13031

Project Name Water Sys. Process Control Reliabity Improvements

Type Improvement/Additions Useful Life 40 years Category Water Distribution
 Department
 Water Department

 Contact
 Director of Water Utilities

 Priority
 1 Critical-Health & Safety



Description

Process automation systems, also known as Supervisory Control and Data Acquisition (SCADA) systems, allows a small team of operators to effectively run a large, complex Water system. It makes operation of the Plant, or distribution system, more uniform and predictable. This project will address all aspects of system-wide process automation as outlined in the System Study performed in 2012. Elements include communication with remote sites, standardization of local automatic control hardware and software, improved diagnostic data gathering and remote troubleshooting, periodic reporting and instantly presenting meaningful process information to decision-makers at the right time.

Status Active

Justification

Consistency with the Comprehensive Plan: Policy Statements pp. 48: 1,3 & 6; pp. 55-57; Water Master Plan This project Improves reliability of communication between ONSWTP Control Room and remote sites. Increased degree of automation in process control will take advantage of industry practice of business intelligence available to support operations and management decision-making.

Expenditures		2019	2020	2021	2022	2023	Total
Inspection		27,500					27,500
Design		132,657	105,000	300,000	300,000		837,657
Contingency				50,000	50,000		100,000
	Total	160,157	105,000	350,000	350,000		965,157
Funding Sources		2019	2020	2021	2022	2023	Total
Revenue Bonds		160,157	105,000	350,000	350,000		965,157
	Total	160,157	105,000	350,000	350,000		965,157

Budget Impact/Other There is no projected operational impact with this project at this time. A reassessment will be done upon completion of project to determine ongoing or maintenance costs.

659

City of Corpus Christi, Texas

Total

Total

Funding Sources

Revenue Bonds

PAYGO

2019

Project # 21041 Project Name Water Trans Infrastructure Cathodic Protection Imp Department Water Department Type Improvement/Additions Useful Life 40 years Contact Director of Water Utilities Category Water Distribution Priority 2 Critical- Asset Condition\longe Status Active -ve Connectio ce Electrode Description Cathodic protection (CP) is an effective method to protect unground steel infrastructures from corrosion. CP systems require periodical inspection and evaluation to ensure their effectiveness. This project provides for design and construction of Water Distribution Transmission Infrastructure cathodic protection to protect and extend useful service life of major investment of transmission lines on Leopard Street and South Side Water Transmission from ON Stevens to Padre Island. Justification Consistency with the Comprehensive Plan: Policy Statements pp. 48: 1,3 & 6; pp. 55-57; Water Master Plan Cathodic protection design of water transmission infrastructure will extend useful service life of infrastructure asset. **Expenditures** 2019 2020 2021 2022 2023 Total Construction/Rehab 500,000 500,000 Inspection 100,000 100,000 Design 200,000 50,000 250,000 Contingency 100,000 50,000 150,000

Budget Impact/Other
There is no projected operational impact with this project at this time. A reassessment will be done upon completion of project to determine ongoing or maintenance costs.

2020

300,000

2021

300,000

300,000

700,000

2022

700,000

700,000

2023

1,000,000

Total

300,000

700,000

1,000,000

City of Corpus Christi, Texas

	E14055 Mary Rhodes Pipelin	e Office Bui	lding						
• •	e Improvement/Additions fe 40 years		rtment Water Sup Contact Director of	1.2		Chioke	Mary R Pina	hodes line ie 2	
	y Building Addition		riority 4 Importa			Canyon Reservoir Mary Rt Pipel Phas Lake Corpus Christi	nodes ine e 1 REFUGIO	•	
Description			Status Active			Aliger Hier SINTON	Gene Dressen 42" Pipeline		
Justification									
Consistency wi	ith the Comprehensive Plan ill have nominal operational					Plan			
Consistency wi This project wi	ith the Comprehensive Plan					Plan 2023	Total		
Consistency wi This project wi Ex	ith the Comprehensive Plan ill have nominal operational	budget impact a	and will support	city's primary p	ipeline.		Total 180,000		
Consistency wi This project wi <u>Ex</u> Co	ith the Comprehensive Plan ill have nominal operational xpenditures	budget impact a	and will support	city's primary p 2021	ipeline.				
Consistency wi This project wi <u>Ex</u> Co	ith the Comprehensive Plan ill have nominal operational (penditures Instruction/Rehab	budget impact a	2020	city's primary p 2021 180,000	ipeline.		180,000		
Consistency wi This project wi <u>Ex</u> Co Ins De	ith the Comprehensive Plan ill have nominal operational spenditures onstruction/Rehab spection	budget impact a	2020	2021 180,000 10,000	ipeline.		180,000 24,215		

Funding Sources		2019	2020	2021	2022	2023	Total
Revenue Bonds			14,215	250,000			264,215
	Total		14,215	250,000			26 4,215

Budget Impact/Other

This project will have nominal operational budget impact and will support city's primary pipeline.

City of Corpus Christi, Texas

Project # 21042

Project Name ONSWTP Construction Management Department Water Department Type Unassigned Useful Life 4 years Contact Director of Water Utilities Category Water Distribution **Priority** 5 Needed- Deficient Services Status Active Description

This is a new project to provide construction management for a series of upcoming, large construction projects at the ON Stevens Water Treatment Plant. This is a services-only contract and will provide at minimum two full-time construction managers, inspectors, or a combination of them at the Water Treatment Plant.

Justification

Due to complexity of upcoming work, concurrent presence of multiple contractors, and performing work at a live facitlity, the impact can range from significant project delays and degraded quality of final product to complete loss of water production facility, leaving City without water. This is a highly critical coordinating and risk management function. There will be no construction associated with this item. This item provides construction management services for construction of other projects.

Expenditures		2019	2020	2021	2022	2023	Total
Planning			50,000	750,000	750,000	750,000	2,300,000
	Total		50,000	750,000	750,000	750,000	2,300,000
Funding Sources		2019	2020	2021	2022	2023	Total
Revenue Bonds			50,000	750,000	750,000	750,000	2,300,000
	Total		50.000	750.000	750.000	750.000	2,300,000

Budget Impact/Other

City of Corpus Christi, Texas

Project # E15157 Project Name Utility Building Expansion Type Improvement/Additions Department Water Department Useful Life 40 years Contact Director of Water Utilities Category Water Distribution Priority 2 Critical- Asset Condition\longe Status Active Status Active Description The existing Utility Building at Holly Road cannot meet the the City's progressive office and work area needs. Expansion and improvements of the existing Utility Building will provide more office and working areas for Utilities Department. This project includes architectural renovation and structural improvements to meet requirements of the latest building codes. A Design/Build Contractor will be solicited for delivery of this project.

Justification

Consistency with the Comprehensive Plan: Policy Statements pp. 48: 1,3 & 6; pp. 55-57; Water Master Plan The proposed expansion will improve the operational capacity of the Utilities Department.

Expenditures	2	2019	2020	2021	2022	2023	Total
Construction/Rehab				1,000,000	3,050,000		4,050,000
Inspection					150,000		150,000
Design			19,000		50,000		69,000
Contingency					50,000		50,000
	Total		19,000	1,000,000	3,300,000		4,319,000
Funding Sources		2019	2020	2021	2022	2023	Total
Revenue Bonds			19,000	1,000,000	3,300,000		4,319,000
	Total		19,000	1,000,000	3,300,000		4,319,000

Budget Impact/Other

City of Corpus Christi, Texas

Project #	21043				Parters Parters	N Chaire Chaire Anarray	
Project Nam	^e Water Supply N	laster Plan				- (atte	and a second sec
1	Type Unassigned	De	partment Water Su	ıpply	_	Late Corpus Carlos	1-1-1
Useful	Life 10 years		Contact Director	of Water Utilities		= -2. =	
Cateş	gory Water Supply		Priority 2 Critica		n\longe		A Conception of the second sec
			Status Activ	e		ENERGY AND ADDRESS	
Descriptio	n					A DEL COMP	* Destant Aut
	-	firm safe yield water	supply resources	in advance of re	gion water de		
Justificatio	-						
Justificati Gaid plan is	on					2023	Total
Justification Said plan is	on needed to meet the cha	nging needs and to p	an for the future of	of the communit	y.		<u>Total</u> 50,000
Justification Gaid plan is	on needed to meet the cha Expenditures	nging needs and to p	an for the future of	of the communit	y.		
Justification Said plan is	on needed to meet the cha Expenditures Planning	nging needs and to p	an for the future of	of the communit 2021 50,000	y.		50,000
Justification Said plan is	on needed to meet the cha Expenditures Planning	nging needs and to p 2019	an for the future of	of the communit 2021 50,000 400,000	y.		50,000 400,000
Justification Said plan is	on needed to meet the cha Expenditures Planning Design	nging needs and to p 2019 Total	an for the future of 2020	of the communit 2021 50,000 400,000 450,000	y. 2022	2023	50,000 400,000 450,000

Budget Impact/Other

	WATER FIS	CAL YEA	R 2021		OGRAM L	.ONG-RA	NGE		
	WATER LONG-RANGE CIP	FY 23-24	FY 24-25	FY 25-26	FY 26-27	FY 27-28	FY 28-29	FY 29-30	Long-Range FY 24-30
SEQ	Project Name	Year 4	Year 5	Year 6	Year 7	Year 8	Year 9	Year 10	TOTALS
LR 1	- Citywide Water Distribution System Indefinite Delivery/Indefinite Quantity (IDIQ) Program	4,000,000	4,000,000	4,000,000	4,000,000	4,000,000	4,000,000	4,000,000	28,000,000
	t provides a strategic lifecycle program for replacement and system while enhancing monitoring capability and water qua		City's water distr	ibution system (1	.,368 miles). The	program is flexib	e and provides a	systemic approach	to extend service
LR 2	Citywide Large-Size Water Line Assessment and Repairs	2,500,000							2,500,000
A majority	of the City's large diameter transmission lines have been in	n service many yea	ars and are made	of non-plastic co	rrosive materials	such as CIP, DIP,	CSCP and steel.		
LR 3	ONSWTP Filtration System Hydraulic Improvements	6,000,000							6,000,000
The O.N. S	Stevens Water Treatment Plant continuation of upgrade filtra	ation system comp	oonents and equip	oment that has re	ached the end of	services life.			
LR 4	ONSWTP On-Site Hypochlorite Generation	9,450,000	10,000,000						19,450,000
	Stevens Water Treatment Plant currently uses chlorine gas to te generation system.	o form monochlor	amines, the prima	ary disinfectant ir	water treatment	. This project is d	esigned to replace	e the current proce	ss with a better
LR 5	ONSWTP Clearwell No. 3	5,000,000							5,000,000
Clearwell :	L at ONSWTP has a 4 MG capacity and was originally constru	ucted in 1954. It	has exceeded its	design lifespan w	ith severe deterio	pration.			
LR 6	ONSWTP Solids Handling and Disposal Facilities	14,000,000	13,000,000						27,000,000
This projee Treatment	t will consist of long term planning, design and construction Plant.	activities associat	ted with collection	n, handling and d	isposal of water tr	reatment plant re	siduals (solids) ge	enerated at O.N. St	evens Water
LR 7	Water Utility Support - Streets projects	15,495,655	13,283,032	9,538,833	8,811,686	3,000,000	3,000,000	3,000,000	56,129,207
This proje	t will consist of water utility support for street reconstructio	n as planned and	needed for the fu	iture term.					
LR 8	Wesley Seale Dam Infrastructure Improvements	4,000,000	4,000,000	4,000,000	4,000,000	4,000,000			20,000,000
	t provides for improvements to original instrumentation sys ering system, in response to previous inspection and priority				vith O.N. Stevens	WTP process con	trols, Howell-Bun	ger Valve, downstr	eam sluice gates,
LR 9	Wesley Seale Dam Spillway Gates Rehabilitation	4,500,000	5,000,000	5,500,000	6,000,000	6,500,000			27,500,000
	ale Dam has 60 crest gates located in two separate spillway at several gates.	vs: south spillway	includes 27 gates	and north spillwa	ay includes 33 gai	tes. Over the yea	rs, leakage from s	side seals has incre	ased and become
LR 10	ONSWTP Third Treatment Train					10,000,000		10,000,000	20,000,000
ONSWTP F	Plant 1 was constructed in 1954 and has an estimated 80 ye	ar lifespan. The p	proposed Plant 3	will replace Plant	1 at ONSWTP.				
LR 11	ONSWTP Clearwell #4							2,500,000	2,500,000
Clearwell	#4 will be additional underground storage to replace the Cle	arwell #2 construe	cted in 1981.						
LR 12	ONSWTP Fencing	500,000							500,000
Fencing ar	ound ONSWTP needs to be upgraded. ONSWTP is a 177.5 a	acres of property t	that must have a	durable fencing s	urrounding the pr	roperty.			
LR 13	Choke Canyon Infrastructure Road Improvements	500,000	5,000,000						5,500,000
Choke Car	yon Dam infrastructure and roads are in need of being reha	bilitated							

	WATER LONG-RANGE CIP	FY 23-24	FY 24-25	FY 25-26	FY 26-27	FY 27-28	FY 28-29	FY 29-30	Long-Range FY 24-30
SEQ	Project Name	Year 4	Year 5	Year 6	Year 7	Year 8	Year 9	Year 10	TOTALS
LR 14	Mary Rhodes Pipeline Infrastructure Improvements		500,000	5,000,000					5,500,000
Mary Rhod	les Pipeline was placed online in 1998. The proposed projec	t will replace som	e of the piping an	d make improven	nents to the Bloo	mington and Woo	dsboro Pump Stat	ions.	
LR 15	Seawater Desalination						25,000,000	250,000,000	275,000,000
In 2020, T	- CEQ permits for the La Quinta Seawater Desalination facility	were applied for	. This project is t	o design and cons	truct the City's s	econd desalination	n facility.		
	WATER LONG-RANGE CIP TOTAL:	65,945,655	54,783,032	28,038,833	22,811,686	27,500,000	32,000,000	269,500,000	500,579,207

WATER LONG-RANGE CIP TOTAL:	65,945,655	54,783,032	28,038,833	22,811,686	27,500,000	32,000,000	269,500,000	500,579

City of Corpus Christi, Texas

WASTEWATER





Obligation to the Future





CITY OF CORPUS CHRISTI WASTEWATER PROGRAM

FY 2020-2021 Wastewater Capital Improvement Program represents a significant investment in the City's aging wastewater system. Planned improvements will allocate resources between the upgrading of treatment facilities, improved capacity of wastewater mains, the reduction of wastewater odors, and securing alternate power at critical facilities. Significant initiatives included in the Capital Improvement Program are focused on insuring compliance with state and federal regulatory requirements. The City of Corpus Christi's Wastewater Department is currently responsible for six wastewater treatment plants, one hundred and two lift stations, approximately 1,243 miles of wastewater mains, and approximately 54 miles of force mains.

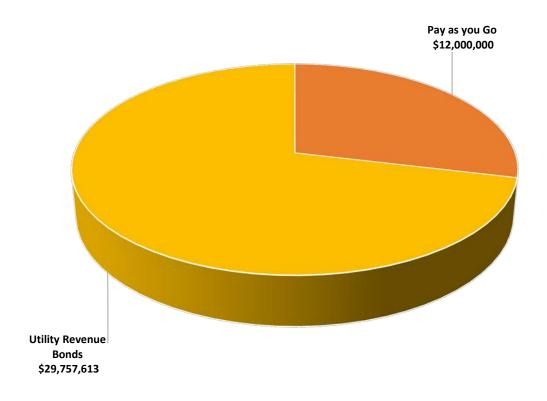
Over the next several years, the integrity of the City's Wastewater facilities will be secured through projects planned to provide additional capacity, emergency power, regulatory compliance and replacement of aging infrastructure. In a proactive approach, an evaluation of the wastewater lines in the existing collection systems has resulted in a replacement schedule of lines in the poorest condition and those creating the most severe maintenance issues. This program will replace lines on a yearly basis to the extent that funding allows increasing the effectiveness and efficiency of the wastewater collection system with the ultimate goal of minimizing system life-cycle operations and maintenance costs.

In addition to planned wastewater projects, the FY 2020-2021 Wastewater Capital Improvement Program Budget includes funding to support city street projects that require upgrading or moving wastewater lines.

WASTEWATER

	YEAR ONE	YEAR TWO	YEAR THREE
	FY 2020 -2021	FY 2021- 2022	FY 2022- 2023
TOTAL PROGRAMMED EXPENDITURES	\$ 41,757,613	\$ 59,144,620	\$ 56,324,420
FUNDING			
Pay as you Go	\$ 12,000,000		
Utility Revenue Bonds	\$ 29,757,613	\$ 59,144,620	\$ 56,324,420
TOTAL PROGRAMMED FUNDS:	\$ 41,757,613	\$ 59,144,620	\$ 56,324,420

Wastewater FY 2021 CIP: \$41,757,613



WASTEWATER

FY 2021 CIP EXPENDITURES BY PROJECT TYPE

TOTAL PROGRAMMED FUNDS:	\$ 41,757,613
Wastewater Utility Support - Streets projects	\$ 4,807,613
Wastewater System Maintenance & Other	\$ 11,000,000
Wastewater Lift Stations	\$ 5,000,000
Wastewater Treatment Plants	\$ 20,950,000

TOTAL PROGRAMMED FUNDS:

Wastewater Utility Support - Streets projects \$4,807,613 Wastewater System Maintenance & Other \$11,000,000 Wastewater Treatment Plants \$20,950,000 Wastewater Lift Stations \$5,000,000

Wastewater FY 2021 CIP: \$41,757,613

	WASTEWATER SHORT-RANGE CIP	As of April 2020	Funding Programed for FY 20-21	Funding Programed for FY 21-22	Funding Programed for FY 22-23	Short-Range FY21-23
Project #	Project Name	Encumbrances & Remaining Budget	Year 1	Year 2	Year 3	TOTALS
	WASTE	WATER TREATME	NT PLANTS			
E10043	Allison WWTP Lift Station Upgrade and Process Improvements	481,000	7,000,000	7,200,000		14,200,00
18084A	Broadway WWTP Plant Rehabilitation		1,000,000	5,200,000	3,500,000	6,200,00
21001	Broadway WWTP Third Clarifer		250,000	3,500,000	2,500,000	6,250,00
E10180	Greenwood WWTP Electrical Improvements to UV System	555,000	3,500,000	2,500,000		6,000,00
18070A	Greenwood WWTP Flood Mitigation	20,000		1,500,000	3,500,000	5,000,00
18067A	Greenwood WWTP Headworks & Grit Removal Rehab	4,255,000				
18069A	Greenwood WWTP Process Upgrade (DAF and Odor Control)	100,000	2,500,000	500,000	3,500,000	6,500,000
18086A	Laguna Madre WWTP Rehab	170,500	2,500,000	2,330,000		4,830,00
E12159	Old Broadway WWTP Decommissioning		500,000	5,000,000		5,500,00
E12206	Oso WRP Ammonia, Headworks and Lift Station	10,418,776				
20084A	Oso WRP Process Upgrade and BPC Facility Decommission		150,000	5,500,000	20,000,000	25,650,00
18082A	Wastewater Treatment Plants & Lift Station SCADA Improvements	588,000	1,500,000	1,500,000	1,500,000	4,500,00
18087	Whitecap WWTP Improvements		1,000,000	3,500,000	1,500,000	6,000,00
E10053	Whitecap, Odor Control, Process & Bulkhead Improvements	1,542,646	1,050,000			1,050,00
	WAS	TEWATER LIFT S	TATIONS			
22009	Allison Basin New Lift Station and Force Main			500,000	1,500,000	2,000,00
19029	Citywide Lift Station Repair	1,045,545	5,000,000	5,000,000	5,000,000	15,000,00
E14054	McBride Force Main and Lift Station	732,000				
18085	Park Road 22 Lift Station	4,250,000				
		R SYSTEM MAINT	ENANCE & OTHE		1 500 000	
22010 18157A	Citywide Collection Capacity Remediation Citywide Wastewater IDIQ		7,000,000	500,000 7,000,000	1,500,000 7,000,000	2,000,00
E15158WW	TxDOT Wastewater Line Relocation - HARBOR BRIDGE		3,000,000	7,000,000	7,000,000	3,000,00
20085A	Williams Lift Station Force Main (Line A)	500,000	1,000,000	5,000,000	4,000,000	10,000,00
	WASTEWATER PROJECT TOTAL:	24,658,467	36,950,000	56,230,000	55,000,000	148,180,00
	Wastewater Utility Support - Streets projects	9,136,539	4,807,613	2,914,620	1,324,420	9,046,65
W	ASTEWATER SHORT-RANGE CIP TOTAL:	33,795,006	41,757,613	59,144,620	56,324,420	157,226,65
V	WASTEWATER AVAILABLE FUNDING	33,795,006 As of April 2020	41,757,613 Funding Programed for	59,144,620 Funding Programed for	56,324,420 Funding Programed for	157,22 Short-R FY21-

	WASTEWATER AVAILABLE FUNDING	As of April 2020	Funding Programed for FY 20-21	Funding Programed for FY 21-22	Funding Programed for FY 22-23	Short-Range FY21-23
	Revenue Source	Encumbrances & Remaining Budget	Year 1	Year 2	Year 3	TOTALS
I	Pay Go	2,901,146				-
	Utility Revenue Bonds	30,893,860	41,757,613	59,144,620	56,324,420	157,226,653
	WASTEWATER FUNDING TOTAL:	33,795,006	41,757,613	59,144,620	56,324,420	157,226,653

City of Corpus Christi, Texas

roject # E1004 roject Name Allison	3 n WWTP Liftstat	ion Upgrad	e & Improv	vements		Nueces River	Str. F.
Type Impro	vement/Additions	Depart	ment Wastewat	er			
Useful Life 25 yea	urs	Co	ntact Director o	of Water Utilities		ALLISON W.W.T	
Category Waste	water	Pri	ority 2 Critical-	- Asset Condition	longe		an Re
escription		S	tatus Active			Suckinzie Rd.	McKinzie Ln.
				atic backwash f			
fluent reuse transfer p ustification	ump station, aerobic di	igester, belt pre	ess building, bl	ower building a	and other miscel	llaneous item	
fluent reuse transfer p ustification onsistency with the C	ump station, aerobic di	igester, belt pre	ess building, bl s pg. 48: 1,3 &	ower building : 2 6; pp. 55-58; Y	and other miscel Wastewater Mas	llaneous item ster Plan	S.
fluent reuse transfer p ustification onsistency with the C Expendit	ump station, aerobic di omprehensive Plan: Pc	igester, belt pre	ess building, bl	ower building a 5 6; pp. 55-58; Y 2021	and other miscel Wastewater Mas 2022	llaneous item	s. Total
fluent reuse transfer p ustification onsistency with the C <u>Expendit</u> Constructio	ump station, aerobic di omprehensive Plan: Pc	igester, belt pre	ess building, bl s pg. 48: 1,3 &	ower building : 2 6; pp. 55-58; Y	and other miscel Wastewater Mas	llaneous item ster Plan	S.
fluent reuse transfer p ustification onsistency with the C Expendit	ump station, aerobic di omprehensive Plan: Pc	igester, belt pre	ess building, bl s pg. 48: 1,3 &	ower building a 5 6; pp. 55-58; V 2021 6,100,000	Wastewater Mas 2022 7,000,000	llaneous item ster Plan	<u>Total</u> 13,100,000
fluent reuse transfer p ustification onsistency with the C <u>Expendit</u> Constructio Inspection	ump station, aerobic di omprehensive Plan: Pc ures n/Rehab	igester, belt pre	ess building, bl s pg. 48: 1,3 &	ower building a 5 6; pp. 55-58; V 2021 6,100,000	Wastewater Mas 2022 7,000,000	llaneous item ster Plan	Total 13,100,000 420,000
fluent reuse transfer p ustification onsistency with the C <u>Expenditu</u> Constructio Inspection Design	ump station, aerobic di omprehensive Plan: Pc ures n/Rehab	igester, belt pre	ess building, bl s pg. 48: 1,3 & 2020	ower building a 5 6; pp. 55-58; V 2021 6,100,000 300,000	and other miscel Wastewater Mas 2022 7,000,000 120,000	llaneous item ster Plan	Total 13,100,000 420,000 1,485,000
fluent reuse transfer p ustification onsistency with the C <u>Expenditu</u> Constructio Inspection Design	ump station, aerobic di omprehensive Plan: Pc ures n/Rehab y Total	igester, belt pre blicy Statement 2019 1,485,000	ess building, bl s pg. 48: 1,3 & 2020 481,000	ower building a 5 6; pp. 55-58; Y 2021 6,100,000 300,000 600,000	and other miscel Wastewater Mas 2022 7,000,000 120,000 80,000	llaneous item ster Plan	Total 13,100,000 420,000 1,485,000 1,161,000
fluent reuse transfer p ustification onsistency with the Consistency with the Construction Inspection Design Contingence	ump station, aerobic di omprehensive Plan: Pc ures n/Rehab y Total Sources	igester, belt pre blicy Statement 2019 1,485,000 1,485,000	ess building, bl s pg. 48: 1,3 & 2020 481,000 481,000	ower building a 5 6; pp. 55-58; Y 2021 6,100,000 300,000 600,000 7,000,000	and other miscel Wastewater Mas 2022 7,000,000 120,000 80,000 7,200,000	Ilaneous item ster Plan 2023	Total 13,100,000 420,000 1,485,000 1,161,000 16,166,000

The implementation of this project will ensure normal operations of Allison WWTP and potentially reduce operational costs.

City of Corpus Christi, Texas

Project # 18084A Project Name Broadway WWTP Plant Rehabilitation **Department** Wastewater Type Reconditioning-Asset Longevit Useful Life 25 years Contact Director of Water Utilities Category Wastewater Priority 2 Critical- Asset Condition\longe Status Active Description Numerous problems persist at Broadway Wastewater Treatment Plant (BWWTP) because of poor construction. Facility is replete with defective work items, and some work items still remain incomplete to this day. Major problems at BWWTP include abnormal displacement of aeration basin wall, aeration blowers, clarifier equipment corrosion, SCADA system, and others. The project objective is to repair the problems at existing New Broadway WWTP to meet the current normal operational needs. Justification Execution of this project will extend the life of the treatment plant and improve operation efficiency and to meet operational and regulatory requirements. **Expenditures** 2019 2020 2021 2022 2023 Total Construction/Rehab 4,500,000 3,000,000 7,500,000 Testing 100,000 50,000 150,000 Inspection 150,000 100,000 250,000 Design 750,000 750,000 Contingency 200,000 400,000 300,000 900,000 Engineering Svc 50,000 50,000 50,000 150,000 1,000,000 5,200,000 3,500,000 9,700,000 Total 2019 **Funding Sources** 2020 2021 2022 2023 Total **Revenue Bonds** 1,000,000 5,200,000 3,500,000 9,700,000 Total 1,000,000 5,200,000 3,500,000 9,700,000 **Budget Impact/Other**

This project will deliver a wastewater treatment plant that meets original design intention and regulatory requirements.

Г

٦

City of Corpus Christi, Texas

oject Name Broadway WW		-				E -	in the second second
Type Reconditioning-As	set Longevit		rtment Wastewa		Effluent Troug Skinener An		S. 10
Useful Life 25 years				of Water Utilities	Effor		
Category Wastewater		P	riority 2 Critica	l\longe	Constitutionary Read Anno Support California Lange Dishape		
			Status Active			Support Column	/Sludge Discharge
escription							
ifiers. This project will demolis	h the existing o	old blower	r building and c	iisger, and build	a third clarifer	:	
e implementation of this project	is needed to m	neet the op	perational reduc	lancy requireme	nt on wastewat	er treatment cla	rifier at Broad
e implementation of this project WTP. Expenditures		neet the op	perational reduc	lancy requireme	nt on wastewat	er treatment cla	rifier at Broad
e implementation of this project WTP.							
e implementation of this project WTP. <u>Expenditures</u>					2022	2023	Total
e implementation of this project WTP. <u>Expenditures</u> Construction/Rehab					2022 2,650,000	2023	Total 4,750,000
e implementation of this project WTP. <u>Expenditures</u> Construction/Rehab Testing					2022 2,650,000 50,000	2023 2,100,000	Total 4,750,000 50,000
e implementation of this project WTP. Expenditures Construction/Rehab Testing Inspection				2021	2022 2,650,000 50,000 120,000 350,000 250,000	2023 2,100,000 100,000	Total 4,750,000 50,000 220,000
e implementation of this project WTP. Expenditures Construction/Rehab Testing Inspection Design				2021	2022 2,650,000 50,000 120,000 350,000	2023 2,100,000 100,000 50,000	Total 4,750,000 50,000 220,000 600,000
e implementation of this project WTP. Expenditures Construction/Rehab Testing Inspection Design Contingency				2021	2022 2,650,000 50,000 120,000 350,000 250,000	2023 2,100,000 100,000 50,000 200,000	Total 4,750,000 50,000 220,000 600,000 450,000
e implementation of this project WTP. Construction/Rehab Testing Inspection Design Contingency Engineering Svc	2 Total	2019	2020	2021 200,000 50,000 250,000	2022 2,650,000 50,000 120,000 350,000 250,000 80,000 3,500,000	2023 2,100,000 100,000 50,000 200,000 50,000 2,500,000	Total 4,750,000 50,000 220,000 600,000 450,000 180,000 6,250,000
e implementation of this project WTP. Construction/Rehab Testing Inspection Design Contingency	2 Total			2021 200,000 50,000	2022 2,650,000 50,000 120,000 350,000 250,000 80,000	2023 2,100,000 100,000 50,000 200,000 50,000	Total 4,750,000 50,000 220,000 600,000 450,000 180,000

This project will deliver a wastewater treatment plant that meets operational requirements.

City of Corpus Christi, Texas

Project # E10180 Project Name Greenwood WWTP Electrical Improvements-UV Sym Type Improvement/Additions Department Wastewater Useful Life 25 years Contact Director of Water Utilities Category Wastewater Priority 2 Critical- Asset Condition\longe Status Active Description This project provides for a new Ultraviolet (UV) disinfection system at the Greenwood Wastewater Treatment Plant (WWTP) to meet or exceed the existing effluent limits for Enterococci bacteria which is set at 35 CFU/100 ml. Additionally, the project includes a new tertiary filter basin

the existing effluent limits for Enterococci bacteria which is set at 35 CFU/100 ml. Additionally, the project includes a new tertiary filter basin upstream of the proposed UV system. To address historic flooding issues at the plant, the new equipment will be set at an elevation above the proposed 2015 Federal Emergency Management Administration (FEMA) 100-year base flood elevation to ensure continued disinfection capability required by the Texas Commission on Environmental Quality (TCEQ).

Justification

Consistency with the Comprehensive Plan: Policy Statements pg. 48: 1,3 & 6; pp. 55-58; Wastewater Master Plan This project is needed to meet operational and regulatory requirements.

Expenditures	2019	2020	2021	2022	2023	Total
Construction/Rehab		450,000	3,000,000	2,100,000		5,550,000
Inspection		50,000	100,000	150,000		300,000
Contingency		45,000	300,000	200,000		545,000
Engineering Svc		10,000	80,000	50,000		140,000
Admin Reimbursement			20,000			20,000
Tota	ıl	555,000	3,500,000	2,500,000		6,555,000
Funding Sources	2019	2020	2021	2022	2023	Total
Revenue Bonds		555,000	3,500,000	2,500,000		6,555,000
Tot	al	555,000	3,500,000	2,500,000		6,555,000

Budget Impact/Other

Operational impact on the electrical usage will increase with additional higher intensity bulbs but the effect should be nominal. Failure to complete project could result in TCEQ administrative sanctions.

City of Corpus Christi, Texas



The Greenwood Wastewater Treatment Plant was originally constructed in 1957 and is located adjacent to La Volla Creek at the intersection of Greenwood Drive and Saratoga Boulevard. Problems concerning wastewater overflows and flooding in neighboring areas have led to the need for flood mitigation improvements. The objective of this project is to construct cost-efficient flood proofing improvements to eliminate Oso Creek / La Volla Creek flooding impacts on Greenwood Wastewater Treatment Plant with consideration of Federal Emergency Management Agency (FEMA) Flood Insurance Rate Maps (FIRMs). The anticipated project scope for the consultant engineer includes preliminary design for determining appropriate flood proofing improvements, detailed design, development of construction documents, and construction phase services.

Justification

Consistency with the Comprehensive Plan: Policy Statements pg. 48: 1,3 & 6; pp. 55-58; Wastewater Master Plan This project is needed to meet operational and regulatory requirements.

Expenditures		2019	2020	2021	2022	2023	Total
Construction/Rehab					400,000	3,140,000	3,540,000
Testing					50,000		50,000
Inspection					50,000	80,000	130,000
Design			20,000		700,000		720,000
Contingency					200,000	250,000	450,000
Engineering Svc					100,000	30,000	130,000
	Total		20,000		1,500,000	3,500,000	5,020,000
Funding Sources		2019	2020	2021	2022	2023	Total
Revenue Bonds			20,000		1,500,000	3,500,000	5,020,000
	Total		20,000		1,500,000	3,500,000	5,020,000

Budget Impact/Other

Work will reduce potential flooding in the plant and minimize enforcement actions by Texas Commission on Environmental Quality.

City of Corpus Christi, Texas

Project # 18067A Saratoga Blvd Project Name Greenwood Headworks & Grit Removal Rehabilitation **Department** Wastewater Type Reconditioning-Asset Longevit Useful Life 25 years Contact Director of Water Utilities Category Wastewater Priority 2 Critical- Asset Condition\longe Status Active Description The Headworks which includes grit removal facilities at the Greenwood WWTP, was constructed in 1990. Due to age of equipment, structure, harsh environment of sewer gases and constant coastal winds, the headworks is in critical need of improvements. It is recommended concrete walls and beams be restored and provided with a new protective coating, existing slide gates be restored to operation, existing mechanical bar screens be replaced and miscellaneous valves, equipment and piping be replaced as necessary to extend the life of this structure. Justification Consistency with the Comprehensive Plan: Policy Statements pg. 48: 1,3 & 6; pp. 55-58; Wastewater Master Plan **Expenditures** 2019 2020 2021 2022 2023 Total Construction/Rehab 3,250,000 3,250,000 Testing 50,000 50,000 Inspection 155,000 155,000 Design 350,000 350,000 Contingency 300,000 300,000 Engineering Svc 150,000 150,000 4,255,000 4,255,000 Total 2019 **Funding Sources** 2020 2021 2022 2023 Total **Revenue Bonds** 4,255,000 4,255,000 4,255,000 4,255,000 Total **Budget Impact/Other**

Execution of this project will extend the life of the treatment plant and improve operation efficiency.

City of Corpus Christi, Texas

	8069A Greenwood WWTP Pro	cess Upgrade	Saratoga Blvd.
Туре	Improvement/Additions	Department Wastewater	Carl Barris
Useful Life	25 years	Contact Director of Water Utilities	
Category	Wastewater	Priority 2 Critical- Asset Condition\longe	Greenwo
Description		Status Active	Greenwood Wastewater Treatment Plant

units The City staff has been working on an overall conceptual design of wastewater treatment process upgrades. The whole project scope may include demolishing the existing primary clarifiers, adding aeration basin volume, replacing the existing coarse bubble aeration with fine bubble aeration, installing one new final clarifier, and installing new flow distribution channel to the three final clarifiers, converting Primary Digester Nos. 2 and 3 from anaerobic digesters to aerated sludge holding tanks, replacing the Dissolved Air Flotation Thickener (DAFT) with three rotary drum thickeners, and replacing the belt filter presses with screw / volute presses. Considering budget availability, the whole project will be divided into two phases and completed within approximately 8 years.

Justification

Consistency with the Comprehensive Plan: Policy Statements pg. 48: 1,3 & 6; pp. 55-58; Wastewater Master Plan

Expenditures		2019	2020	2021	2022	2023	Total
Construction/Rehab						3,000,000	3,000,000
Testing						75,000	75,000
Inspection						75,000	75,000
Design			50,000	2,000,000			2,050,000
Contingency			30,000	400,000	450,000	300,000	1,180,000
Engineering Svc			20,000	100,000	50,000	50,000	220,000
-	Fotal		100,000	2,500,000	500,000	3,500,000	6,600,000
Funding Sources		2019	2020	2021	2022	2023	Total
PAYGO			100,000				100,000
Revenue Bonds				2,500,000	500,000	3,500,000	6,500,000
	Total		100,000	2,500,000	500,000	3,500,000	6,600,000

Budget Impact/Other

This project will extend the life of treatment plant, improve efficiency of operation and lower overall costs.

City of Corpus Christi, Texas

Project Name Laguna Madre	-				and the second	Con the last
Type Improvement/Add	itions Dep	artment Wastewa			12.4	Madur A.
Useful Life 25 years		Contact Director			111-13	E Shall
Category Wastewater		Priority 2 Critical	- Asset Condition	longe	Della	
Description		Status Active		Sol-		
This project involves replacement of quipment replacement. Project a						
olding tank and polymer system.						
6 1 7 7	1 1	5			5	
Justification						
Consistency with the Comprehens	ive Plan: Policy Statem	ents pg. 48: 1.3 &	2 6: pp. 55-58: "	Wastewater Mas	ster Plan	
consistency with the comprehensi			c 0, pp. 55 50,	i uste i uter mu		
This project is required to meet op	erational and regulator	y requirements				
This project is required to meet op	erational and regulator	y requirements				
This project is required to meet op	erational and regulator	y requirements				
This project is required to meet op Expenditures	erational and regulator 2019	2020	2021	2022	2023	Total
			2021 2,140,000	2022 2,000,000	2023	Total 4,140,000
Expenditures					2023	
Expenditures Construction/Rehab			2,140,000		2023	4,140,000
Expenditures Construction/Rehab Testing			2,140,000 25,000	2,000,000	2023	4,140,000 25,000
Expenditures Construction/Rehab Testing Inspection Design Contingency		2020	2,140,000 25,000 100,000 200,000	2,000,000 100,000 200,000	2023	4,140,000 25,000 200,000 170,500 400,000
Construction/Rehab Testing Inspection Design		2020	2,140,000 25,000 100,000	2,000,000 100,000	2023	4,140,000 25,000 200,000 170,500
Expenditures Construction/Rehab Testing Inspection Design Contingency		2020	2,140,000 25,000 100,000 200,000	2,000,000 100,000 200,000	2023	4,140,000 25,000 200,000 170,500 400,000
Expenditures Construction/Rehab Testing Inspection Design Contingency Engineering Svc	2019 Total	2020 170,500 170,500	2,140,000 25,000 100,000 200,000 35,000 2,500,000	2,000,000 100,000 200,000 30,000 2,330,000		4,140,000 25,000 200,000 170,500 400,000 65,000 5,000,500
Expenditures Construction/Rehab Testing Inspection Design Contingency	2019	2020 170,500 170,500 2020	2,140,000 25,000 100,000 200,000 35,000	2,000,000 100,000 200,000 30,000	2023	4,140,000 25,000 200,000 170,500 400,000 65,000 5,000,500
Expenditures Construction/Rehab Testing Inspection Design Contingency Engineering Svc	2019 Total	2020 170,500 170,500	2,140,000 25,000 100,000 200,000 35,000 2,500,000	2,000,000 100,000 200,000 30,000 2,330,000		4,140,000 25,000 200,000 170,500 400,000 65,000 5,000,500
Expenditures Construction/Rehab Testing Inspection Design Contingency Engineering Svc Funding Sources PAYGO	2019 Total 2019	2020 170,500 170,500 2020 170,500	2,140,000 25,000 100,000 200,000 35,000 2,500,000 2,500,000	2,000,000 100,000 200,000 30,000 2,330,000 2022 2,330,000		4,140,000 25,000 200,000 170,500 400,000 65,000 5,000,500 Total 170,500 4,830,000
Expenditures Construction/Rehab Testing Inspection Design Contingency Engineering Svc Funding Sources PAYGO	2019 Total	2020 170,500 170,500 2020	2,140,000 25,000 100,000 200,000 35,000 2,500,000 2021	2,000,000 100,000 200,000 30,000 2,330,000 2022		4,140,000 25,000 200,000 170,500 400,000 65,000 5,000,500 Total 170,500
Expenditures Construction/Rehab Testing Inspection Design Contingency Engineering Svc Funding Sources PAYGO	2019 Total 2019	2020 170,500 170,500 2020 170,500	2,140,000 25,000 100,000 200,000 35,000 2,500,000 2,500,000	2,000,000 100,000 200,000 30,000 2,330,000 2022 2,330,000		4,140,000 25,000 200,000 170,500 400,000 65,000 5,000,500 Total 170,500 4,830,000

City of Corpus Christi, Texas

Type Unassigned		Denai	tment Wastewa	ter	Carl.		To the last
Useful Life				of Water Utilities	7 20		
Category Wastewater				l- Asset Condition			
		-					aò-
			Status Active			+	
cription ct complies with Phase 3 of th					Rector 18		
ete, the old Broadway WWTI y requirements. Prior work in ing facility, site grading and	ncluded media	a removal a	and decommission				
fication							
stency with the Comprehensi	ve Plan: Polic	v Statemei	nts pg. 48: 1.3 &	& 6: pp. 55-58: '	Wastewater Mas	ster Plan	
Expenditures	2	2019	2020	2021	2022	2023	Total
Construction/Rehab	2	2019	2020	2021	4,500,000	2023	4,500,000
Construction/Rehab Testing	2	2019	2020	2021	4,500,000 35,000	2023	4,500,000 35,000
Construction/Rehab Testing Inspection	2	2019	2020		4,500,000	2023	4,500,000 35,000 65,000
Construction/Rehab Testing Inspection Design	2	2019	2020	400,000	4,500,000 35,000 65,000	2023	4,500,000 35,000 65,000 400,000
Construction/Rehab Testing Inspection	2	2019	2020		4,500,000 35,000	2023	4,500,000 35,000 65,000
Construction/Rehab Testing Inspection Design Contingency	2 Total	2019	2020	400,000 50,000	4,500,000 35,000 65,000 350,000	2023	4,500,000 35,000 65,000 400,000 400,000
Construction/Rehab Testing Inspection Design Contingency Engineering Svc	Total			400,000 50,000 50,000	4,500,000 35,000 65,000 350,000 50,000		4,500,000 35,000 65,000 400,000 400,000 100,000 5,500,000
Construction/Rehab Testing Inspection Design Contingency	Total	2019 2019	2020 2020	400,000 50,000 50,000 500,000	4,500,000 35,000 65,000 350,000 50,000 5,000,000	2023	4,500,000 35,000 65,000 400,000 400,000 100,000
Construction/Rehab Testing Inspection Design Contingency Engineering Svc	Total			400,000 50,000 50,000 500,000 2021	4,500,000 35,000 65,000 350,000 50,000 5,000,000		4,500,000 35,000 65,000 400,000 400,000 100,000 5,500,000 Total
Construction/Rehab Testing Inspection Design Contingency Engineering Svc	Total			400,000 50,000 50,000 500,000 2021 500,000	4,500,000 35,000 65,000 350,000 50,000 5,000,000 2022 5,000,000		4,500,000 35,000 65,000 400,000 100,000 5,500,000 Total 5,500,000
Construction/Rehab Testing Inspection Design Contingency Engineering Svc Funding Sources Revenue Bonds	Total			400,000 50,000 50,000 500,000 2021 500,000	4,500,000 35,000 65,000 350,000 50,000 5,000,000 2022 5,000,000		4,500,000 35,000 65,000 400,000 100,000 5,500,000 Total 5,500,000
Construction/Rehab Testing Inspection Design Contingency Engineering Svc Funding Sources Revenue Bonds get Impact/Other	Total	2019	2020	400,000 50,000 500,000 500,000 2021 500,000 500,000	4,500,000 35,000 65,000 350,000 50,000 5,000,000 5,000,000 5,000,000	2023	4,500,000 35,000 65,000 400,000 100,000 5,500,000 5,500,000 5,500,000
Construction/Rehab Testing Inspection Design Contingency Engineering Svc Funding Sources Revenue Bonds	Total	2019	2020	400,000 50,000 500,000 500,000 2021 500,000 500,000	4,500,000 35,000 65,000 350,000 50,000 5,000,000 5,000,000 5,000,000	2023	4,500,000 35,000 65,000 400,000 100,000 5,500,000 5,500,000 5,500,000

Г

1

.

City of Corpus Christi, Texas

						Vent	Guide Rall Holder
Type Reconditioning-Ass	set Longevit		ment Wastewa	ter of Water Utilitie	_	Open	Anti-Splash"
Seful Life 25 years Category Wastewater				of Water Utilities		Inlet designed	Tee
caregory wastewater			status Active	ndonge			
ption						-	
cation							
cation ency with the Comprehensiv	ve Plan: Po	licy Statement	is pg. 48: 1,3 a	& 6; pp. 55-58;	Wastewater Ma	ister Plan	
	ve Plan: Po	licy Statement	ts pg. 48: 1,3 a	& 6; pp. 55-58; 2021	Wastewater Ma	aster Plan	Total
ency with the Comprehensiv	ve Plan: Po	-					Total 10,100,000
ency with the Comprehensiv Expenditures Construction/Rehab Contingency	ve Plan: Po	2019 10,100,000 300,000					10,100,000 300,000
ency with the Comprehensiv Expenditures Construction/Rehab	ve Plan: Po	2019 10,100,000					10,100,000
ency with the Comprehensiv Expenditures Construction/Rehab Contingency		2019 10,100,000 300,000					10,100,000 300,000
ency with the Comprehensiv Expenditures Construction/Rehab Contingency Other		2019 10,100,000 300,000 18,776 10,418,776	2020	2021	2022	2023	10,100,000 300,000 18,776 10,418,776
Expenditures Construction/Rehab Contingency Other Funding Sources		2019 10,100,000 300,000 18,776 10,418,776 2019					10,100,000 300,000 18,776 10,418,776 Total
ency with the Comprehensiv Expenditures Construction/Rehab Contingency Other		2019 10,100,000 300,000 18,776 10,418,776	2020	2021	2022	2023	10,100,000 300,000 18,776 10,418,776

This project will enable plant to run in a more economical and efficient manner. Operational impact is adversely affected when plant is not working at optimal levels.

City of Corpus Christi, Texas

Project # 20084A Project Name Oso WRP Process Upgrade & BPC Facility Decom Туре Unassigned **Department** Wastewater Contact Director of Water Utilities **Useful Life** Category Wastewater Priority 2 Critical- Asset Condition\longe Status Active Description Construction of new headworks and lift station at Oso Water Reclamation Plant (WRP) started in FY18. The next phase of work involves secondary treatment improvements and a process conversion to Biological Nutrient Removal (BNR). This will allow the City to decommission current breakpoint chlorination (BPC) system which is currently achieving ammonia removal by chemical addition and will allow plant to maintain permit compliance by removing ammonia more efficiently and safely through biological processes. In addition, equipment associated with secondary treatment units have exceeded original design life and have become maintenance intensive and a hindrance to operations. Scope of improvements include retrofitting existing aeration basins with fine bubble aeration equipment, raising aeration basin walls for increased depth, construction of new blower building, replacement or rehabilitation of existing scum and sludge removal components on secondary clarifiers, improvements to chlorine contact chambers to address short circuiting, demolition/decommissioning of breakpoint chlorination system and other miscellaneous enhancements associated with administrative building, digesters and access roads. Justification Consistency with the Comprehensive Plan: Policy Statements pg. 48: 1,3 & 6; pp. 55-58; Wastewater Master Plan

Expenditures		2019	2020	2021	2022	2023	Total
Construction/Rehab				150,000	5,500,000	20,000,000	25,650,000
	Total			150,000	5,500,000	20,000,000	25,650,000
Funding Sources		2019	2020	2021	2022	2023	Total
Revenue Bonds				150,000	5,500,000	20,000,000	25,650,000
	Total			150,000	5,500,000	20,000,000	25,650,000

Budget Impact/Other

This project will enable the Oso WRP to run in a more economical and efficient manner. Operational impact is adversely affected when plant is not working at optimal levels.

City of Corpus Christi, Texas

Project # 18082A Project Name Wastewater Treatment Plant SCADA Improvements Type Improvement/Additions Department Useful Life 25 years Contact Category Wastewater Priority Vastewater Priority 2 Critical- Asset Condition\longe Status Active

sewage and sludge collection/distribution systems, wet-weather facilities, and wastewater treatment plants. It enables the department to comply with regulatory requirements on discharge and effectively reduce operations and maintenance costs. This project proposes development of a SCADA Master Plan and implementation of a SCADA system to automate processes that occur at WWTPs and lift stations throughout the City. This will assist the City in efficient monitoring of the system, early detection of process failures, data recording, assisting with regulatory compliance and improved CIP development.

Justification

Consistency with the Comprehensive Plan: Policy Statements pg. 48: 1,3 & 6; pp. 55-58; Wastewater Master Plan

Expenditures	2019	2020	2021	2022	2023	Total
Construction/Rehab		288,000	950,000	950,000	950,000	3,138,000
Testing			65,000	65,000	65,000	195,000
Design		300,000	300,000	300,000	300,000	1,200,000
Contingency			150,000	150,000	150,000	450,000
Engineering Svc			35,000	35,000	35,000	105,000
Т	otal	588,000	1,500,000	1,500,000	1,500,000	5,088,000
Funding Sources	2019	2020	2021	2022	2023	Total
PAYGO		588,000				588,000
Revenue Bonds			1,500,000	1,500,000	1,500,000	4,500,000
]	Fotal	588,000	1,500,000	1,500,000	1,500,000	5,088,000

Budget Impact/Other

The implementation of this project will improve performance of operation and maintenance while enhancing regulatory compliance. This should reduce overall costs of the wastewater program.

City of Corpus Christi, Texas

T I (/A 11)	Dom	artment Wastewa	atau		Whitecap W.W	LT.P.
Type Improvement/Additi eful Life 40 years			of Water Utilities		- P	M
Category Wastewater			al- Asset Condition		1 and	
aregory wastewater	1	rnorny 2 Chuca	a- Asset Condition	Idonge	1	
		Status Active		1		
ption	7				- 180	
allation of new grit removal					in pi	, and old
ecessary electrical and lighting	ng mprovements.					
cation ency with the Comprehensiv ject is needed to meet opera	e Plan: Policy Statemo		& 6; pp. 55-58; `	Wastewater Ma	ster Plan	
cation ency with the Comprehensive ject is needed to meet opera	e Plan: Policy Stateme tional and regulatory	requirements.				Total
cation ency with the Comprehensive ject is needed to meet opera Expenditures	e Plan: Policy Statemo		2021	2022	2023	Total
cation ency with the Comprehensiv ject is needed to meet opera <u>Expenditures</u> Construction/Rehab	e Plan: Policy Stateme tional and regulatory	requirements.	2021 250,000	2022 3,150,000	2023 1,200,000	4,600,000
cation ency with the Comprehensiv ject is needed to meet opera Expenditures Construction/Rehab Inspection	e Plan: Policy Stateme tional and regulatory	requirements.	2021 250,000 50,000	2022	2023	4,600,000 250,000
cation ency with the Comprehensiv ject is needed to meet opera <u>Expenditures</u> Construction/Rehab	e Plan: Policy Stateme tional and regulatory	requirements.	2021 250,000	2022 3,150,000	2023 1,200,000	4,600,000
cation ency with the Comprehensive ject is needed to meet opera <u>Expenditures</u> Construction/Rehab Inspection Design	e Plan: Policy Stateme tional and regulatory	requirements.	2021 250,000 50,000 550,000	2022 3,150,000 100,000	2023 1,200,000 100,000	4,600,000 250,000 550,000
cation ency with the Comprehensive ject is needed to meet opera Expenditures Construction/Rehab Inspection Design Contingency	e Plan: Policy Stateme tional and regulatory r 2019 Total	2020	2021 250,000 50,000 550,000 150,000 1,000,000	2022 3,150,000 100,000 250,000 3,500,000	2023 1,200,000 100,000 200,000 1,500,000	4,600,000 250,000 550,000 600,000 6,000,000
cation ency with the Comprehensive ject is needed to meet opera Expenditures Construction/Rehab Inspection Design Contingency Funding Sources	e Plan: Policy Stateme tional and regulatory p 2019	requirements.	2021 250,000 50,000 550,000 150,000 1,000,000 2021	2022 3,150,000 100,000 250,000 3,500,000 2022	2023 1,200,000 100,000 200,000 1,500,000 2023	4,600,000 250,000 550,000 600,000 6,000,000 Total
cation ency with the Comprehensive ject is needed to meet opera Expenditures Construction/Rehab Inspection Design Contingency	e Plan: Policy Stateme tional and regulatory r 2019 Total	2020	2021 250,000 50,000 550,000 150,000 1,000,000	2022 3,150,000 100,000 250,000 3,500,000	2023 1,200,000 100,000 200,000 1,500,000	4,600,000 250,000 550,000 600,000 6,000,000

There is no projected operational impact with this project at this time. A reassessment will be done upon completion of project to determine ongoing or maintenance costs.

City of Corpus Christi, Texas

Project # E10053 Project Name Whitecap, Odor Control, Bulkhead Improvements Whitecap W.W.T.P. Type Improvement/Additions **Department** Wastewater Useful Life 25 years Contact Director of Water Utilities Category Wastewater Priority 2 Critical- Asset Condition\longe Status Active Description Whitecap Wastewater Treatment Plant provides wastewater treatment service for City customers located on Padre Island. The original plant was 0.5 million gallons per day (MGD) capacity, but has been expanded over years to 2.5 MGD capacity due to growth on island. The existing odor control unit has exceeded its useful life cycle and rehabilitation is now required. Also, existing unit employs chemicals for treatment and new modern odor control units are biological. Odor control and aerobic digester embrace the efficiency of plant operations. Bulkhead repairs will also be addressed. Justification Consistency with the Comprehensive Plan: Policy Statements pg. 48: 1,3 & 6; pp. 55-58; Wastewater Master Plan Continued property development and encroachment near wastewater treatment plants, along with more stringent regulatory odor standards, are requiring additional improvements to minimize odors and prevent penalties. Improvements will not result in additional operational costs but will help avoid penalties for non-compliance. This project is also part of a "good neighbor" policy.

Expenditures		2019	2020	2021	2022	2023	Total
Construction/Rehab			1,250,000	750,000			2,000,000
Testing				30,000			30,000
Inspection			80,000	100,000			180,000
Contingency			120,000	150,000			270,000
Engineering Svc			62,500	50,000			112,500
	Total		1,512,500	1,080,000			2,592,500
Funding Sources		2019	2020	2021	2022	2023	Total
PAYGO			1,542,500				1,542,500
Revenue Bonds				1,050,000			1,050,000
	Total _		1,542,500	1,050,000			2,592,500

Budget Impact/Other

Continued property development and encroachment near wastewater treatment plants, along with more stringent regulatory odor standards, are requiring additional improvements to minimize odors and prevent penalties. Improvements will not result in additional operational costs but will help avoid penalties for non-compliance. This project is also part of a "good neighbor" policy.

City of Corpus Christi, Texas

	22009 Alison Basin New	Lift Station & Force Main	Nueces River
Туре	e Improvement/Addition	Department Wastewater	
Useful Life	e 25 years	Contact Director of Water Utilities	
	Wastewater	Priority 2 Critical- Asset Condition\longe Status Active	Reckinzie Ln.
Description			
years. To accom this area. This pr assumptions and for construction	modate this growth an roject is to utilize wast I flow projections in th recommendations of n	Vastewater Treatment Plant (WWTP) Basin is experiencing d be at the forefront of best practices, the City has been upd tewater hydraulic model to identify phased collection system are northwest portion of the Allison WWTP Basin. The proje new lift stations, force mains and gravity lines to transport so for the phased collection infrastructures.	lating the existing Wastewater Master Plan in m improvements based on the updated land use ect scope includes preliminary engineering study
Justification]	
The implement	ation of this project is	to provide necessary wastewater service in Allison Basin for	or City's development.

Expenditures		2019	2020	2021	2022	2023	Total
Construction/Rehab						300,000	300,000
Design					450,000	1,000,000	1,450,000
Contingency						200,000	200,000
Engineering Svc					50,000		50,000
	Total				500,000	1,500,000	2,000,000
Funding Sources		2019	2020	2021	2022	2023	Total
Revenue Bonds					500,000	1,500,000	2,000,000
	Total				500,000	1,500,000	2,000,000

Budget Impact/Other

The implementation of this project will ensure normal operations of Allison WWTP and potentially reduce operational costs.

City of Corpus Christi, Texas

Project # 19029 Project Name Citywide Lift Station Repair Type Reconditioning-Asset Longevit Department Useful Life 25 years Contact Director of Water Utilities Category Wastewater Priority 2 Critical- Asset Condition\longe Status Active

This project provides for implementation of a strategic lifecycle program for future lift station projects with funding requirements and cost benefit analysis for the City's 103 Lift Stations. The project identifies, prioritizes and implements specific capital improvement in a phased design and construction approach to extend lift station service life, reduce long-term maintenance costs, improve flows, and meet Texas Commission on Environmental Quality guidelines including reducing overflows and redundant systems.by April 2020, the City has repaired and upgraded eighteen lift station. In FY2019-2022, the following four lift stations are included in this program for repair and upgrade: Everhart/Staple Lift Station; Williams Lift Station, Woolridge Lift Station, and Morgan Lift Station. In FY2019-2023, the following sixteen lift stations are proposed to be repaired and upgraded: Military/Jester, Country Club, Perry Place, Stillwell, Cole Park, Lawrence St. "T" Head, Nueces Bay Blvd., People's Street "T" Head, Clarkwood South, Aquarius, Coopers Alley "L" Head, Sugar Tree, Purdue, Waldron, Laguna Shores, and High Nine. In FY 2021-2024, the following ten lift stations are included in this program: Cynthia, Highway 77, Nueces Acres, Clarkwood North, Solar Estates, Sacky, Buckingham, Cimarron, Anchor Harbor, and Riviera. Staff will continue to inspect and evaluate the conditions of remaining lift stations, and accordingly develop CIP plan for Citywide Lift Station Repair.

Justification

Consistency with the Comprehensive Plan: Policy Statements pg. 48: 1,3 & 6; pp. 55-58; Wastewater Master Plan

Expenditures		2019	2020	2021	2022	2023	Total
Construction/Rehab			1,000,000	4,100,000	4,100,000	4,100,000	13,300,000
Inspection				100,000	100,000	100,000	300,000
Design			30,000	300,000	300,000	300,000	930,000
Contingency				400,000	400,000	400,000	1,200,000
Other			15,545	100,000	100,000	100,000	315,545
	Total		1,045,545	5,000,000	5,000,000	5,000,000	16,045,545
Funding Sources		2019	2020	2021	2022	2023	Total
PAYGO				5,000,000			5,000,000
Revenue Bonds			1,045,545		5,000,000	5,000,000	11,045,54
	Total		1,045,545	5,000,000	5,000,000	5,000,000	16,045,54

Budget Impact/Other

This project will address various lift stations that have piping and pumps in poor condition throughout the City. Failing equipment will be replaced with more reliable and energy efficient equipment. This project reduces the probability of failure, emergencies, and will also cut down on operational costs by the use of more energy efficient equipment.

City of Corpus Christi, Texas

Project # E14054 Project Name McBride Lift Station & Force Main Improvements Type Improvement/Additions Department Wastewater Useful Life 25 years Contact Director of Water Utilities Category Wastewater Priority 2 Critical- Asset Condition\longe



Description

McBride lift station system, located at 1200 McBride Lane, is at the end of its effective life cycle. The McBride Lift Station and Force Main were constructed in 1960 with a capacity of approximately 4.46 million gallons per day (MGD). They serve the area north of Leopard Street to Up River Road and from Corn Products Road east to Omaha Drive. Existing lift station lacks sufficient capacity to meet land development in the service area. Project scope includes demolishing and replacing McBride lift station with approximately 700 feet of 18-inch force main bored under IH-37 and tie-into existing force main.

Justification

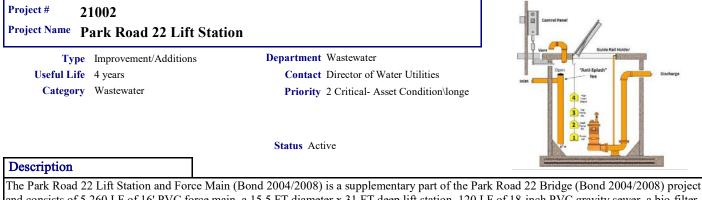
Consistency with the Comprehensive Plan: Policy Statements pg. 48: 1,3 & 6; pp. 55-58; Wastewater Master Plan

Expenditures	2019	2020	2021	2022	2023	Total
Inspection		312,200				312,200
Contingency		340,000				340,000
Other		44,800				44,800
Engineering Svc		35,000				35,000
1	Fotal	732,000				732,000
Funding Sources	2019	2020	2021	2022	2023	Total
Revenue Bonds		732,000				732,000
	Total	732,000				732,000

Budget Impact/Other

Estimated operational impact should be negligible. Force main improvements will be the focus of immediate repairs. Larger and more efficient pumps with increased wet well capacity and new controls will be included in program development subject to available funds. Anticipated increased usage due to area development will offset costs and alleviate pressure on other systems.

City of Corpus Christi, Texas



and consists of 5,260 LF of 16' PVC force main, a 15.5 FT diameter x 31 FT deep lift station, 120 LF of 18-inch PVC gravity sewer, a bio-filter odor control facility, 934 LF of 21' gravity sewer line by pipe bursting and a 125-kW emergency generator. The new lift station with an interim capacity of 3.75 MGD will convey the current wastewater flow plus the added flow from the Schlitterbahn developments. The lift station will include a biofilter odor control facility which collects/cleans the gases from the lift station and then vents it to the atmosphere. The lift station pumps will operate automatically based on the water level in the wet well. The lift station wet well will be ventilated using an active ventilation system through the use of a blower system. The 125 kW emergency generator has been included to deal with routine power outages on the island. An existing 15' VCP gravity wastewater line conveys wastewater from the Jackfish, Verdemar and Park Road Lift stations approximately 1000-ft south to a new 18-inch gravity sewer and then to the wet well of the new lift station. These wastewater lines will also convey the wastewater from the Zahn Road lift station when it comes online. The collected wastewater through the new lift station will be transported to Whitecap WWTP through the proposed 16-in PVC force main.

Justification

Consistency with the Comprehensive Plan: Policy Statements pg. 48: 1,3 & 6; pp. 55-58; Wastewater Master Plan

Expenditures		2019	2020	2021	2022	2023	Total
Construction/Rehab			3,410,000				3,410,000
Testing			68,000				68,000
Inspection			52,000				52,000
Design			272,000				272,000
Contingency			340,000				340,000
Engineering Svc			102,000				102,000
Admin Reimbursement			6,000				6,000
г	Fotal		4,250,000				4,250,000
Funding Sources		2019	2020	2021	2022	2023	Total
Revenue Bonds			4,250,000				4,250,000
,	Total		4,250,000				4,250,000

Budget Impact/Other

Estimated operational impact should be negligible. Anticipated increased usage due to area development will offset costs and alleviate pressure on other systems.

City of Corpus Christi, Texas

Project # 22010

Type Reconditioning-A	sset Longevit	Depa	rtment Wastewa	ter			-
Useful Life 25 years		0	Contact Director	of Water Utilities	6	A CARLES AND A CARL	
Category Wastewater		Р	Priority 2 Critica	l- Asset Conditio	n\longe	1 Conto	Ares to
escription		Sta	tus Active				
s program is to utilize the wast lentify and verfiry the capacity	constraints i	n City's coll	ection system a	s to increase the	e wastewater flo	w and reduce th	ne SSOs in th
vet wether. An remediation mea em identified by City staff in n					'A's approval. T	hıs program is t	to replace the
stification							
s project is to eliminate the cap	pacity constra	aints identifi	ed by the Citys'	wastewater hy	draulic model in	response to the	e requirement
s project is to eliminate the cap	pacity constra	aints identifi 2019	ed by the Citys' 2020	wastewater hydrogenergy wastewater	draulic model in 2022	response to the 2023	e requirement Total
s project is to eliminate the cap A and TCEQ.	pacity constra						
project is to eliminate the cap and TCEQ. <u>Expenditures</u>	pacity constra				2022	2023	Total
s project is to eliminate the cap A and TCEQ. Expenditures Design	pacity constra				2022 400,000	2023 1,200,000	Total 1,600,000
is project is to eliminate the cap A and TCEQ. <u>Expenditures</u> Design Contingency	Dacity constra				2022 400,000 50,000	2023 1,200,000 200,000	Total 1,600,000 250,000
is project is to eliminate the cap A and TCEQ. <u>Expenditures</u> Design Contingency					2022 400,000 50,000 50,000	2023 1,200,000 200,000 100,000	Total 1,600,000 250,000 150,000
is project is to eliminate the cap A and TCEQ. Expenditures Design Contingency Engineering Svc		2019	2020	2021	2022 400,000 50,000 50,000 500,000	2023 1,200,000 200,000 100,000 1,500,000	Total 1,600,000 250,000 150,000 2,000,000
is project is to eliminate the cap A and TCEQ. Expenditures Design Contingency Engineering Svc Funding Sources		2019	2020	2021	2022 400,000 50,000 50,000 500,000 2022	2023 1,200,000 200,000 100,000 1,500,000 2023	Total 1,600,000 250,000 150,000 2,000,000 Total
is project is to eliminate the cap A and TCEQ. Expenditures Design Contingency Engineering Svc Funding Sources	Total	2019	2020	2021	2022 400,000 50,000 50,000 500,000 2022 500,000	2023 1,200,000 200,000 100,000 1,500,000 2023 1,500,000	Total 1,600,000 250,000 150,000 2,000,000 Total 2,000,000

City of Corpus Christi, Texas

Project # 18157A Project Name Cityide Wastewater IDIQ **Department** Wastewater Type Reconditioning-Asset Longevit Useful Life 25 years Contact Director of Water Utilities Category Wastewater Priority 2 Critical- Asset Condition\longe Status Active Description The city-wide Indefinite Delivery / Indefinite Quantity program is a long-term initiative designed to reduce the number and volume of sanitary sewer overflows within the City. It is a key component of the life cycle program component to address collection system conveyance and manhole infrastructure requirements within the City. The program will identify, prioritize and implement specific capital improvement projects in a phased design and construction approach to extend the service life, improve flows, improve water quality, reduce overflows and cave-ins and reduce long-term maintenance costs. The scope of work includes, but is not limited to: rehabilitation and/or replacement of manholes,

reduce long-term maintenance costs. The scope of work includes, but is not limited to: rehabilitation and/or replacement of manholes, rehabilitation and/or replacement of gravity collection lines and/or force mains by pipe bursting, cured-in-place pipe, and/or open-cut method for lines up to 36-inches in diameter, gravity line point repairs, dewatering through well pointing, control of wastewater flows through bypass pumping, cleaning and televised inspection of conduits, etc.

Justification

Consistency with the Comprehensive Plan: Policy Statements pg. 48: 1,3 & 6; pp. 55-58; Wastewater Master Plan

Expenditures		2019	2020	2021	2022	2023	Total
Construction/Rehab				6,500,000	6,500,000	6,500,000	19,500,000
Inspection				100,000	100,000	100,000	300,000
Contingency				350,000	350,000	350,000	1,050,000
Other				50,000	50,000	50,000	150,000
	Total			7,000,000	7,000,000	7,000,000	21,000,000
Funding Sources		2019	2020	2021	2022	2023	Total
PAYGO				7,000,000			7,000,000
Revenue Bonds					7,000,000	7,000,000	14,000,000
	Total			7,000,000	7,000,000	7,000,000	21,000,000

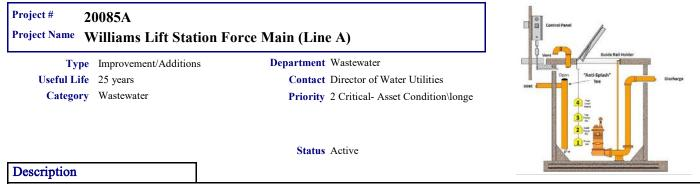
Budget Impact/Other

Normal flow to the City's wastewater treatment plants is about 30 million gallons of daily (MGD). When it rains, damaged pipe allow the infiltration of rainwater to flow into the treatment plants and be treated along normal wastewater flows, and consequently result in additional increase in operational costs. In addition, damaged lines are prone to overflows of the system and subject to cave-ins. The implementation of this program will reduce overflows, decrease operational costs and protect the environment.

City of Corpus Christi, Texas

Type Improvement/Addit	ions Dej	artment Wastew	ater			
Useful Life 25 years			of Water Utilities			
Category Wastewater		Priority 2 Critica	n\longe			
escription	7	Status Active				
s project is required to relocate w	vastewater lines withi	n the new Harbo	r Bridge easeme	nts		
stification						
	ve Plan: Policy Staten	nents pg. 48: 1,3	& 6; pp. 55-58;	Wastewater Ma	aster Plan	
stification nsistency with the Comprehensiv	ve Plan: Policy Staten	nents pg. 48: 1,3	& 6; pp. 55-58;	Wastewater Ma	aster Plan	
	/e Plan: Policy Staten	nents pg. 48: 1,3	& 6; pp. 55-58;	Wastewater Ma	aster Plan	
	/e Plan: Policy Staten	nents pg. 48: 1,3	& 6; pp. 55-58; ⁻	Wastewater Ma	aster Plan	
	ve Plan: Policy Staten 2019	uents pg. 48: 1,3	& 6; pp. 55-58; 2021	Wastewater Ma	aster Plan 2023	Total
nsistency with the Comprehensiv						Total 3,000,000
nsistency with the Comprehensiv Expenditures			2021			
nsistency with the Comprehensiv Expenditures	2019		2021 3,000,000			3,000,000
nsistency with the Comprehensiv Expenditures	2019		2021 3,000,000			3,000,000
nsistency with the Comprehensiv Expenditures Construction/Rehab	2019 Total	2020	2021 3,000,000 3,000,000	2022	2023	3,000,000 3,000,000
nsistency with the Comprehensiv Expenditures Construction/Rehab Funding Sources	2019 Total	2020	2021 3,000,000 3,000,000 2021	2022	2023	3,000,000 3,000,000 Total
nsistency with the Comprehensiv Expenditures Construction/Rehab Funding Sources	2019 Total 2019	2020	2021 3,000,000 3,000,000 2021 3,000,000	2022	2023	3,000,000 3,000,000 Total 3,000,000

City of Corpus Christi, Texas



Williams Lift Station is the largest lift station in the City and it serves the City's future growth in Southside. The lift station and its associated force main were constructed in 1983 with a wet well/dry well arrangement. The lift station and its 36-in DIP force main provide a critical role in conveying wet weather flows through collection system to Oso WRP. Recent inspections of force main and air release valves showed signs of significant corrosion due to hydrogen sulfide in some locations. Anticipated project scope for Consultant Engineer includes preliminary design for more detailed condition assessment of line and rehabilitation of line in locations needed, detailed design, development of construction documents, and construction phase services.

Justification

Consistency with the Comprehensive Plan: Policy Statements pg. 48: 1,3 & 6; pp. 55-58; Wastewater Master Plan

Expenditures		2019	2020	2021	2022	2023	Total
Construction/Rehab				300,000	4,500,000	3,650,000	8,450,000
Testing					50,000		50,000
Inspection					100,000	100,000	200,000
Design			350,000	300,000			650,000
Contingency			100,000	300,000	300,000	200,000	900,000
Engineering Svc			50,000	100,000	50,000	50,000	250,000
	Total		500,000	1,000,000	5,000,000	4,000,000	10,500,000
Funding Sources		2019	2020	2021	2022	2023	Total
PAYGO			500,000				500,000
Revenue Bonds				1,000,000	5,000,000	4,000,000	10,000,000
	Total		500,000	1,000,000	5,000,000	4,000,000	10,500,000

Budget Impact/Other

This project will increase wastewater service response to regional economical and population growth.

WASTEWATER FISCAL YEAR 2021 CIP PROGRAM LONG-RANGE

	WASTEWATER LONG-RANGE CIP	FY 23-24	FY 24-25	FY 25-26	FY 26-27	FY 27-28	FY 28-29	FY 29-30	Long-Range FY 24-30
SEQ	Project Name	Year 4	Year 5	Year 6	Year 7	Year 8	Year 9	Year 10	TOTALS
LR 1	Citywide Collection Capacity Remediation	5,000,000	16,000,000	16,000,000	16,000,000	16,000,000	16,000,000	16,000,000	101,000,000
Continu	ation of Short Range project 20198A								
LR 2	Greenwood Flow Diversion to New Broadway WWTP	1,500,000	3,000,000	3,500,000					8,000,000
Continu	ation of Short Range project 18038A								
LR 3	Laguna Madre Plant Rehab					1,000,000	2,000,000	2,000,000	5,000,000
Continu	ation of Short Range project 20086A								
LR 4	Whitecap Wastewater Treatment Plant (WWTP) Improvements					1,000,000	2,000,000	2,000,000	5,000,000
Continu	ation of Short Range project 20087A								
LR 5	Allison Basin New Lift Station and Force Main	1,500,000	3,500,000	6,500,000	5,000,000				16,500,000
Continu	ation of Short Range project 20184A								
LR 6	Allison WWTP Lift Station Upgrade and Process Improvements					1,000,000	2,000,000	2,000,000	5,000,000
Continu	ation of Short Range project E10043								
LR 7	Citywide Wastewater IDIQ	5,000,000	5,000,000	5,000,000	4,000,000	4,000,000	4,000,000	4,000,000	31,000,000
Continu	ation of Short Range project 18157A								
LR 8	Old Broadway WWTP Decommissioning	2,500,000	2,500,000						5,000,000
Continu	ation of Short Range project E12159								
LR 9	Wastewater Treatment Plants & Lift Station SCADA Improvements	1,500,000	2,000,000	2,000,000					5,500,000
Continu	ation of Short Range project 18082A								
LR 10	Citywide Lift Station Repair	3,000,000	2,000,000	1,500,000	1,500,000	1,500,000	1,500,000	1,500,000	12,500,000
This pro	ject provides for implementation of a strategic lifecy	cle program for fu	ture lift station pr	ojects with fundin	g requirements ar	nd cost benefit and	alysis for the City'	s 103 Lift Stations	5.
LR 11	Oso WRP Process Upgrade and BPC Facility Decommission	22,000,000	15 000 000						37,000,000
Constru	Decommission ction of new headworks and lift station at Oso Water al Nutrient Removal (BNR). This will allow the City t					olves secondary tr	eatment improver	ments and a proce	
	Allison WWTP Process Upgrade				,				-
	ject includes preliminary design, development of cor	nstruction documer	nts and construction	on phase services	for improvements	1,000,000 s to Allison WWTP	2,000,000	2,000,000	5,000,000
LR 13	Whitecap Wastewater Treatment Plant (WWTP) Improvements					1,000,000	2,000,000	2,000,000	5,000,000
This pro	ject includes preliminary design, development of cor	nstruction documer	nts and construction	on phase services	for improvements		2,000,000	2,000,000	
LR 14	Laguna Madre Plant Rehab						2 005	0.000	5,000,000
	ject includes preliminary design, development of cor	nstruction documer	nts and construction	on phase services	for improvements	1,000,000 s to Laguna Madre	2,000,000 Plant Rehab	2,000,000	5,000,000
LR 15	Greenwood WWTP Process Upgrade (DAF and Odor	9,000,000	7,500,000	1,000,000	6,000,000	12,000,000	12,000,000	5,000,000	52,500,000
	Control) ject is to provide process upgrades, replacement and								
LR 16	Williams Lift Station Force Main (Line A)	3,000,000							3,000,000
Williams	Lift Station is the largest lift station in the City and angement.		's future growth in	n Southside. The	lift station and its	associated force	main were constru	icted in 1983 with	
I									

	WASTEWATER LONG-RANGE CIP	FY 23-24	FY 24-25	FY 25-26	FY 26-27	FY 27-28	FY 28-29	FY 29-30	Long-Range FY 24-30
SEQ	Project Name	Year 4	Year 5	Year 6	Year 7	Year 8	Year 9	Year 10	TOTALS
	Greenwood WWTP Expansion ject is to expand the existing Greenwood WWTP incr	ease capacity to s	ervice the expand	ing south side of t	own.			10,000,000	10,000,000
	Wastewater support for Street projects services for Street projects as reconstruction of city	15,495,655 wide streets conti	13,283,032 inues.	9,538,833	8,811,686	3,000,000	3,000,000	3,000,000	56,129,207
,	NASTEWATER LONG-RANGE CIP TOTAL:	69,495,655	69,783,032	45,038,833	41,311,686	42,500,000	48,500,000	51,500,000	368,129,207

City of Corpus Christi, Texas

ADDITIONAL INFORMATION



Obligation to the Future



To assist the reader of the Annual Budget document in understanding various terms, a budget glossary has been included.

Accrual Accounting—Accrual accounting is the basis of accounting in which revenues and expenditures are recorded at the time they are incurred as opposed to when cash is actually received or spent. For example, in accrual accounting, revenue earned between July 1 and September 30, but not received until October 10, will be recorded as revenue on September 30 rather than on October 10.

Adopted Budget—An adopted budget, as used in the fund summaries and department and program summaries within the budget document, represents the fiscal year budget as originally adopted by the City Council.

Ad Valorem Taxes—Ad valorem taxes, commonly referred to as property taxes, are taxes levied on all real, and certain personal property according to the property's assessed valuation and the tax rate, in compliance with the State Property Tax Code.

Amended Budget—Amended budget, as used throughout the budget document, represents the original budget plus any amendments passed after the adoption of the current budget.

Appropriation—An appropriation is an authorization made by City Council which permits City officials to incur obligations for a specific purpose.

Appropriation Ordinance—An appropriation ordinance is the official enactment by City Council to establish legal authority for City officials to obligate and expend resources.

Assessed Valuation—Assessed valuation is a value upon real or other property for use as a basis for levying property taxes. An assessed valuation represents the appraised valuation less any exemptions.

Attrition—Attrition is savings that occur when fully funded personnel vacant positions are not filled immediately.

Authorized Positions—Authorized positions are personnel slots which are authorized in the adopted budget to be filled during the year. **Balanced Budget**—Budget where the current expenditure equals current revenue.

Balance Sheet—A balance sheet is a financial statement that discloses assets, liabilities, reserves and balances of a specific governmental fund as of a specific date.

Bonds—Bonds are debt instruments that require payment of a specified principal amount on a certain date (a maturity date), together with interest at a stated rate, or according to a formula for determining the interest rate.

Budget—A budget is a plan of financial operation embodying an estimate of proposed expenditures for a given period (typically a fiscal year) and the proposed means of financing them (revenue estimates). The term usually indicates a financial plan for a single fiscal year. The term "budget" is used in two senses in practice. Sometimes it designates the financial plan presented to Council for adoption and sometimes it designates the plan finally approved by that body. It is usually necessary to specify whether the budget under consideration is preliminary and tentative or whether it has been approved by the appropriating body.

Budgetary Control—Budgetary control is the control or management of a government in accordance with an approved budget to keep expenditures within the limitations of available appropriations and available revenues.

Capital Budget—A capital budget is a plan of proposed capital outlays and the means of financing them. The annual capital budget is the primary means by which most of the capital acquisition, spending, and construction activities for facilities and major improvements of a government are controlled. The use of annual capital budgets is usually required by law; however, annual capital budgets are essential to sound financial management and should be adopted by every government.

Capital Improvement Plan (CIP) —A Capital Improvement Plan is a comprehensive program that projects the capital needs of a community. Generally, it is a cyclical process that projects the needs for a set number of years. Capital

Improvement Plans are essential to sound Infra structure and financial planning. Annual capital budget appropriations are derived from the longterm capital improvement plan.

Capital Outlay—Capital outlay is an item costing more than \$5,000 and having a useful life of more than one year. For financial purposes the item is depreciated over its useful life, for budget purposes the expenditure occurs when funds are expended.

Cash Accounting—Cash accounting is a basis of accounting in which transactions are recorded when expensed.

Certificates of Obligation (CO) - debt instruments secured by the taxing power of a city.

They do not require voter authorization.

Current—The term "current" designates the operation of the present fiscal period as opposed to past or future periods. It usually means items likely to be used up or converted into cash within one year.

Debt Service—Debt service is the amount of money necessary to pay interest and principal on outstanding debt.

Debt Service Reserve—The Debt Service Reserve is a fund which may be used to pay debt services on revenue bonds if the sources of the pledged revenues do not generate sufficient funds to satisfy the debt service requirements. The reserve fund is either funded in whole or in part from the proceeds of the bonds or is allowed to gradually accumulate over a period of years through required payments from the pledged revenues. If the reserve fund is used in whole or in part to pay the debt service, the issuer is usually required to replenish the reserve fund from the first available funds or revenues. A typical reserve requirement might be the maximum annual debt service requirement for any year remaining until the bonds reach maturity.

Deficit—A deficit is the excess of expenditures over revenues during an accounting period.

Department—A Department is a major administrative division of the City which indicates

overall management responsibility for an operation or a group of related operations within a functional area.

Depreciation—Decline in the market value of an asset.

Effective Tax Rate—The rate which produces the same effect in terms of the total amount of taxes as compared to the prior year.

Encumbrance—An encumbrance includes obligations such as purchase orders, contracts, or other commitments that are chargeable to an appropriation and for which a part of the appropriation is reserved. They cease to be encumbrances when paid or when the actual liability is set up.

Enterprise Fund—A governmental accounting fund in which the services provided are financed and operated similarly to those of a private business. The rate schedules for these services are established to insure that revenues are adequate and meet all necessary expenditures. Enterprise funds are established for services such as water, wastewater, gas, airport, and golf courses.

Estimated Revenue—An estimated revenue is the amount of projected revenue to be collected during the fiscal year.

Expenditure—Expenditures are decreases in net financial resources. They include current operating expenses that require the current or future use of net current assets, debt service, and capital outlays.

Expenditure Classification—An expenditure classification classifies the types of items purchased or services obtained; for example, salaries and retirement, materials and supplies, contractual services, other charges, capital outlay, reimbursements and insurance.

Expenses—Expenses are decreases in net total assets. They represent the total cost of operations during a period, regardless of the timing of related expenditures.

Fees—Fees are charges for service.

Fiscal Year—The fiscal year is a time period designated by the City which signifies the beginning and ending period for recording

financial transactions. The City of Corpus Christi has specified October 1 to September 30 as its fiscal year.

Fixed Assets—Fixed Assets of long-term character are intended to continue to be held or used, such as land, buildings, machinery, furniture, and other equipment.

Fixed Cost—A fixed cost, such as rent, does not change with increases or decreases in the amount of services provided.

Full Faith and Credit—Full faith and credit is a pledge of the City's taxing power to repay debt obligations (typically used in reference to General Obligation Bonds or tax supported debt).

Full-Time Equivalent (FTE) - Full-time equivalent is a measure of authorized personnel calculated by equating 2,080 hours of work per year with the full- time equivalent of one position.

Functional Classification—A functional classification is the expenditure classification according to the principal purposes for which expenditures are made. Examples are public safety, public health, etc.

Fund—A fund is an accounting entity that has a set of self-balancing accounts and records all financial transactions for specific activities or government functions. Eight commonly used funds in public accounting are general fund, capital projects funds, special revenue funds, debt service funds, enterprise funds, trust funds, internal service funds, and special assessment funds.

Fund Balance—The excess of assets over liabilities. Portions of the fund balance may be reserved for various purposes, such as contingencies or encumbrances.

Fund Summary—A fund summary is a financial forecasting statement that combines beginning and ending balances, including estimated revenues and expenditures for any period of time. Funding Source—A funding source specifically identifies dollars allocated to meet budgeted requirements and/or expenses.

General Fund—The General Fund is used to account for all financial resources except those required to be accounted for in another fund.

General Accepted Accounting Principles— GAAP are the uniform minimum standards of, and guide lines to financial statements of an entity. GAAP encompasses the conventions, rules, and procedures necessary to define the accepted accounting practices at a particular time. They include both broad guidelines of general application and detailed practices and procedures. GAAP provide a standard by which to measure financial presentations.

General Obligation Bonds (G.O. Bonds)— General Obligation Bonds are bonds that are secured by full Faith and credit of the issuer. G.O. Bonds issued by local units of government are secured by a pledge of the issuer's ad valorem taxing power. They are usually issued to pay for general capital improvements such as parks and roads.

Governmental Funds—All funds except for the profit and loss funds (e.g., enterprise fund, internal service fund, and trust fund). Examples of government funds are the general fund, special assessment fund and capital projects fund. Governmental funds use the Modified Accrual accounting method.

Grant—A grant is a contribution of assets (usually cash) by one governmental unit or other organization to another. Typically, these contributions are made to local governments from the state and federal governments. Grants are usually made for specific purposes.

Hotel Occupancy Tax (HOT) proceeds – city hotel occupancy tax proceeds used for capital improvement project at the convention center and Selena auditorium. The City collects 7% tax on hotel room night revenue for hotel occupancy taxes and a 2% tax on hotel room night revenue for convention expansion.

Indirect Cost—Indirect cost is an expense necessary for the functioning of the organization as a whole that cannot be directly assigned to one service.

Infrastructure—Infrastructures are structures and equipment such as highways, bridges, buildings and public utilities such as water and wastewater systems.

Intergovernmental Revenue-A

Intergovernmental revenue is revenue received from other governments in the form of grants, shared revenues or payments in lieu of taxes.

Internal Service Funds—Internal Service Funds finance and account for services, materials and supplies furnished to various departments of the City and, in a limited basis, to other local governmental agencies. These services are provided on a cost reimbursement basis.

Modified Accrual Basis—Revenues are recognized when they become both "measurable" and "available to finance expenditures of the current period." Expenditures are recognized when the related fund liability is incurred.

Nonrecurring Revenue—A nonrecurring revenue is a one-time windfall that is budgeted for only one fiscal year.

Operating Budget—The operating budget is a plan of financial operation embodying an estimate of proposed expenditures for a given period (typically a fiscal year) and the proposed means of financing them (revenue estimates). The term usually indicates a financial plan for a single fiscal year.

Ordinance—An ordinance is a formal legislative enactment by the governing body of a municipality. If it is not in conflict with a higher form of law, such as a state statute or constitutional provision, it has the full force and effect of law within the boundaries of the municipality to which it applies.

Performance Measures—Performance measures are specific measures of work performed within an activity or program (such as, total number of dispatched calls) Performance measures are also specific quantitative measures of results obtained through a program or activity.

Passenger Facility Charge (PFC) - a \$4.50 per enplaned passenger fee that is authorized by the Federal Aviation Administration and assessed by the City of Corpus Christi. The PFC provides funding for major capital improvements such as the current Airport Terminal Reconstruction Project.

Pay as you go (PayGo) – Utility operating funds reserves in excess of the mandatory 25% contingency that are used to cash fund capital projects.

Pro Forma—A pro forma is a sample form, document statement, certificate, or presentation. The contents may be wholly or partially hypothetical, present actual facts, estimates, or proposals.

Property Tax—Property taxes are levied on all real and personal property according to the property's valuation and the tax rate, in compliance with State Property Tax Code.

Real Property—Real property as classified by the

State Property Tax Board includes residential single and multi-family, vacant lots, acreage, farm and ranch improvements, commercial and industrial, and oil, gas and other mineral reserves.

Reserve—A reserve is an account which records a portion of the fund balance which must be segregated for some future use and which is, therefore, not available for further appropriation or expenditure.

Residential Streets (Property Tax Levy) - At a Special City Election in November 2016 Corpus Christi voters voted to create a dedicated fund to be used solely for residential street reconstruction and the city council was authorized each year to levy, assess and collect a property tax not to exceed six cents (\$0.06) per one hundred dollars (\$100.00) of assessed value. Said taxes shall be used solely for the purpose of residential street reconstruction, including associated architectural, engineering and utility costs, and shall be implemented gradually at a rate not to exceed two cents (\$0.02) per one hundred dollars (\$100.00) of assessed value per year.

Revenue Bonds—Revenue bonds are bonds payable from a specific source of revenue which do not pledge the full faith and credit of the issuer. Revenue bonds are payable from identified sources of revenue and do not affect

the ad valorem tax rate. Pledged revenues may be derived from operation of the financial project, grants and excise or other specified non-ad valorem tax.

Revenues—Revenues are (1) Increases in governmental fund type net current assets from other than expenditure refunds and residual equity or (2) Increases in proprietary fund type net total assets from other than expense refunds, capital contributions, and residual equity transfers.

Taxes—Taxes are compulsory charges levied by a government for the purpose of financing services performed for the common benefit. This term does not include specific charges made against particular persons or property for current or permanent benefits such as special assessments. The term does not include charges for services rendered only to those paying such charges such as sewer services.

Tax Rate—Tax rate is the amount of tax levied for each \$100 of assessed valuation.

Tax Increment Financing District - financing method whereby tax revenue over a base amount, often referred to as an increment, is pledged by participating taxing entities to service debt issued in association with a specific project. The Padre Island Tax Increment Financing District will provide funding for the North Padre Island improvement and development projects.

Texas Department of Transportation

(TxDOT) – proceeds received from a State of Texas Transportation Department program that provides funding for specific street, lighting and traffic management projects.

Texas Water Development Board - proceeds received from a State of Texas water development program that provides funding for specific water supply projects.

Transfers—Transfers are the authorized exchanges of cash or other resources between funds.

Trust Funds - funds which are established to account for all assets received by the City that are in the nature of a dedicated trust and not accounted for in other funds.

Type A/B Sales Tax Board Proceeds – city sales tax proceeds dedicated to Economic Development & Streets, Arena, or Seawall. Each area collects 1/8th of a cent.

Unencumbered Balance—An unencumbered balance is the amount of an appropriation that is neither expended nor encumbered. It is essentially the amount of money still available for future purposes.

User Fees—User fees is the payment of a fee for direct receipt of a public service by the party benefiting from the service.

DESCRIPTION / EXPLANATION OF CAPITAL FUNDING SOURCES

<u>CERTIFICATES OF OBLIGATION</u> - debt instruments secured by the taxing power of a city. They do not require voter authorization.

<u>**GENERAL OBLIGATION BONDS**</u> – bonds requiring voter approval and are used to finance a variety of general improvement capital projects including streets, buildings and parks. These bonds are backed by the full faith and credit of the City.

<u>**GRANTS</u>** - non-repayable funds given by a State or Federal government department or other organizations to the City to fund or assist in funding capital asset addition, refurbishment or development.</u>

HOTEL OCCUPANCY TAX (HOT) PROCEEDS – city hotel occupancy tax proceeds used for capital improvement project at the convention center and Selena auditorium. The City collects 7% tax on hotel room night revenue for hotel occupancy taxes and a 2% tax on hotel room night revenue for convention expansion.

PASSENGER FACILITY CHARGE (PFC) - a \$4.50 per enplaned passenger fee that is authorized by the Federal Aviation Administration and assessed by the City of Corpus Christi. The PFC provides funding for major capital improvements such as the current Airport Terminal Reconstruction Project.

PAY AS YOU GO (PayGo) – Utility operating funds reserves in excess of the mandatory 25% contingency that are used to cash fund capital projects.

RESIDENTIAL STREETS (PROPERTY TAX) - At a Special City Election in November 2016 Corpus Christi voters voted to create a dedicated fund to be used solely for residential street reconstruction and the city council was authorized each year to levy, assess and collect a property tax not to exceed six cents (\$0.06) per one hundred dollars (\$100.00) of assessed value. Said taxes shall be used solely for the purpose of residential street reconstruction, including associated architectural, engineering and utility costs, and shall be implemented gradually at a rate not to exceed two cents (\$0.02) per one hundred dollars (\$100.00) of assessed value per year.

<u>RESERVES</u> – generally unused capital funds from a prior period and/or excess operating funds appropriated for capital projects.

<u>REVENUE BONDS</u> - bonds payable from a specific source of revenue such as utilities which does not pledge the City's full faith and credit. Most of the City's outstanding revenue bonds have been issued to fund utility projects.

TAX INCREMENT FINANCING DISTRICT - financing method whereby tax revenue over a base amount, often referred to as an increment, is pledged by participating taxing entities to service debt issued in association with a specific project. The Padre Island Tax Increment Financing District will provide funding for the North Padre Island improvement and development projects.

TEXAS DEPARTMENT OF TRANSPORTATION – proceeds received from a State of Texas Transportation Department program that provides funding for specific street, lighting and traffic management projects.

TEXAS WATER DEVELOPMENT BOARD - proceeds received from a State of Texas water development program that provides funding for specific water supply projects.

TRUST FUNDS - funds which are established to account for all assets received by the City that are in the nature of a dedicated trust and not accounted for in other funds.

TYPE A/B SALES TAX BOARD PROCEEDS – city sales tax proceeds dedicated to Economic Development & Streets, Arena, or Seawall. Each area collects 1/8th of a cent.

ACRONYMS

ACM	Assistant City Manager
ADA	Americans with Disabilities Act of 1990
A/E	Architectural Engineering
AMR	Automated Meter Reading
AMSA	Association of Metropolitan Sewerage Agency
BFI	Browning Ferris Industries
CAD	Computer Aided Dispatch
CAFR	Comprehensive Annual Financial Report
CATV	Cable Television
CC	Corpus Christi
CCISD	Corpus Christi Independent School District
CDBG	Community Development Block Grant
CGS	Cost of Goods Sold
CIP	Capital Improvement Plan
СМ	City Manager
CMMS	Computerized Maintenance Management System
СО	Certificates of Obligation
COTIF	Certificates of Obligation Tax Increment Finance
CPM	Center for Performance Measures
CVB	Convention and Visitors Bureau
DARE	Drug Abuse Resistance Education
DEFY	Drug Education for Youth
EEOC	Equal Employment Opportunity Commission
EOC	Emergency Operations Center
EMS	Emergency Medical Service
EPA	Environmental Protection Agency
ESG	Emergency Shelter Grant
FAA	Federal Aviation Administration
FEMA	Federal Emergency Management Association
FTE	Full Time Equivalent
GASB	Government Accounting Standards Board
	Government Finance Officer's Association
GFOA	
GIS	Geographic Information Systems
GLO	General Land Office
GO	General Obligation
HOT	Hotel Occupancy Tax Fund
HUD	Housing and Urban Development
ICL	Inside City Limits
LED	Light Emitting Diode
LEPC	Local Emergency Planning Committee
LNRA	Lavaca Navidad River Authority
MCF	Thousand Cubic Feet
MC	Municipal Court
MGF	Million Gallons Daily Average Flow
MIS	Municipal Information Systems
MSW SS	Municipal Solid Waste System Service
NCAD	Nueces County Appraisal District
NIP	Neighborhood Initiatives Program
NRA	Nueces River Authority

	OCL	Outside City Limits
	OMB	Office of Management and Budget
	PE/WS	Polyethylene/Wrapped Steel
	PFC	Passenger Facility Charges
	PIO	Public Information Office
	RFP	Request for Proposal
	RIVZ	Reinvestment Zone
	ROW	Right of Way
	RTA	Regional Transit Authority
	SWS	Solid Waste Services
	TBD	To Be Determined
	TCEQ	Texas Commission on Environmental Quality
	TESS	Thermal Energy Storage System
	TIF	Tax Increment Finance
	TNRCC	Texas Natural Resource Conservation Commission
em	TSA	Transportation Security Administration
	TXDOT	Texas Department of Transportation
ce	UBO	Utility Business Office
	WIFI	Wireless Fidelity
	WWTP	Wastewater Treatment Plant
	YTD	Year-to-Date